

FY 2021/22 Fourth Quarter Report

Finance Department

Financial Performance and Budget Committee January 13, 2023

RiversideCA.gov

1

GENERAL FUND OVERVIEW

Budget Strategy

Focused on immediate fiscal challenges:

- Unpredictable impacts of COVID-19 pandemic
- Rising retirement costs
- Projected structural deficit
- Upcoming MOU negotiations
- Challenge to the Electric

 GET.

Balancing measures included:

- \$10.0M balancing measure allocated to departments
- Flat non-personnel costs with exceptions

Revenue Highlights

Budget Strategy:

- Based on prior fiscal yearto-date revenue trends
- Gradual recovery from the pandemic

Mid-Cycle Adjustments:

 \$13.7M increase in projections based on FY 2021/22 audited results, updated trends.

Fiscal Year End Results:

 \$10.8M above revised projections, primarily in sales tax.

Expenditure Highlights

Budget Strategy:

- \$10M balancing measure allocated to departments
- Flat non-personnel costs with exceptions

Mid-Cycle Adjustments:

 Rescind \$10M balancing measure upon certification of Measure C; not recorded due to late ruling

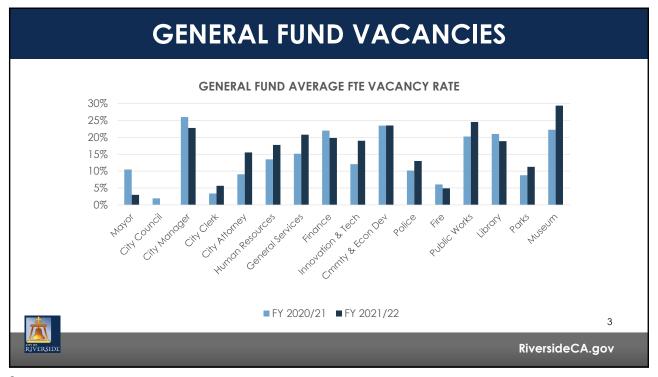
Fiscal Year End Results:

\$15.4M savings, largely due to vacancies

2

RiversideCA.gov

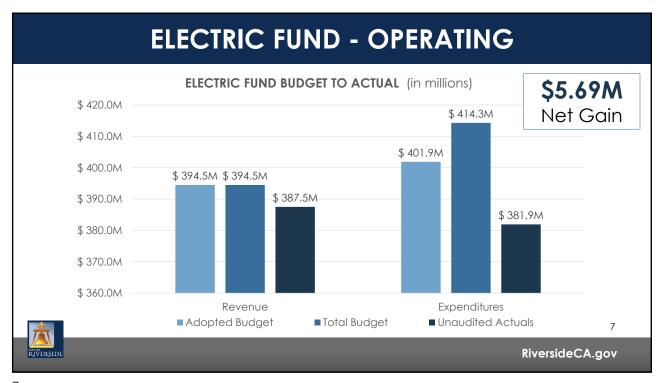


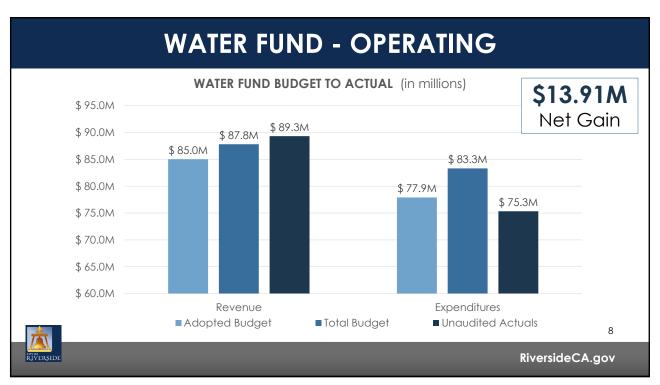


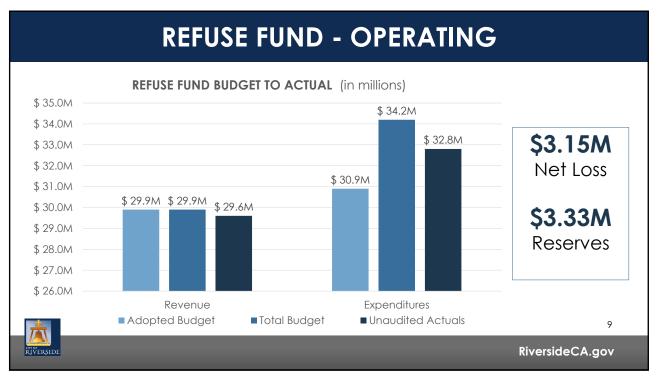
(in millions)			(in millions)		
Beginning Fund Balance	\$	64.69	Fund Balance Reserves		
EV 2021/22 A aliviba			15% Emergency Reserve	\$	(45.85)
FY 2021/22 Activity	ф	210 (0	5% Contingency Reserve		(15.28)
Revenues	Þ	312.60	Total Policy Reserves	\$	(61.13)
Expenditures		(271.32)			
Encumbrances		(6.50)	Projected Surplus Reserves	S	34.70
Restricted Carryovers*		(0.89)		Ψ	<u> </u>
Discretionary Carryovers*		(2.44)			
Subtotal	\$	31.45			
Change in Other Reserves		(0.31)			
Net Change in Fund Balance	S	31.14			

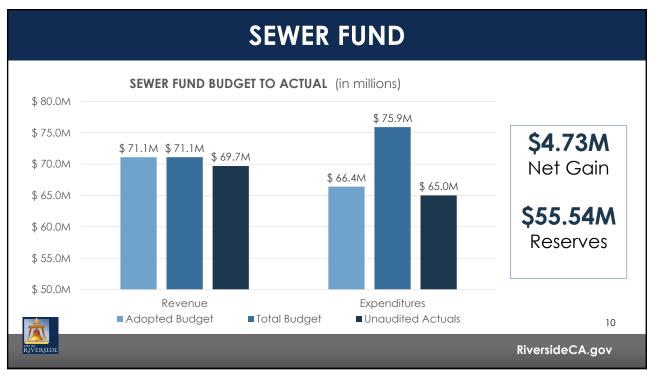
GE	NERAL FUND — SURPL		'ES
	(in millions) Projected Surplus Reserves	\$34.70	
	Proposed Use of Surplus Reserves	,	
	MOU Impacts	\$(15.00)	
	Capital Replacement Fund	(10.00)	
	Section 115 Trust	(9.70)	
	Total	\$(34.70)	
	Remaining Surplus Reserves	\$0.00	
ÜVerside			5 Riverside CA.gov

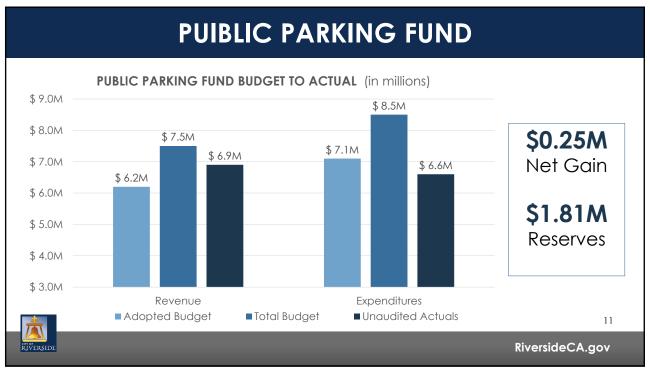
MEASURE Z	FY 2	2021/	′22 RI	ESULT	'S	
(in millions)	2017	2018	2019	2020	2021	2022
Revenue	\$12.61	\$ 56.24	\$ 62.82	\$ 63.14	\$ 72.65	\$ 83.91
Expenditures	(9.98)	(36.14)	(40.99)	(49.56)	(50.85)	(67.86)
Encumbrances & Carryovers						(49.05)
Net Change in Fund Balance	\$ 2.63	\$ 20.10	\$ 21.83	\$ 13.58	\$ 21.80	\$(33.00)
Beginning Unallocated Fund Reserves	\$ -	\$ 2.63	\$ 22.73	\$ 39.56	\$ 53.14	\$ 74.94
Net Change in Fund Balance	2.63	20.10	21.83	13.58	21.80	(33.00)
Fund Balance Reserve Policy	-	-	(5.00)	-	-	-
Ending Unallocated Fund Reserves	\$ 2.63	\$ 22.73	\$ 39.56	\$ 53.14	\$ 74.94	\$ 41.94
The FY 2022-2024 Adopted Bu a draw on unallocated reserv	-	•		-		6
riverside					RiversideC	CA.gov











CARRYOVERS				
_ Fund	Restricted	Discretionary	Total	
General Fund	\$890,184	\$2,442,594	\$3,332,778	
Measure Z Fund	-	16,472,798	16,472,798	
Electric Fund	-	9,154,491	9,154,491	
Water Fund	-	965,891	965,891	
Refuse Fund	-	113,812	113,812	
Sewer Fund	9,991	6,722	16,713	
Other Funds	4,002,036	8,567,337	12,569,373	
Total Carryovers	\$4,902,211	\$37,723,645	\$42,625,856	
erside			Riverside	





HIGH PERFORMING GOVERNMENT

CROSS-CUTTING THREADS











13

RiversideCA.gov

13

RECOMMENDATIONS

That the Financial Performance and Budget Committee receive and provide input on the Fiscal Year 2021/22 Fourth Quarter Financial Report.

ŘÍVERSID

14

RiversideCA.gov