

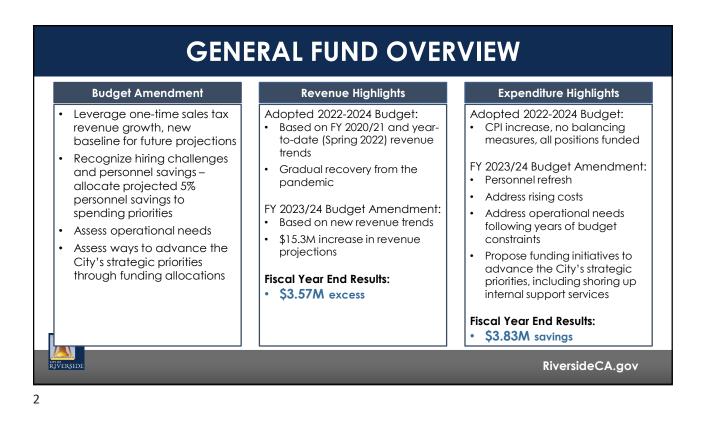
FY 2023/24 Fourth Quarter Report

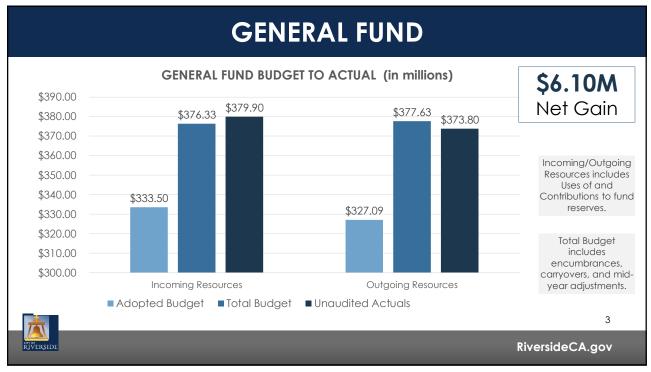
Finance Department

Budget Engagement Commission

December 12, 2024

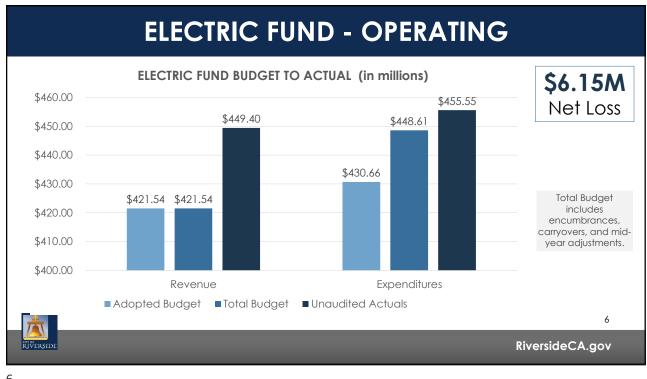
RiversideCA.gov

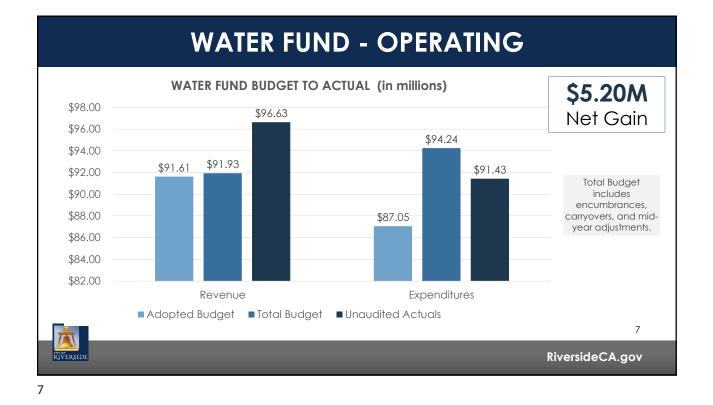


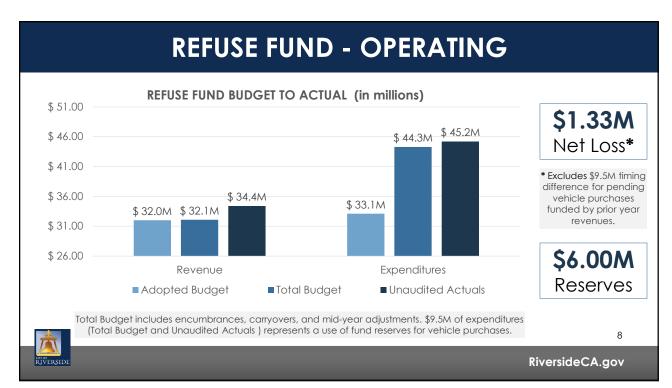


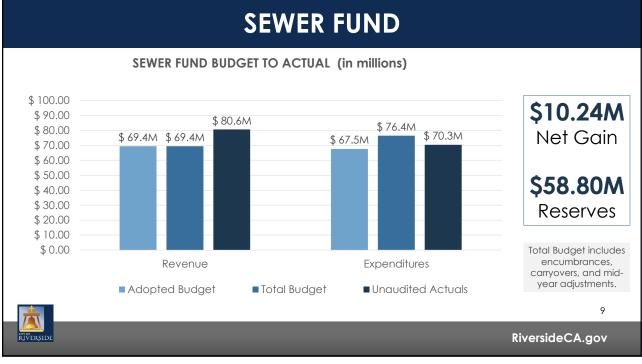
(in millions)			(in millions)		
Beginning Fund Balance (Audited)	\$	65.50	Policy Reserves		
FY 2023/24 Activity			15% Emergency Reserve	\$	(54.18
Revenues	\$	350.09	5% Contingency Reserve	•	(18.06
Use of Infrastructure Reserve	Ψ	16.11	Total Policy Reserves	\$	(72.24
Use of Insurance Proceed Reserve		0.90	Projected Available Reserves*	\$	(1.54
Use of Encumbrance/Carryover Reserves		12.80	* Reflects a timing difference and required accountin		
Expenditures		(345.63)	reserve the balance of interfund loan receivable as a no	nspe	ndable a:
Escrow of Water GFT		(8.11)			
Contribution to Infrastructure Reserve		(3.00)	(in millions)		
Contribution to Technology Reserve		(2.00)	Other Reserve Balances		
Encumbrances & Project/Grant Carryovers		(10.40)	Reserved for Section 115 Trust Contributions	\$	35.0
Restricted Carryovers (pending approval)		(0.82)	Infrastructure Reserve		12.1
Discretionary Carryovers (pending approval)		(3.84)	Technology Reserve		5.0
Subtotal	\$	6.10	Water GFT Escrow		8.1
Change in Other Reserves		(0.90)	Section 115 Trust		58.2
Net Change in Fund Balance	S	5.20	Total Other Reserves		5 118.5

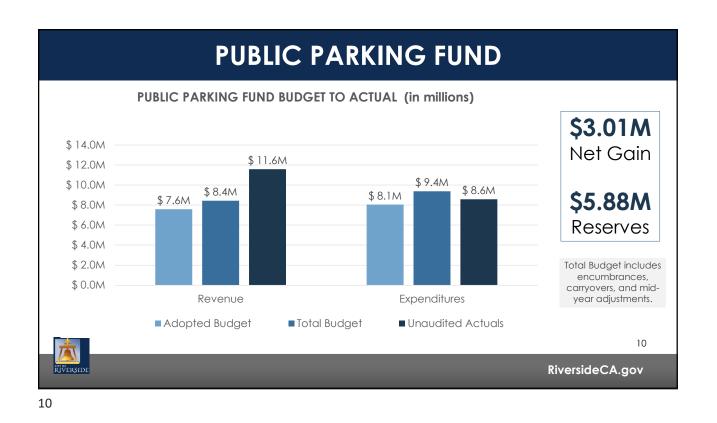
(in millions)		2018	2019	2020	2021	2022	2023	2024
Revenue	\$	56.24	\$ 62.82	\$ 63.14	\$ 72.65	\$ 83.91	\$ 85.84	\$ 84.20
Expenditures		(36.14)	(40.99)	(49.57)	(50.85)	(67.45)	(69.61)	(86.10
Encumbrances & Carryovers		-	-	-	-	-	-	(47.20
Net Change in Fund Balance	\$	20.10	\$ 21.83	\$ 13.57	\$ 21.80	\$16.46	\$ (32.42)	\$ (49.10
Beginning Unallocated Fund Reserves	\$	2.63	\$ 22.73	\$ 39.56	\$ 53.14	\$ 74.94	\$ 91.40	\$ 107.63
Net Change in Fund Balance		20.10	21.83	13.57	21.80	16.46	16.24	(49.10
Fund Balance Reserve Policy		-	(5.00)	-	-	-	-	-
Ending Available Fund Balance	\$	22.73	\$ 39.56	\$ 53.13	\$ 74.94	\$ 91.40	\$ 107.63	\$ 58.52
Permanent Policy Reserve Set-Aside: \$	-							











Fund	Restricted	Discretionary	Total
General Fund	\$ 818,322	\$ 3,837,062	\$ 4,655,384
Measure Z Fund	-	6,385,293	6,385,293
Electric Fund	-	11,128,497	11,128,497
Water Fund	-	880,510	880,510
Refuse Fund	83,000	-	83,000
Other Funds	9,312,138	11,299,041	20,611,179
Total Carryovers	\$ 10,213,460	\$ 33,530,403	\$ 43,743,863



BECOMMENDATIONS That the Budget Engagement Commission: 1. Receive and provide input on the Fiscal Year 2023/24 Fourth Quarter Financial Report; 2. Recommend that the City Council, with at least five affirmative votes, a carryover of unexpended funds of approximately \$4.66 million in the General Fund and \$39.09 million in other City funds into Fiscal Year 2024/25. 12 The Riverside CA.gov