

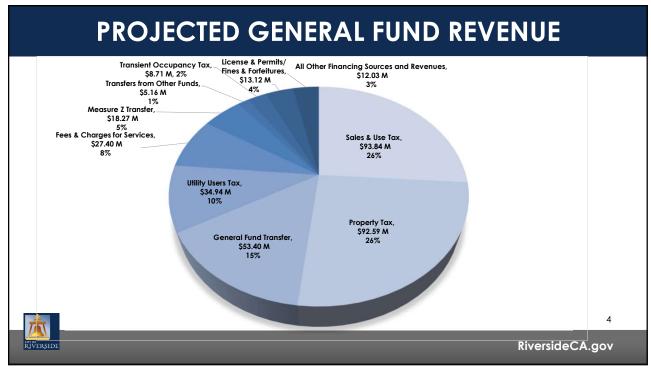
City Council January 28, 2025

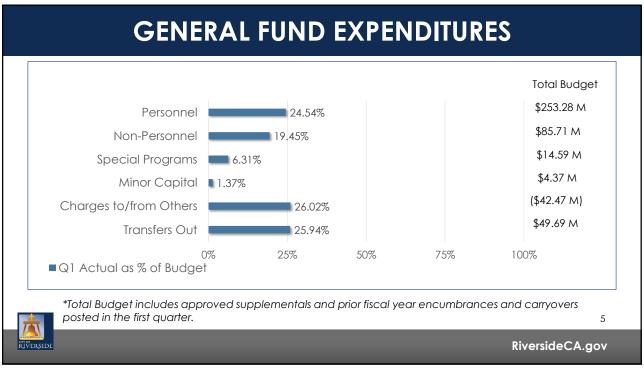
RiversideCA.gov

1

Beginning Fund Balance (Audited)	\$	65.50	Policy Reserves				
FY 2023/24 Activity			Emergency Reserve (15%)	\$	(54.18)		
Revenues	\$	350.09	Contingency Reserve (5%)		(18.06)		
	Þ		Total Policy Reserves	y Reserves \$ (7			
Use of Infrastructure Reserve		16.11	Projected Available Reserves*		(1.54)		
Use of Insurance Proceed Reserve		0.90		÷			
Use of Encumbrance/Carryover Reserves		12.80	 Reflects a timing difference and required accounting treatment to reserve the balance of interfund loan receivable as a nonspendable a 				
Expenditures		(345.63)					
Escrow of Water GFT		(8.11)					
Contribution to Infrastructure Reserve		(3.00)	(in millions)				
Contribution to Technology Reserve		(2.00)	Other Reserve Balances				
Encumbrances & Project/Grant Carryovers		(10.40)	Reserved for Section 115 Trust Contributions	\$	35.00		
Restricted Carryovers (pending approval)		(0.82)	Infrastructure Reserve		12.19		
Discretionary Carryovers (pending approval)		(3.84)	Technology Reserve	5.00			
Subtotal	\$	6.10	Water GFT Escrow		8.1		
Change in Other Reserves		(0.90)	Section 115 Trust		58.29		
Net Change in Fund Balance	S	5.20	Total Other Reserves	Ś	118.59		

57,000,4705		Adopted		al Adjusted Budget		Quarter 1
FY 2024/25 Revenue & Transfers In	\$	Budget 361.23	As o	<u>f 9/30/2024</u> 359.44	\$	Actuals 56.22
Expenditures & Transfers Out*	φ	(352.51)	φ	(364.58)	φ	(82.58)
Balance Before Changes in Reserves	\$	8.72	\$	(5.14)	\$	(26.36)
Changes in Reserves						
Water GFT Escrow		(8.52)		(8.52)		
Use of Prior Year Fund Balance for Encumbrances & Project/Grant Carryovers		-		10.40		
Museum Expansion and Renovation Project (Infrastructure Reserve)				10.00		10.0
Loan to Solid Waste Fund (From Infrastructure Reserve)				(2.87)		
Bordwell Park Gym (Infrastructure Reserve)				(.60)		(.60
Net Surplus (Deficit)	Ş	0.20	\$	3.27	\$	(16.96)
* Includes \$10.37M in prior year encumbrances and \$0.03M project/g	rant co	irrvovers as allowe	d by the	Riverside Munic	inal Cod	de 3



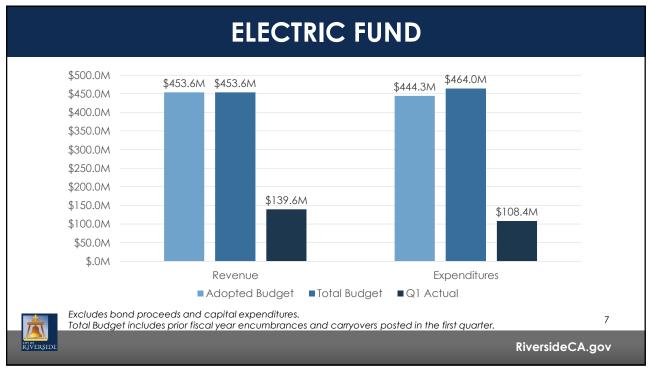


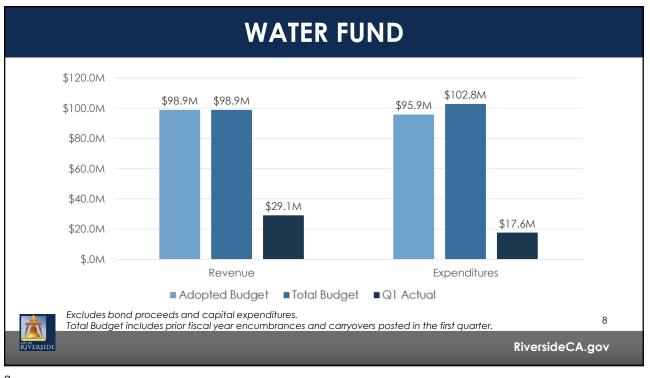
		Projected		
(in millions)	2021	2022	2023 2024	2025
Revenue	\$ 72.65	\$ 83.91	\$ 85.84 \$ 84.19	\$ 84.52
Expenditures	(50.85)	(67.45)	(69.61) (86.10)	(105.14)
Encumbrances & Carryovers*				(47.20)
Net Change in Fund Balance	\$ 21.80	\$ 16.46	\$16.24 \$(1.91)	\$(67.82)
Beginning Fund Balance	\$ 53.14	\$ 74.94	\$ 91.40 \$ 107.63	\$ 105.72
Net Change in Fund Balance	21.80	16.46	16.24 (1.91)	(67.82)
Ending Fund Balance	\$ 74.94	\$ 91.40	\$ 107.63 \$ 105.72	\$ 37.90

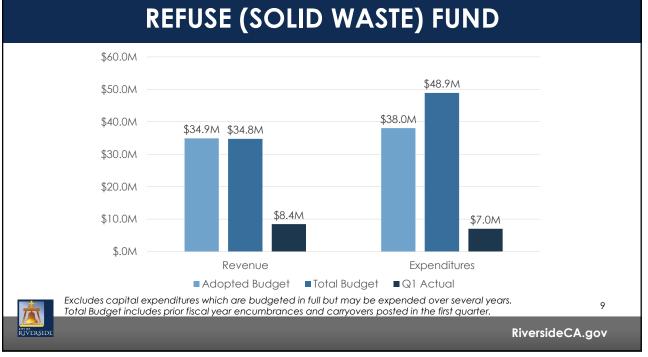
* Includes \$27.38M in prior year encumbrances, \$13.43M project/grant carryovers carried over as allowed by the Riverside Municipal Code, and \$6.39M in approved discretionary carryovers.

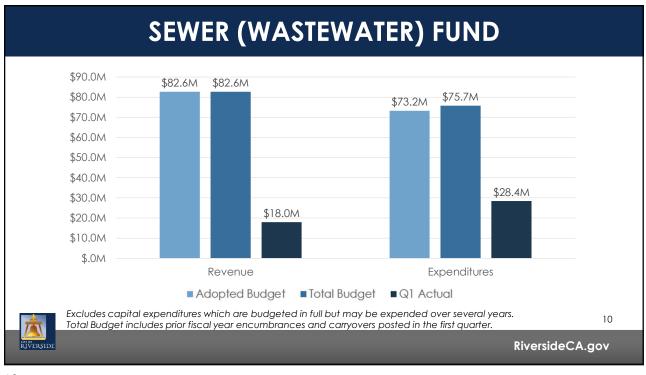
RiversideCA.gov

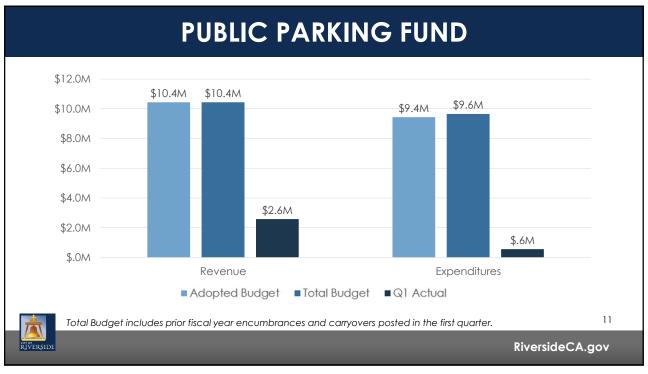
RIVERSIDE













RECOMMENDATIONS
That the City Council:
1.Receive and provide input on the Fiscal Year 2024/25 First Quarter financial update;
2. With at least five affirmative votes, authorize the Chief Financial Officer, or designee, to record:
a) An increase in revenue and corresponding supplemental appropriation in the CFD Kunny Ranch Fund, in the amount of \$179,975 to fund the first interest payment on Special Tax Bonds, Series 2024;
13
RiversideCA.gov

