

# FY 2023/24 Fourth Quarter Report

**Finance Department** 

# Budget Engagement Commission JANUARY 9, 2025

RiversideCA.gov

1

### **GENERAL FUND OVERVIEW**

#### **Budget Amendment**

- Leverage one-time sales tax revenue growth, new baseline for future projections
- Recognize hiring challenges and personnel savings – allocate projected 5% personnel savings to spending priorities
- Assess operational needs
- Assess ways to advance the City's strategic priorities through funding allocations

#### **Revenue Highlights**

Adopted 2022-2024 Budget:

- Based on FY 2020/21 and yearto-date (Spring 2022) revenue trends
- Gradual recovery from the pandemic

FY 2023/24 Budget Amendment:

- Based on new revenue trends
- \$15.3M increase in revenue projections

#### Fiscal Year End Results:

• \$3.57M excess

#### **Expenditure Highlights**

Adopted 2022-2024 Budget:

 CPI increase, no balancing measures, all positions funded

FY 2023/24 Budget Amendment:

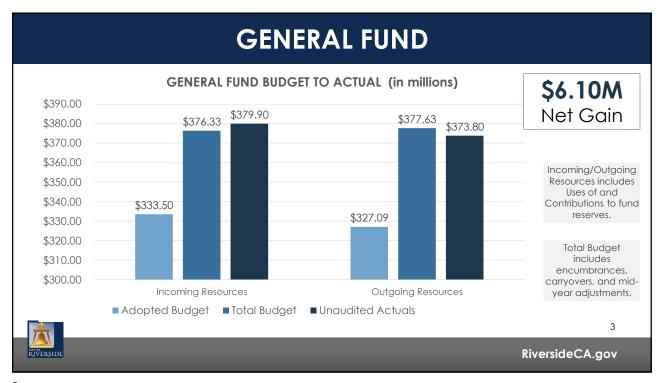
- Personnel refresh
- · Address rising costs
- Address operational needs following years of budget constraints
- Propose funding initiatives to advance the City's strategic priorities, including shoring up internal support services

#### Fiscal Year End Results:

\$3.83M savings

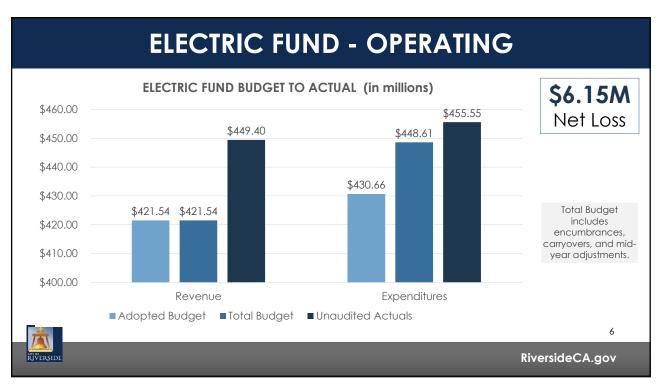
RiversideCA.gov

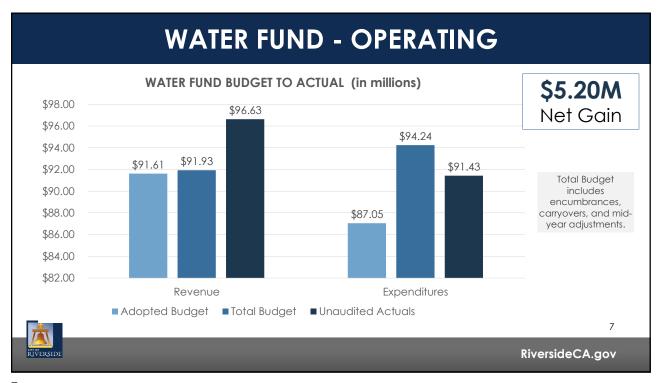


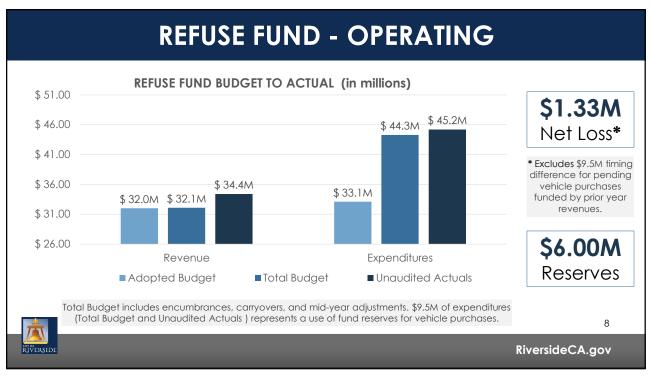


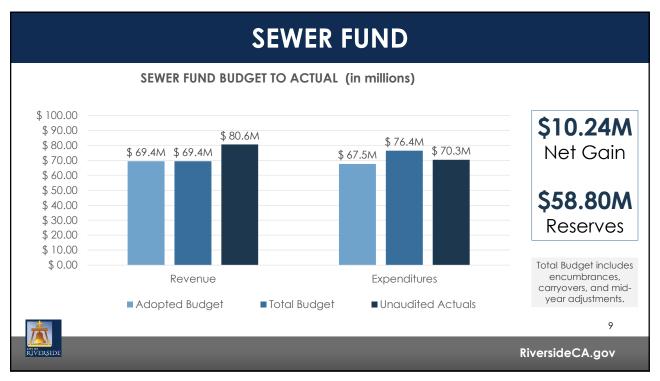
(in millions)			(in millions)		
Beginning Fund Balance (Audited)	S	65.50	Policy Reserves		
FY 2023/24 Activity Revenues			15% Emergency Reserve 5% Contingency Reserve	\$	(54.18) (18.06)
		350.09	Total Policy Reserves	\$	(72.24)
Use of Insurance Proceed Reserve		0.90	Projected Available Reserves*	s	(1.54)
Use of Encumbrance/Carryover Reserves Expenditures Escrow of Water GFT		12.80 (345.63) (8.11)	<ul> <li>Reflects a timing difference and required accountin reserve the balance of interfund loan receivable as a no</li> </ul>		
Contribution to Infrastructure Reserve		(3.00)	_ (in millions)		
Contribution to Technology Reserve		(2.00)	Other Reserve Balances		
Encumbrances & Project/Grant Carryovers		(10.40)	Reserved for Section 115 Trust Contributions	\$	35.0
Restricted Carryovers (pending approval)		(0.82)	Infrastructure Reserve		12.1
Discretionary Carryovers (pending approval)		(3.84)	Technology Reserve		5.0
Subtotal	\$	6.10	Water GFT Escrow		8.1
Change in Other Reserves		(0.90)	Section 115 Trust		58.2
Net Change in Fund Balance	S	5.20	Total Other Reserves	Ś	118.5

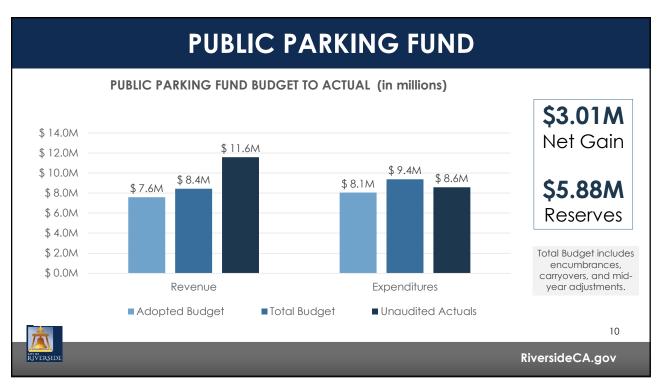
(in millions)	2018	2019	2020	2021	2022	2023	2024
Revenue	\$ 56.24	\$ 62.82	\$ 63.14	\$ 72.65	\$ 83.91	\$ 85.84	\$ 84.2
Expenditures	(36.14)	(40.99)	(49.57)	(50.85)	(67.45)	(69.61)	(86.10
Encumbrances & Carryovers	-	-	-	-	-	-	(47.20
Net Change in Fund Balance	\$ 20.10	\$ 21.83	\$ 13.57	\$ 21.80	\$16.46	\$ (32.42)	\$ (49.10
Beginning Unallocated Fund Reserves	\$ 2.63	\$ 22.73	\$ 39.56	\$ 53.14	\$ 74.94	\$ 91.40	\$ 107.6
Net Change in Fund Balance	20.10	21.83	13.57	21.80	16.46	16.24	(49.10
Fund Balance Reserve Policy	-	(5.00)	-	-	-	-	
Ending Available Fund Balance	\$ 22.73	\$ 39.56	\$ 53.13	\$ 74.94	\$ 91.40	\$ 107.63	\$ 58.5
Ending Available Fund Balance  Permanent Policy Reserve Set-Aside: \$5	22.73	\$ 39.56	\$ 53.13	\$ 74.94	\$ 91.40	\$ 107.63	\$ 58











#### **CARRYOVERS Fund Restricted Discretionary Total** General Fund 818,322 \$ 3,837,062 \$ 4,655,384 Measure Z Fund 6,385,293 6,385,293 Electric Fund 11,128,497 11,128,497 Water Fund 880,510 880,510 Refuse Fund 83,000 83,000 Other Funds 9,312,138 20,611,179 11,299,041 **Total Carryovers** \$10,213,460 \$ 33,530,403 \$ 43,743,863 11 RiversideCA.gov

11



## **RECOMMENDATIONS**

That the Budget Engagement Commission:

- 1. Receive and provide input on the Fiscal Year 2023/24 Fourth Quarter Financial Report;
- 2. Recommend that the City Council, with at least five affirmative votes, a carryover of unexpended funds of approximately \$4.66 million in the General Fund and \$39.09 million in other City funds into Fiscal Year 2024/25.



13

RiversideCA.gov