Revised

(Slide 6 Budget History revised to correct printing error and FY 2017/18 Actual. Revisions are highlighted.)



FY 2022-2024 PRELIMINARY BUDGET **OVERVIEW**

Community and Economic Development Department

Budget Engagement Commission March 31, 2022

RiversideCA.gov

1

DEPARTMENT FUNCTIONS



Administration 9.00 FTE



Arts & Cultural **Affairs**



Building & Safety 22.00 FTE



CDBG 4.00 FTE



Code Enforcement 27.00 FTE



Economic Development 6.50 FTE



Neighborhood **Engagement** 4.00 FTE



Planning 25.00 FTE



Real Property Services 5.00 FTE



Successor Agency 3.00 FTE



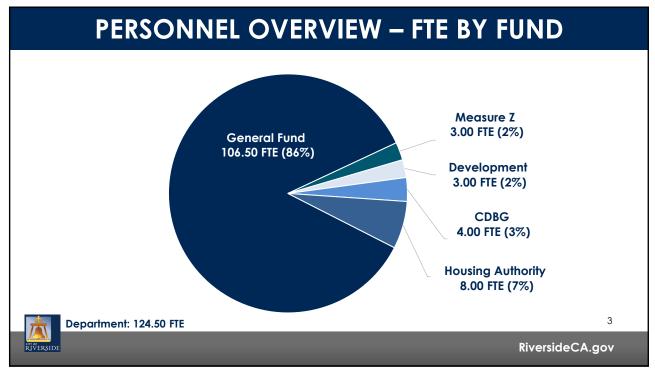
8.00 FTE

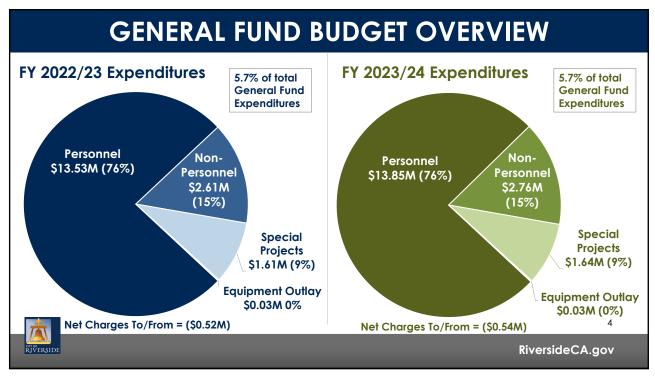


Housing Authority Homeless Solutions 5.00 FTE City Manager's Office

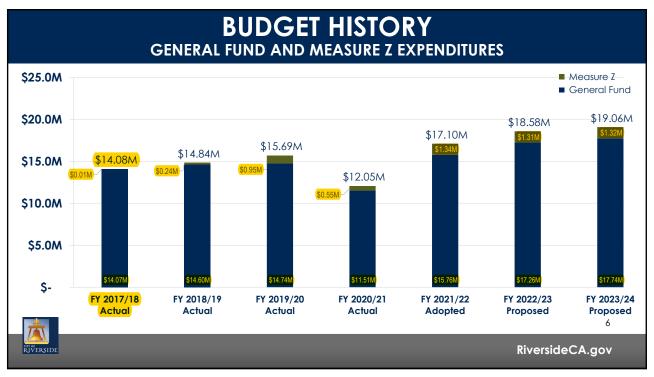


RiversideCA.gov





	MEASURE Z SUPPORT						
Item #	Description			FY 2022/23 Amount		FY 2023/24 Amount	
20	Homeless Services		\$	500,000	\$	500,000	
39	Public Engagement and Safety Team (Department's portion)			812,758		822,897	
		DEPARTMENT TOTAL	\$	1,312,758	\$	1,322,897	
ı.						5	
RIVERSIDE				Rive	rsic	deCA.gov	



escription escription	Type	FY	7 2022/23 Amount	F۱	2023/24 2 Amount
arts, Culture and Artists Grants	Annual, Ongoing	\$	100,000	\$	100,000
estival of Lights	One-time	\$	250,000		
eismic Safety Program – Citywide urvey	Annually for 3 years	\$	400,000		\$400,000
lorthside Agriculture Innovation Center Sewer & Utilities Connection	One-time	\$	1,205,000		
conomic Opportunity Consultant	One-time			\$	500,000
arts and Innovation District Master lan and Land Regulations	One-time			\$	375,000

