

FY 2022-2024 PRELIMINARY BUDGET OVERVIEW

Riverside Public Utilities

Budget Engagement Commission April 14, 2022

RiversideCA.gov

1

DEPARTMENT FUNCTIONS



Administration
Customer Service
Business Systems
Customer
Engagement
Finance
190.00 FTE



Energy Delivery 208.00 FTE



Power Resources 75.00 FTE

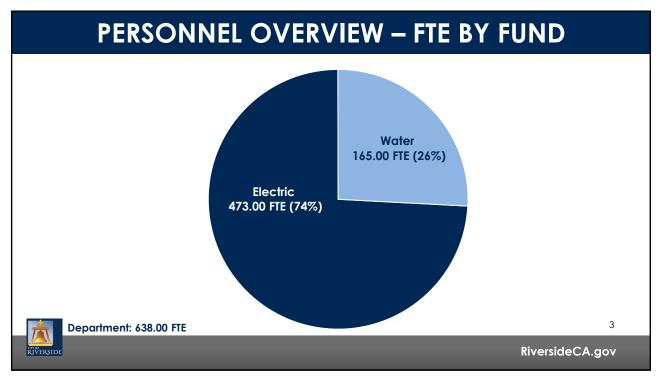


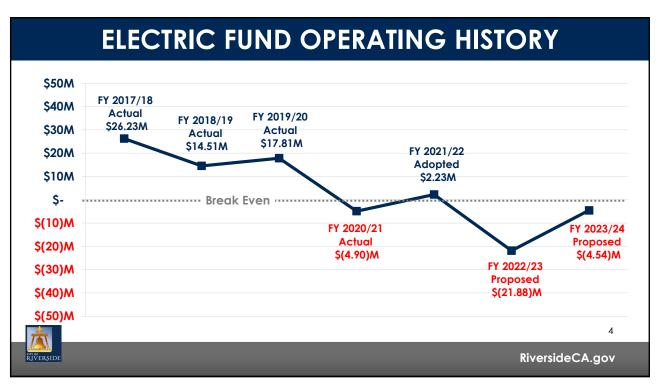
Water 165.00 FTE

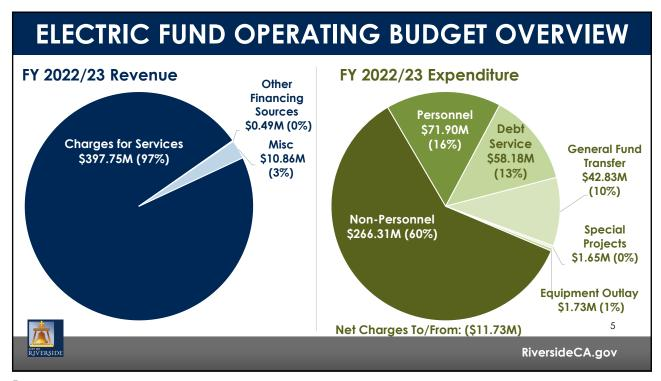
2

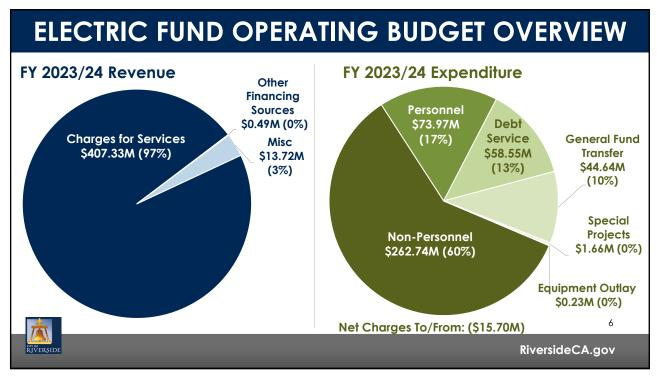
RiversideCA.gov











FIFCTRIC -	PROPOSED.	CIP FY 2023	- 2027
	I KOI OJED	OII I I ZVZV	- LUL /

(in millions)

	Proposed					Plan						
	22-23		23-24		24-25		25-26		26-27		Total	
Overhead	\$	5.1	\$	8.2	\$	9.0	\$	10.4	\$	10.3	\$	43.0
Underground		7.8		14.1		14.1		16.3		15.0		67.3
Substation		5.9		13.0		11.3		14.4		15.1		59.7
Recurring / Obligation to Serve		15.2		14.4		15.6		16.6		17.7		79.5
System Automation		6.8		7.0		7.3		7.8		8.2		37.1
Total	\$	40.8	\$	56.7	\$	57.3	\$	65.5	\$	66.3	\$	286.6



Does not include carryovers

RiversideCA.gov

7

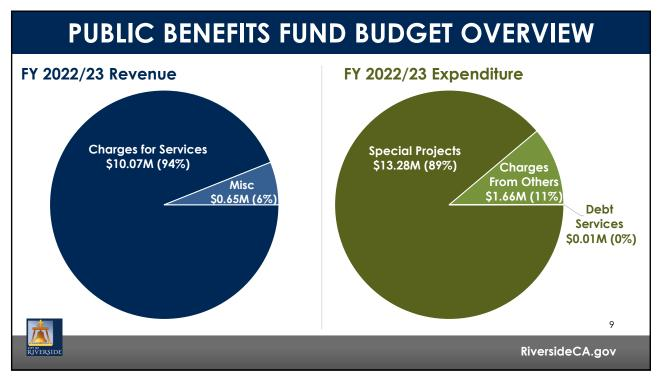
PUBLIC BENEFITS CHARGE OVERVIEW

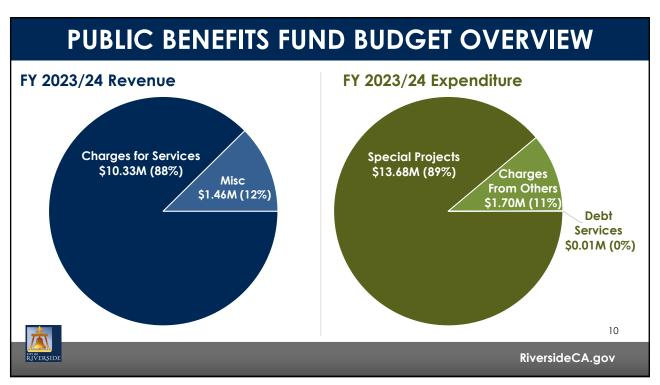
- Mandated State Charge implemented by AB 1890 (1996) as part of the restructuring of California's electric utility industry
- 2. 2.85% min. charge on all electricity sales which can only be used to fund the following:
 - A. Energy Efficiency
 - B. Research, Design & Development (RD&D)
 - C.Low-Income Assistance
 - D. Renewable Energy

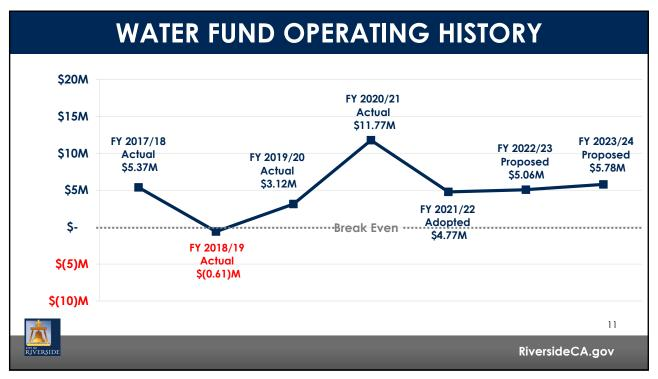


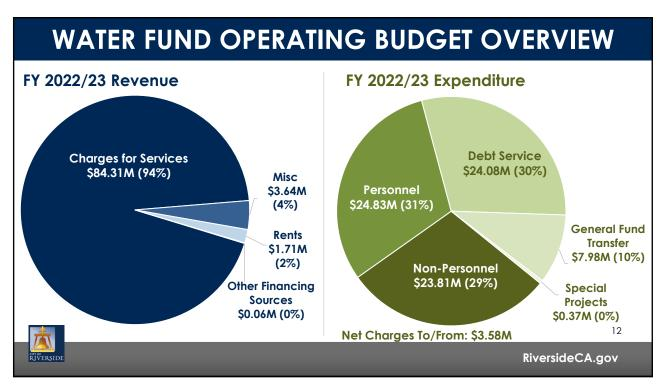
8

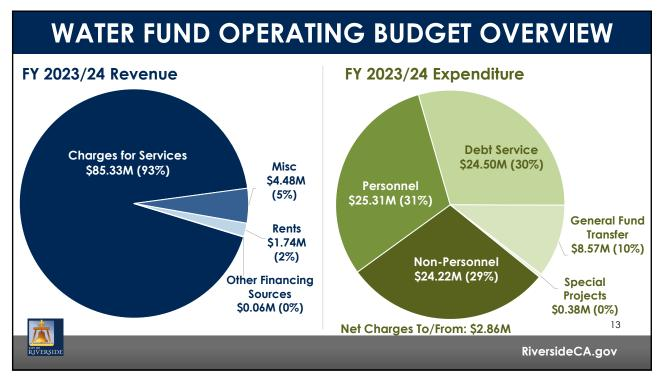
RiversideCA.gov











	Proposed					Plan						
	2	3-24	2	4-25	25-26		26-27		Total			
Water Supply	\$	3.3	\$	2.2	\$	-	\$	1.0	\$	5.2	\$	11.7
Well Projects		3.9		2.5		4.1		2.6		5.9		19.0
Transmission Pipelines		6.3		9.8		5.9		1.2		1.9		25.1
Distribution Pipelines		11.4		12.4		15.2	1	4.2		18.1		71.3
Distribution Facilities		1.4		1.1		2.1		3.8		1.2		9.6
Treatment Plants		0.7		0.2		0.2		0.2		0.2		1.5
Reservoir Projects		0.3		-		0.3		-		0.3		0.9
System Automation		1.8		1.7		1.8		1.8		1.9		9.0
Total	\$	29.1	\$	29.9	\$	29.6	\$ 2	4.8	\$	34.7	\$	148.1

WATER CONSERVATION CHARGE OVERVIEW

- 1. On May 25, 2004, the City Council adopted the Water Conservation and Reclamation Surcharge
- 2. 1.5% min. of water usage charges for retail sales:
 - A. Conservation, education and water use efficiency programs
 - B. Reclaimed water
 - C.Research, development and demonstration programs
 - D. Low-Income Assistance



1.5

RiversideCA.gov

15

