


## Proposed 2022-2024 Biennial Budget

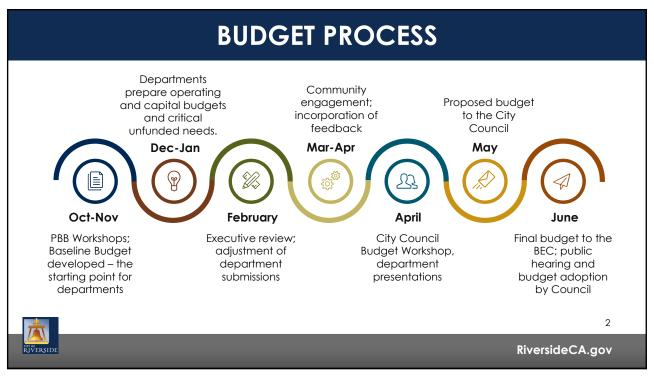
#### **Finance Department**

City Council May 17, 2022



RiversideCA.gov

1



## **BUDGET GOALS**

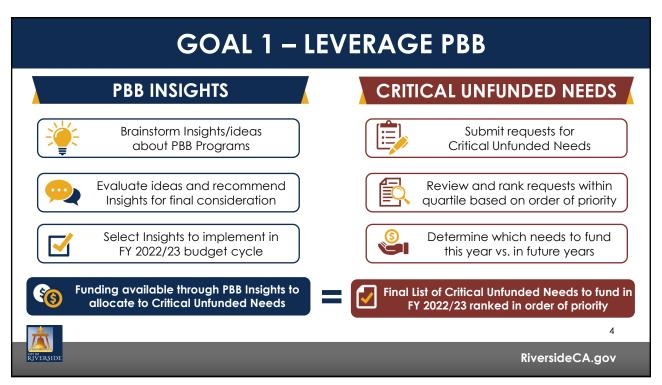
- 1. Leverage PBB to identify and reallocate funding to critical unfunded needs.
- Implement a financing strategy of planned contributions and withdrawals to/from the Section 115 Trust to smooth the annual fiscal impact of the combined CalPERS UAL and 2020 Pension Obligation Bond obligations.

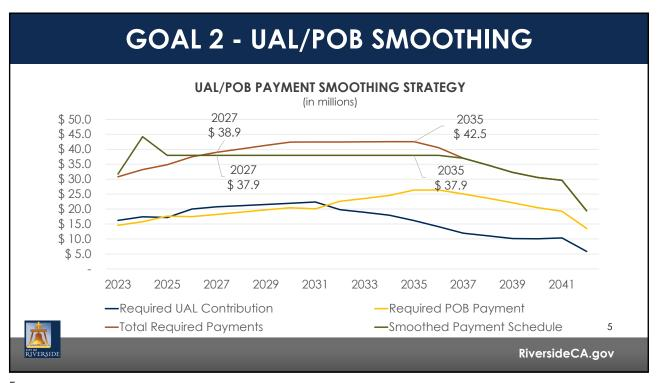


3

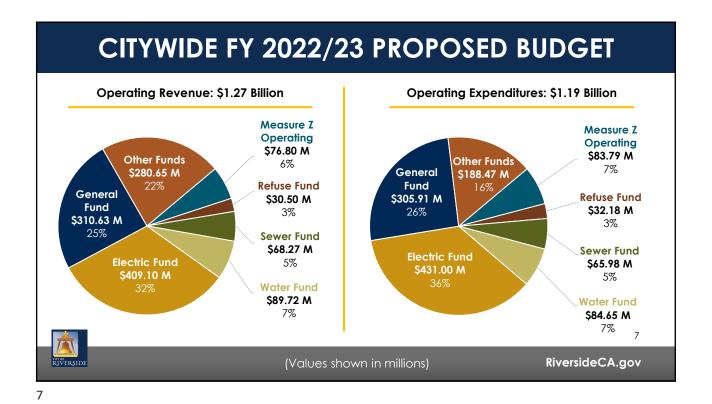
RiversideCA.gov

3





CITYWIDE 2	022-2024 В	UDGET	
	FY 2022-23	FY 2023/24	
Operating Revenue	\$ 1,063,323,159	\$ 1,102,503,871	
Long-Term Debt Proceeds	57,700,000	-	
Debt Transfers In	47,501,000	41,808,214	
Operating Transfers In	97,148,568	107,056,976	
Total Incoming Resources	\$ 1,265,672,727	\$ 1,251,369,061	
Operating Expenditures	\$ 1,047,337,608	\$ 1,054,112,764	
Debt Transfers Out	47,501,000	41,808,214	
Operating Transfers Out	97,148,568	107,056,976	
Subtotal	\$ 1,191,987,176	\$ 1,202,977,954	
Capital Improvement Plan	\$ 163,307,170	\$ 115,173,721	
Total Outgoing Resources	\$ 1,355,294,346	\$ 1,318,151,675	



**CITYWIDE FY 2023/24 PROPOSED BUDGET** Operating Revenue: \$1.25 Billion Operating Expenditures: \$1.20 Billion Measure Z Measure Z Operating Operating Other Funds \$79.02 M \$66.63 M Other Funds \$239.62 M \$191.34 M General **General Refuse Fund** 16% Fund **Fund Refuse Fund** \$31.97 M \$318.23 M \$311.37 M \$32.60 M 3% 25% 26% **Sewer Fund** Sewer Fund \$69.38 M Electric Fund **Electric Fund** \$67.51 M 6% \$421.54 M \$426.11 M **Water Fund Water Fund** \$91.62 M \$85.83 M 7% 7% RiversideCA.gov (Values shown in millions)

# GENERAL FUND PROPOSED BUDGET

(in millions)	2018/19 Actuals	2019/20 Actuals	2020/21 Actuals	2021/22 Projections	2022/23 Preliminary	2023/24 Preliminary
Revenue	\$278.67	\$279.45	\$298.03	\$300.65	\$310.63	\$318.23
Expenditures	271.38	280.48	262.14	287.55	305.86	311.27
Surplus/(Deficit)	\$7.29	\$(1.03)	\$35.89	\$13.10	\$4.77	\$6.96

Items with potential fiscal impact, not included:

- Impact of new MOUs (set to expire)
- Legal challenges and certification of Measure C results (General Fund Transfer election)

9

RiversideCA.gov

9

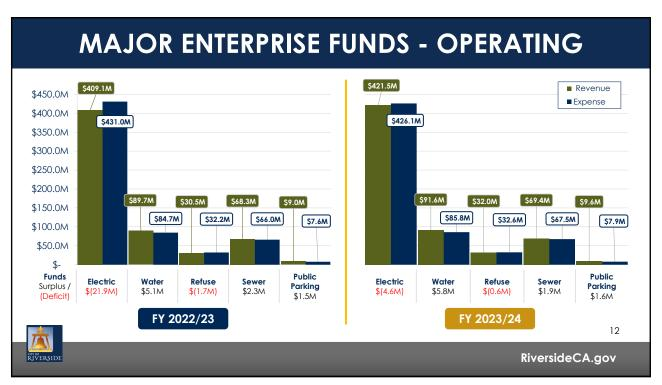
# CRITICAL NEEDS FUNDED BY MEASURE Z

Funding Request	FY 2022/23 FY 2023/24	
Public Safety Engagement Team (PSET) Expansion (Urban)	\$ 2,038,405	\$ 1,959,730
Measure Z Deferred Maintenance - Ongoing	500,000	500,000
Sidewalk Repairs	600,000	600,000
Measure Z - Maximize Roads/Streets	8,000,000	8,000,000
PSET Wildland Team	5,859,685	4,633,429
Measure Z New Police Headquarters	737,025	4,609,963
Measure Z Tree Trimming	2,500,000	2,500,000
Office of Sustainability	391,293	398,636
Office of Homeless Solutions	157,307	162,479
Public Safety Enterprise Communication System (PSEC) Radios	343,438	343,438
Incorporated into Proposed Budget	\$ 21,127,153	\$ 23,707,675

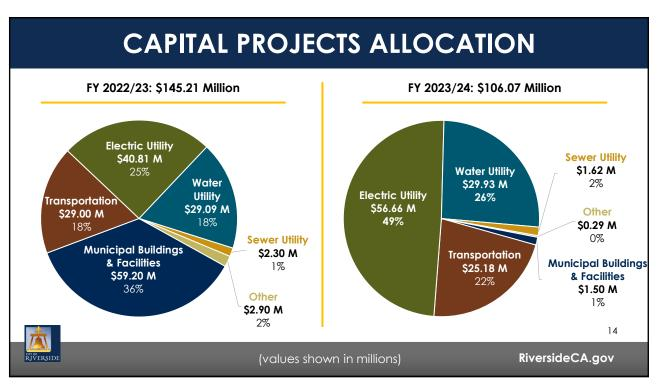
RiversideCA.gov

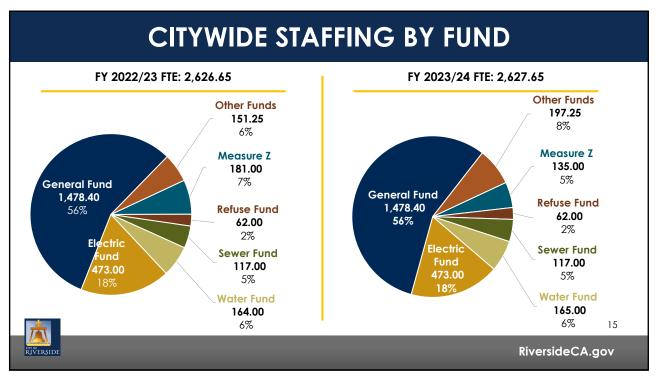
10

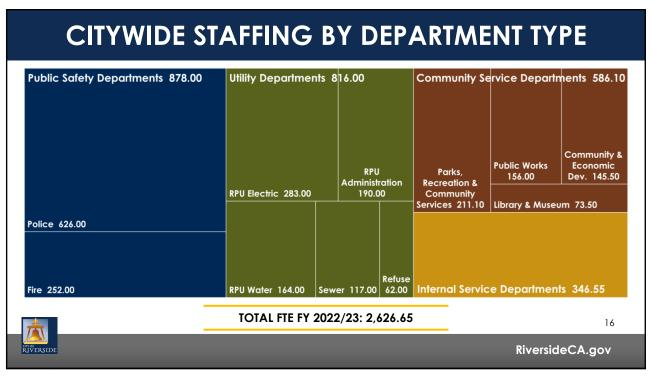
(in millions)	2022	2023	2024	2025	2026	2027
Revenue	\$74.65	\$76.80	\$79.02	\$80.91	\$82.12	\$83.34
Expenditures	(74.14)	(83.79)	(86.97)	(86.29)	(88.51)	(89.61)
Encumbrances & Carryovers	-	-	-	-	-	
Net Change in Fund Balance	\$0.51	\$(6.99)	\$(7.95)	\$(5.38)	\$(6.39)	\$(6.27)
Beginning Fund Reserves	\$38.78	\$39.29	\$32.30	\$24.35	\$18.97	\$12.58
Net Change in Fund Balance	0.51	(6.99)	(7.95)	(5.38)	(6.39)	(6.27)
Ending Unallocated Reserves	\$39.29	\$32.30	\$24.35	\$18.97	\$12.58	\$6.31



Project Category	FY 2022-23	FY 2023/24
Electric Utility	\$ 40,814,724	\$ 56,657,003
Water Utility	29,089,738	29,930,773
Sewer	2,297,609	1,615,000
Public Parking	1,250,000	190,000
Transportation	29,001,099	25,180,945
Railroads	804,000	-
Storm Drain	850,000	100,000
Municipal Buildings & Facilities	59,200,000	1,500,000
Total Capital Projects	\$ 163,307,170	\$ 115,173,721







## STRATEGIC PLAN ALIGNMENT



#### HIGH PERFORMING GOVERNMENT

#### **CROSS-CUTTING THREADS**











17

RiversideCA.gov

17

## **RECOMMENDATIONS**

### That the City Council:

- 1. Receive and provide input on the proposed Fiscal Year 2022-2024 Biennial Budget; and
- 2. Set a public hearing date for adoption of the proposed Fiscal Year 2022-2024 Biennial Budget on June 21, 2022.

RIVERSIDE

18

RiversideCA.gov