REVISED - SLIDES 4 AND 13



FY 2021/22 Third Quarter Financial Update

Finance Department

City Council June 14, 2022

RiversideCA.gov

GENERAL FUND OVERVIEW

FY 2021/22	Adopted Budget	Total Budget	Actuals as of Mar 31, 2022
Revenues & Transfers In	\$ 286,973,197	\$ 301,717,083	\$ 203,353,404
Expenditures & Transfers Out	(286,973,197)	(296,558,628)	(200,272,388)
Surplus/(Deficit)	\$ -	\$ 5,158,455	\$ 3,081,016

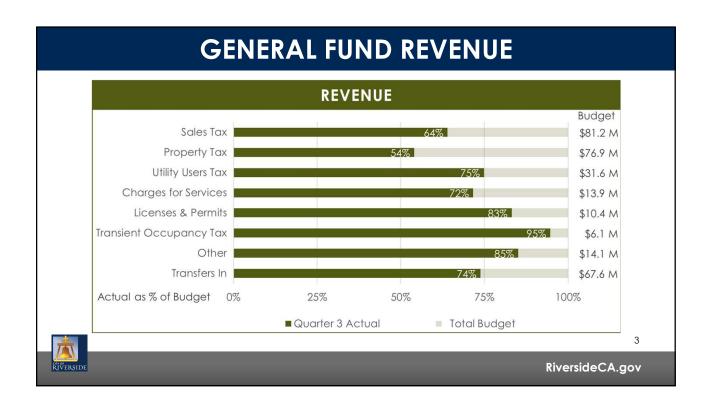
General Fund Reserves at June 30, 2021

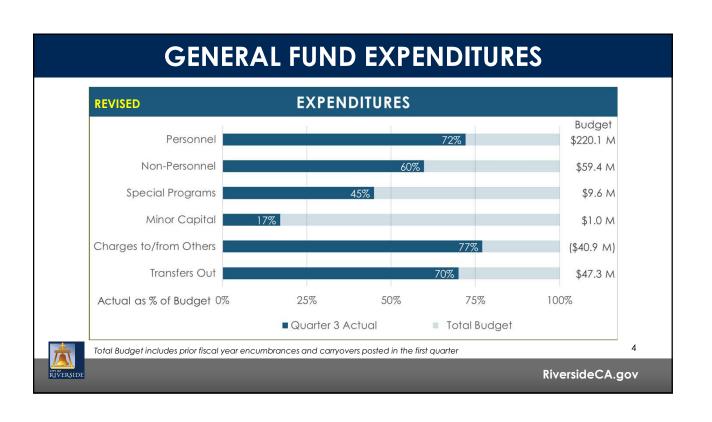
(in millions)

Economic Reserves (15%)	\$ 43.05 M
Economic Contingency Reserves (5%)	\$ 14.35 M
Surplus Reserves*	\$ 47.12 M
Section 115 Trust Fund Reserves	\$ 10.98 M

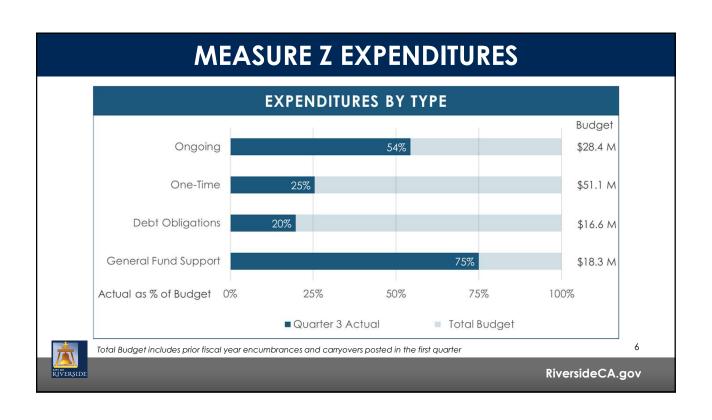
* Per City Council direction on December 14, 2021, surplus reserves have been allocated for specific purposes contingent upon the certification of Measure C results.

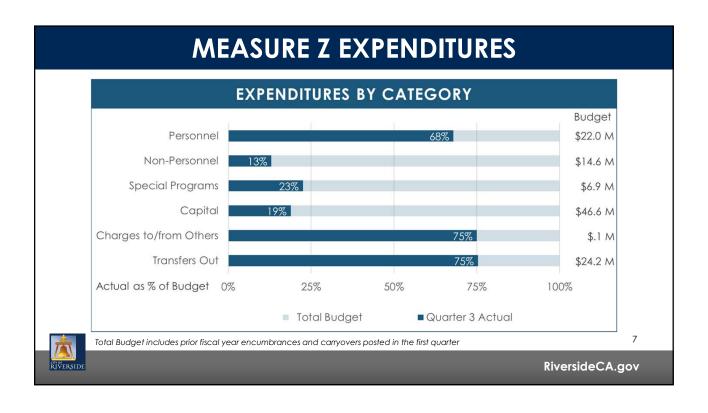
2



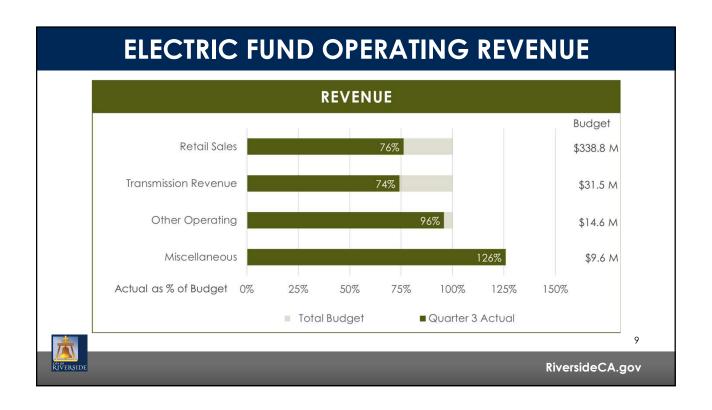


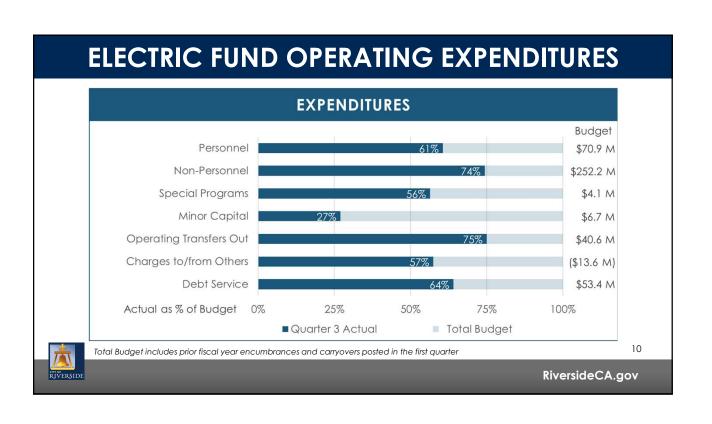
				Act	uals				Pro	jected
(in millions)	2	2018	:	2019	2	2020	2	2021	2	2022
Revenue	\$	56.24	\$	62.82	\$	63.14	\$	72.65	\$	74.65
Expenditures		(36.14)		(40.99)		(49.56)		(50.85)		(74.14)
Encumbrances & Carryovers		-		-		-		(36.16)		-
Net Change in Fund Balance	\$	20.10	\$	21.83	\$	13.58	\$((14.36)		\$0.51
Beginning Unallocated Fund Reserves	\$	2.63	\$	22.73	\$	39.56	\$	53.14	\$	38.78
Net Change in Fund Balance		20.10		21.83		13.58		(14.36)		0.51
Fund Balance Reserve Policy		-		(5.00)		-		-		-
Ending Unallocated Fund Reserves	S	22.73	S	39.56	S	53.14	S	38.78	S	39.29



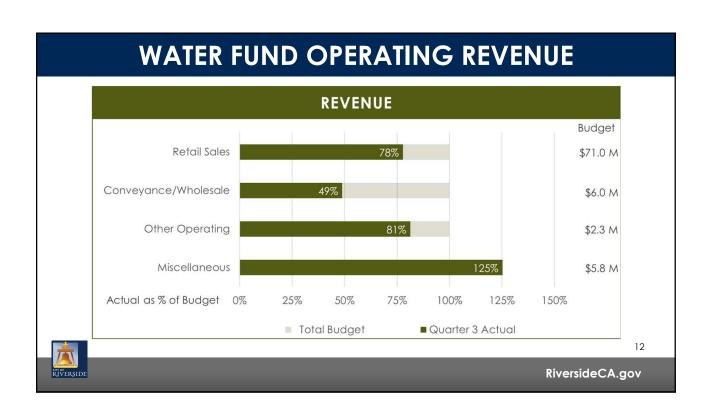


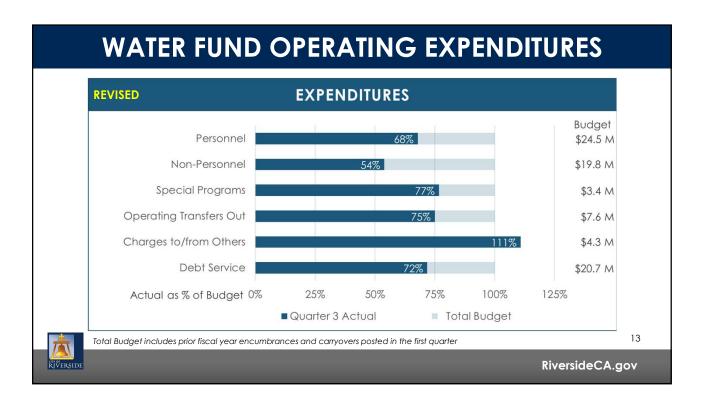
FY 2021/22 Operating Budget	Adopted Budget	Total Operating Budget	Actuals as of Mar 31, 2022
Revenue & Transfers In	\$ 394,458,800	\$ 394,458,800	\$ 307,470,585
Expenditures & Transfers Out	(401,889,290)	(414,231,961)	(291,336,271)
The state of the s			
Surplus/(Deficit)	\$ (7,430,490) designated Cash Re	\$ (19,773,161) eserves	\$ 16,134,314
Surplus/(Deficit)		eserves	\$ 16,134,314 -
Surplus/(Deficit)	designated Cash Re	eserves	_
Surplus/(Deficit) Und	designated Cash Ress of 3/31/2022 (in m	eserves nillions)	_
Surplus/(Deficit) Und A Cash Reserves	designated Cash Resonant of 3/31/2022 (in masserted)	eserves hillions) \$ 179.4 M	_



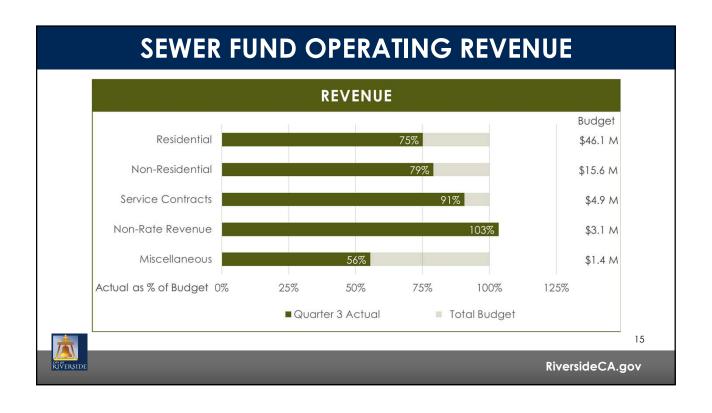


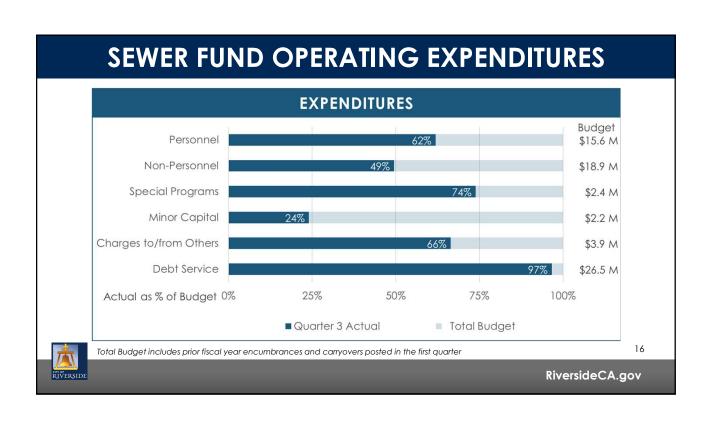
FY 2021/22 Operating Budget		Adopted Budget	Tot	al Operating Budget		ctuals as of ar 31, 2022
evenue & Transfers In	\$	85,043,500		\$85,043,500	\$	67,300,054
penditures & Transfers Out		(77,863,871)		(80,337,130)		(55,276,368)
		7,179,629	\$	4,706,370	S	12,023,686
		signated Cash	n Res	serves		12/320/3000
	Unde As o		n Res	serves ions)	3 M	-
	Unde As d	signated Cash of 3/31/2022 (in	n Res	serves ions) \$ 40.	3 M	-
Cash Reserve	Unde As o	esignated Cash of 3/31/2022 (in Credit	n Res	serves ions) \$ 40. \$ 25.		-





FY 2021/22 Operating Budget		Adopted Budget	To	otal Budget		ctuals as of Nar 31, 2022	
Revenue & Transfers In	\$	71,086,253	\$	71,086,253	\$	55,397,962	-
Expenditures & Transfers Out		(66,443,526)		(69,481,901)		(49,525,963)	_
Surplus/(Deficit)	\$	4,642,727	\$	1,604,352	\$	5,872,000	-
	Fund I	Reserves (in mil	llions	5)			-
Beginning Balar		Reserves (in mil	llions	\$ 94.5 1	<u></u>		-
	nce	Reserves (in mil	llions				-
Beginning Balar	nce		llions	\$ 94.5 1	Μ		-





REFUSE FUND OVERVIEW

FY 2021/22 Operating Budget	Adopted Budget	To	otal Budget	ctuals as of ar 31, 2022
Revenue & Transfers In	\$ 29,894,417	\$	30,588,135	\$ 22,576,767
Expenditures & Transfers Out	(30,855,904)		(34,172,055)	(19,850,520)
Surplus/(Deficit)	\$ (961,705)	\$	(3,583,920)	\$ 2,726,247

Fund Reserves (in millions)

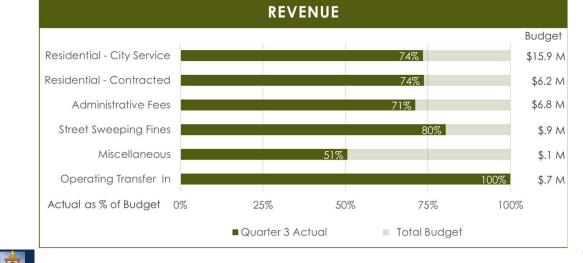
Beginning Balance	\$ 6.5 M
Estimated Revenues	30.6 M
Total Budgeted Expenditures	(34.2) M
Estimated Ending Reserves	\$ 2.9 M

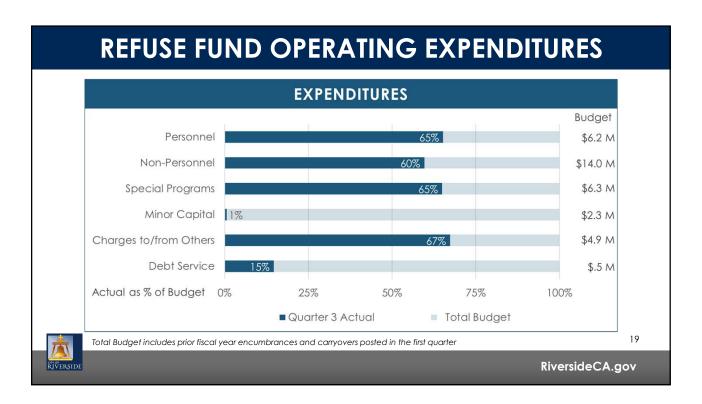
RIVERSIDE

RiversideCA.gov

17

REFUSE FUND OPERATING REVENUE REVENUE





PUBLIC PARKING FUND OVERVIEW

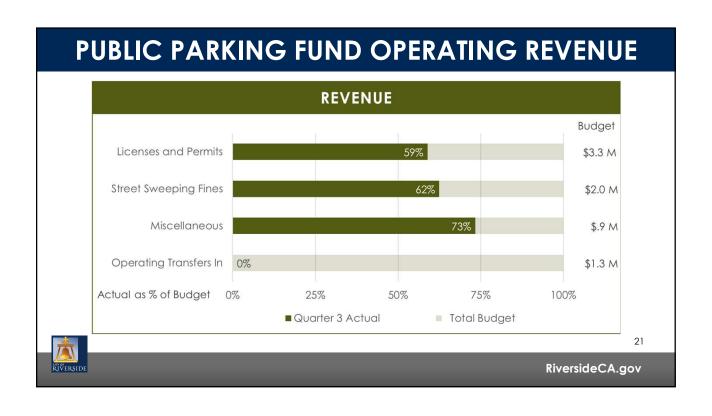
FY 2021/22 Operating Budget	Adopted Budget	To	otal Budget	ctuals as of ar 31, 2022
Revenue & Transfers In	\$ 6,196,851	\$	7,496,851	\$ 3,849,601
Expenditures & Transfers Out	(7,119,830)		(8,429,571)	4,366,556
Surplus/(Deficit)	\$ (922,979)	\$	(932,720)	\$ (516,955)

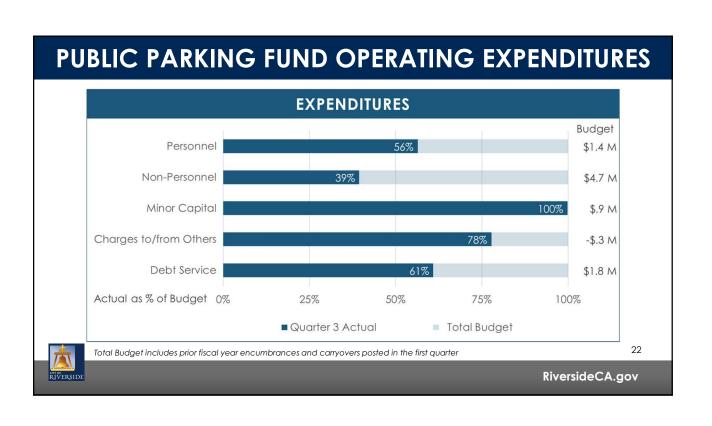
Fund Reserves (in millions)

	<u>'</u>
Beginning Balance	\$ 1.57 M
Projected Revenues*	6.78 M
Projected Expenditures*	(6.95) M
Projected Ending Reserves	\$ 1.40 M

^{*} Includes \$1.3M ARPA allocation for revenue loss and projected capital expenditure of \$925,000.

20





STRATEGIC PLAN ALIGNMENT

Strategic Priority No. 5 – High Performing Government

Goal No. 5.3 - Enhance communication and collaboration with community members to improve transparency, build public trust and encourage shared decision making.

Cross-Cutting Threads











23

RiversideCA.gov

RECOMMENDATION

That the City Council receive and provide input on the Fiscal Year 2021/22 Third Quarter financial update.

RIVERSIDE

24