

## FINANCIAL HEALTH INDICATORS

#### **Finance Department**

Finance Committee August 14, 2019

RiversideCA.gov

#### **PURPOSE**

- 1. Ability to perform a key mission to provide Financial Health Indicators to open dialogue and provide clear and useful information
- 2. Discussion of financial condition based on 3 basic questions and 10 measures to evaluate financial condition
- 3. Each question evaluates Riverside's services to its residents



2

## FINANCIAL POSITION CAN CITY PAY ITS BILLS NOW?

**FHI #1 Short-run Financial Position** – Building up reserves which is useful in identifying deteriorating unassigned fund balance

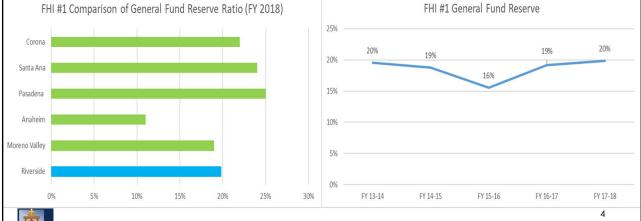
**FHI #2 Liquidity** – Ability to Pay Expenses which is useful in identifying City's ability to pay bills on time

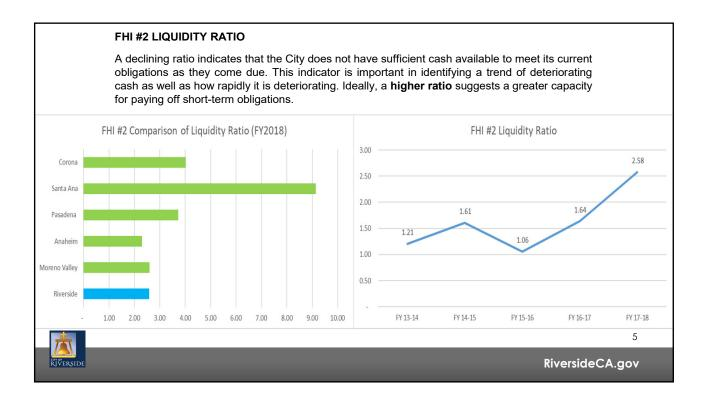


3

RiversideCA.gov

# FHI #1 GENERAL FUND RESERVE RATIO A declining unassigned fund balance can be a sign of fiscal stress. This indicator is important in identifying a trend of a deteriorating unassigned fund balance as well as how rapidly it is deteriorating. A higher ratio suggests larger reserves for dealing with unexpected resource needs in the long run. FHI #1 Comparison of General Fund Reserve Ratio (FY 2018) FHI #1 General Fund Reserve





## FINANCIAL PERFORMANCE CAN THE CITY'S REVENUES COVER ITS EXPENSES?

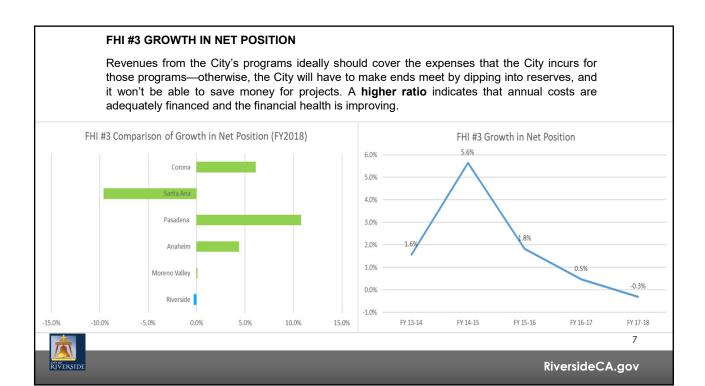
**FHI #3 Net Asset Growth** – Change in Net Assets where A growth in net position indicates City can pay its expenses with its revenue and generate a small cushion

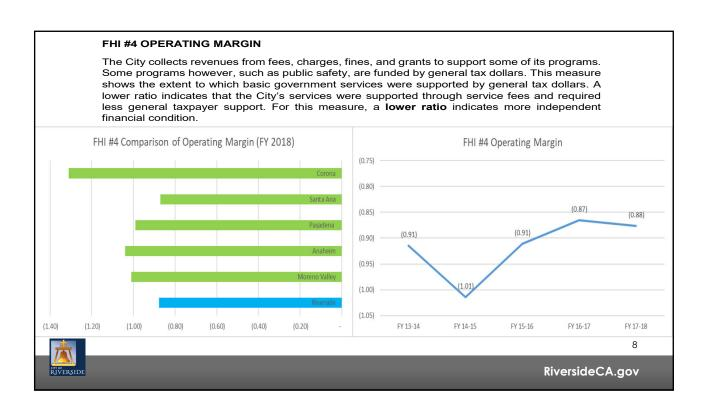
**FHI #4 Operating Margin** – Reliance on General Tax dollars which indicates the degree to which City relies on taxes rather than fees for services or other revenues

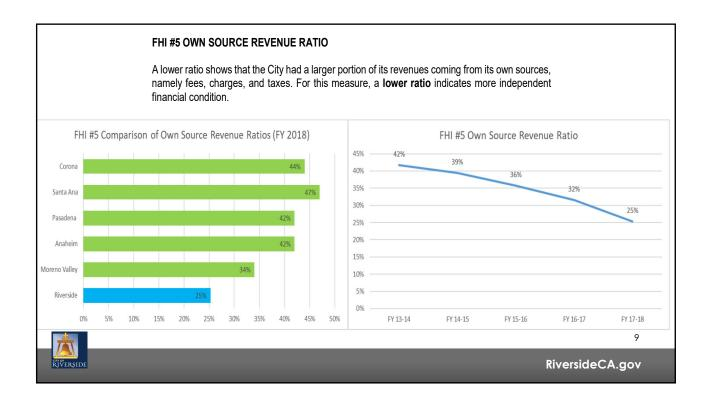
**FHI #5 Own Source Revenues** – Reliance on Grants and Aid where the less reliant City is on Grants the more independent its financial condition



6







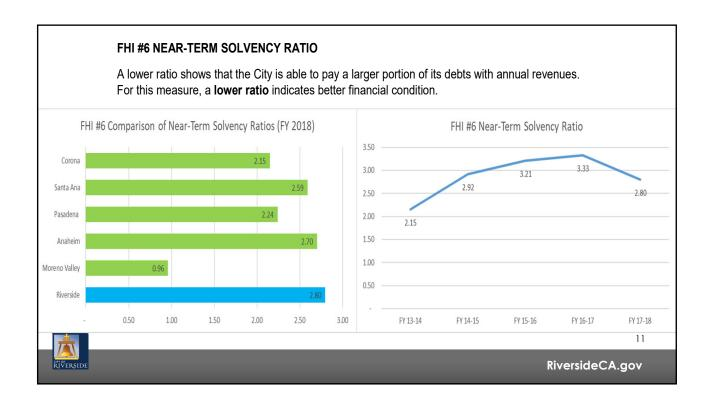
## LONG TERM SOLVENCY CAN THE CITY PAY ITS BILLS IN THE FUTURE?

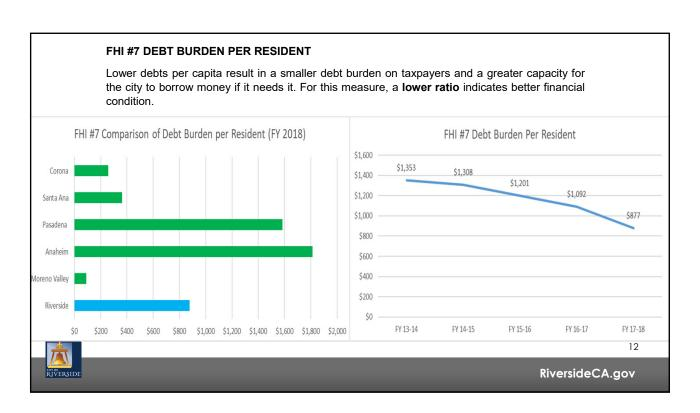
**FHI #6 Near-Term Solvency** – Ability to Pay Obligations with Annual Revenues where fewer number of years of annual revenue needed to pay City obligations the better its financial condition

**FHI #7 Debt Burden** – Amount Borrowed per Resident where lower debt per capita results in smaller debt burden on taxpayers and a greater capacity for borrowing if needed

ŘÍVERSIDE

10





#### LONG TERM SOLVENCY- CONTINUED

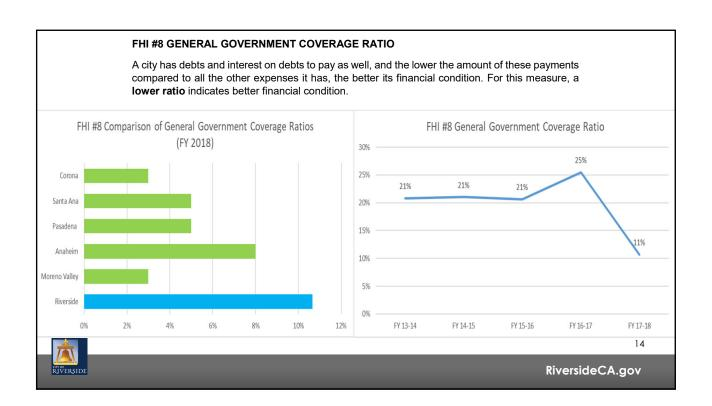
**FHI #8 Coverage 1** – Ability of Governmental Funds to Make Bond Payments a Larger portion of expenses used for debt which means the City is less able to spend money on services and capital improvements

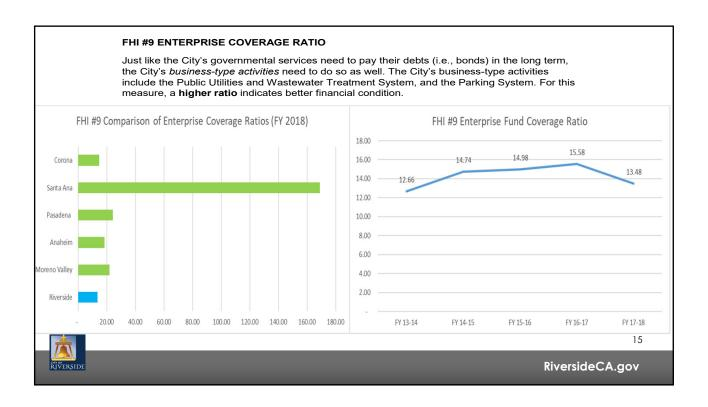
**FHI #9 Coverage 2** – Availability of Resources for Business-Type Activities to Make Bond Payments similar to FHI #8 but for Enterprise Funds

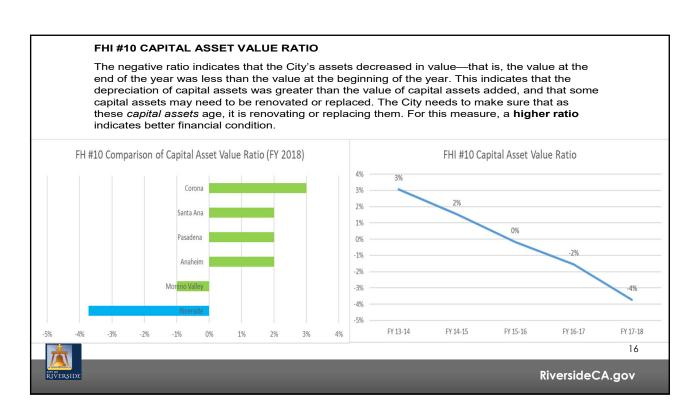
**FHI #10 Capital Asset Condition** – Change in Value of Capital Assets where if City doesn't replace or renovate its capital assets, value over time decreases



13







## **RECOMMENDATIONS**

### That the Finance Committee:

- 1. Receive and provide input on the Financial Health Indicators discussed herein; and
- 2. Direct staff as to recommended strategies and next steps.



17