

COMPREHENSIVE PARK MASTER PLAN

Parks, Recreation and Community Services
Department

City Council February 4, 2020

RiversideCA.gov

PURPOSE OF THE PLAN

- 1. Guide and implementation tool for the management and development of parks and recreation facilities and programs;
- 2. Identifies local community needs;
- 3. Updates the general plan policy elements; and
- 4. Offers recommendations to support the Local Riverside Community.

"Alleviate parkland shortage, provide parks in underserved areas, and strive to preserve natural resources and open space in a cost-effective manner to enhance the living environment for all residents." - General Plan



2



EXISTING CONDITIONS

- 59 parks
- 2,519 acres of developed parkland
- 12 community centers
- 3 senior centers
- 8 swimming pools (1 joint use)
- 23.7 miles of trails
- 94.5 miles of bike lanes

ŘÍVERSIDE

COMMUNITY OUTREACH

- 1. Stakeholder Interviews
- 2. Focus Groups
- 3. Community Workshop
- 4. Sports Organization Questionnaire
- 5. ESRI Online Survey
- 6. Telephone Survey



5

RiversideCA.gov



COMMUNITY OUTREACH STAKEHOLDER INTERVIEWS

18 Executive Interviews:

- a) Adequate resources / infrastructure/ funding/ and addressing the rising deferred maintenance condition within the parks;
- b) Concerns about homelessness, outreach to disadvantaged communities, and lack of facilities;
- c) Homelessness and afterschool programs are underserved the most; additionally, there is a need for more music, arts, and cultural based programming; and
- d) Pool/ aquatic facility west of Arlington. Other mentions included sports facilities, trails, and a senior facility at Orange Crest.

RIVERSIDE

6

COMMUNITY OUTREACH FOCUS GROUPS

5 Focus Groups:

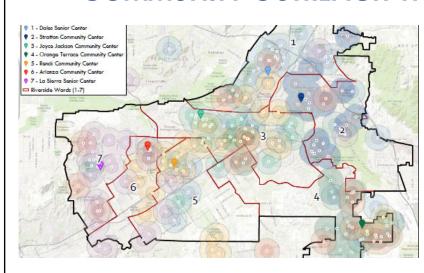
- a) Facility Mentions: More shade structures, improved trail facilities, additional sports facilities / parking, additional Community Centers, Homeless Shelters; and
- b) Program Mentions: Sports training programs, nature / outdoor educational programs, transportation programs, community outreach programs.



7

RiversideCA.gov

COMMUNITY OUTREACH WORKSHOPS



- 1. 7 Community Workshops (one in each ward);
- Issues: Homelessness, Safety / Crime, Traffic and Parking;
- Facilities: Pools / Heated Pool Facilities, Restrooms, Trails, Shade, Modernizing Facilities; and
- 4. Programs: Patrolling / Security / Ranger Program, Pool Activities, Nutritional Programs, Programs offered Online.

8

RiversideCA.gov

ŘÍVERSIDI



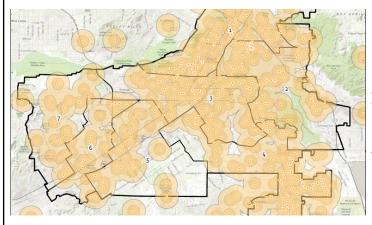


- 1. 48 Sports Organizations reviewed and analyzed:
 - a) Percentage of resident players
 - b) Size of teams
 - c) Number of players
 - d) Seasonality
 - e) Field Turnovers

9

RiversideCA.gov

COMMUNITY OUTREACH ONLINE SURVEY



- 633 responses (571 identified themselves as residents);
- Geo-located / Citywide distribution;
- Questions on program and facility usage, satisfaction, and desires.

10

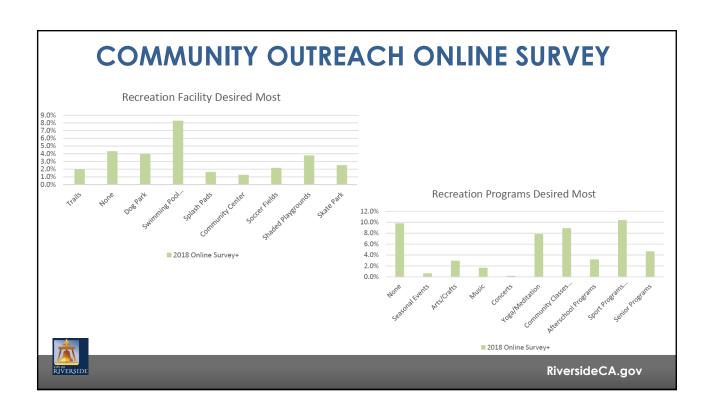


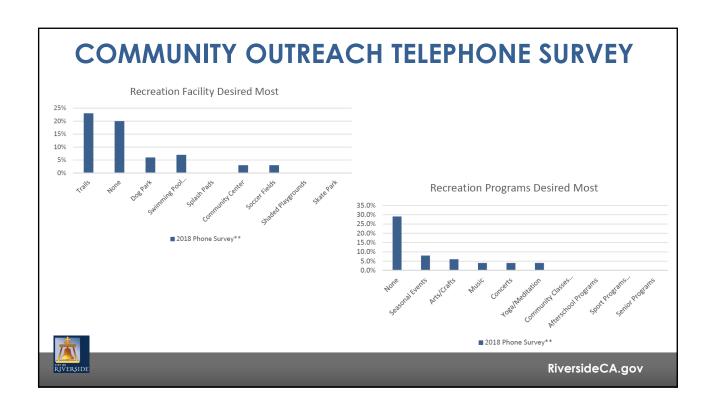
COMMUNITY OUTREACH TELEPHONE SURVEY

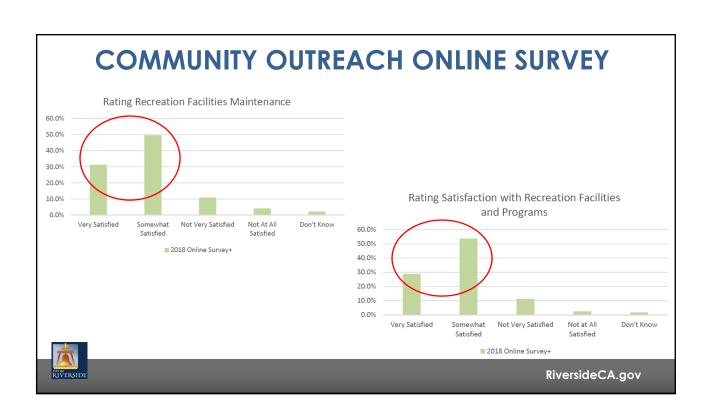
- 1. 300 completed surveys representing over 900 residents;
- 2. Conducted in English and Spanish; and
- 3. 2002 and 2018 data collected and reviewed.

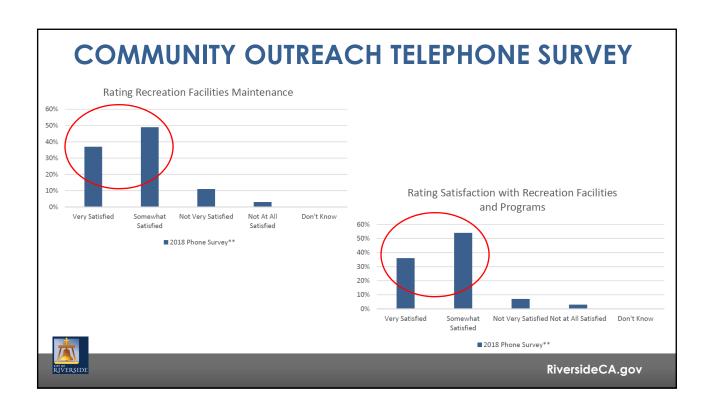


11











NEEDS ANALYSIS HOW MANY ORGANIZED SPORTS FIELDS ARE NEEDED? Total Number of Players Team Size Facility Turnover Facility Inventory Demand Facility Inventory Demand Non-Residents Residents Facility Inventory Demand Residents Residents Surplus / Deficit ReversideCA.gov

acility		Facility Need Ratio - City of Riverside		2018 Needs	Existing City Facilities	Surplus / Deficit (-)	School Facilities Available**	Other Facilities Available*	Total Facilities Available	Total Surplus/ Deficit(-)
Soccer	Organized Adult	1/ 23402	pop.	13.9	13.5	-0.4	6.5	10	30	16.1
	Organized Youth	1/ 17646	pop.	18.5	2.5	-16.0	20.5	12	35	16.5
ootball										
COLDUN	Organized Adult	1/ 66762	pop.	4.9	4	-0.9	4.5	0	8.5	3.6
Baseball										
-	Organized Adult	1/ 28957	pop.	11.3	8.5	-2.8	7	0	15.5	4.2
	Organized Youth	1/ 17842	pop.	18.3	18	-0.3	0.15	1	19.15	0.9
Softball										
	Organized Adult	1/ 9417	pop.	34.6	17.5	-17.1	6.5	1	25	-9.6
	Organized Youth	1/ 53021	pop.	6.1	1	-5.1	0	0	1	-5.1
Rugby		1/ 72413	pop.	4.5	0.5	-4.0	0	0	0.5	-4.0
Swimming (Competition)		1/ 339438	pop.	1.0	2	1.0	5.5	0	7.5	6.5
, within the (c	ompetition	1/ 333430	рор.	1.0	2	1.0	5.5	Ü	7.5	18

		rs are based on ites by the local	These numbers are existing facilities compared to populations of communities that are submitting data. These are not demand numbers but only an average of what people have not what they need.					
	Local Deman	d Calculation	NRPA Existing Facilit	y Benchmark 1	NRPA Existing Facility Benchmark 2 National Standard from 2018 NRPA Report (1 per x population) data			
			National Standard from 2018					
	Riverside Local		NRPA Report (1 per x		based on "more than 2,500"	_		
	Demand (1 per x		population) data based on		(riverside has a population den	sity of		
Sport Assessed	population)	Demand	"all agencies column"	Demand	4,000 / square mile)	Demand		
Soccer								
Large Regulation	23402	13.9	11383	28.6	15746	20.7		
Small Regulation	17646	18.5	6039	54.0	8773	37.1		

1 Large Soccer Field (w/ lights) = \$300,000

Local Riverside Need <u>14 Fields</u> = \$4.2M

National Standard Equivalent <u>21 Fields</u> = \$6.3M

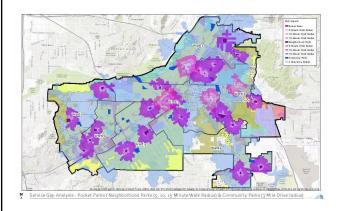
\$2.1 M in expenses over demand

19

RiversideCA.gov

RIVERSIDE

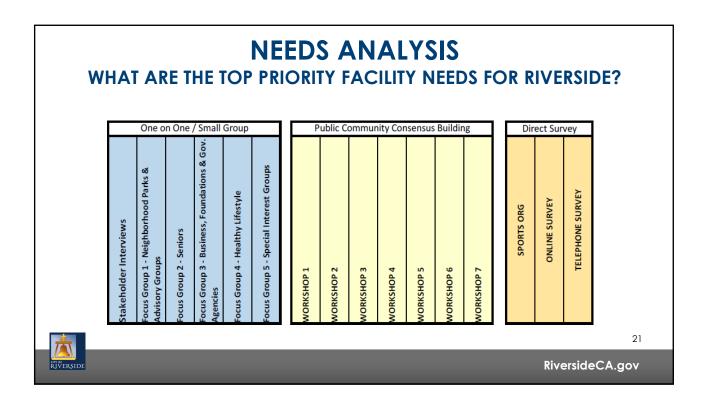
NEEDS ANALYSIS: SERVICE ANALYSIS



- 5 minute walk 15,924 (5.0%) population
- 10 minute walk 39,318 (12.0%) population
- 15 minute walk 66,621 (20.0%) population
- Residents adjacent to Community Parks (measured in a 3 mile radius due to the automobile-centric design and programming) is an estimated 320,746 (98%)
- 8.36 ac. / 1000 population (developed and undeveloped)

20









RECOMMENDATIONS: FACILITY

- Amphitheater
- Dog Park
- •Community Garden
- •Gym / Recreation Center
- •Heated Pool
- Mt. Rubidoux
- •New Aquatic Facility /Pool (West of Arlington)

- •Open Space
- Parking
- Pocket Parks / Linear Parks
- •Santa Ana River Trail
- •Shade Structures
- Sports Complex
- Trails



24

RECOMMENDATIONS: PROGRAM

- •Family / Intergenerational / Parenting Programs
- •Funding for Parks and Facility Maintenance
- •Homeless
- •Schools / Grants / Fundraising / Non-Profits
- Seniors / Senior Center
- Security / Safety / Police
- Social Justice / Social Services
- •Sponsorships / Grants / Fundraising
- Transportation



25

RiversideCA.gov

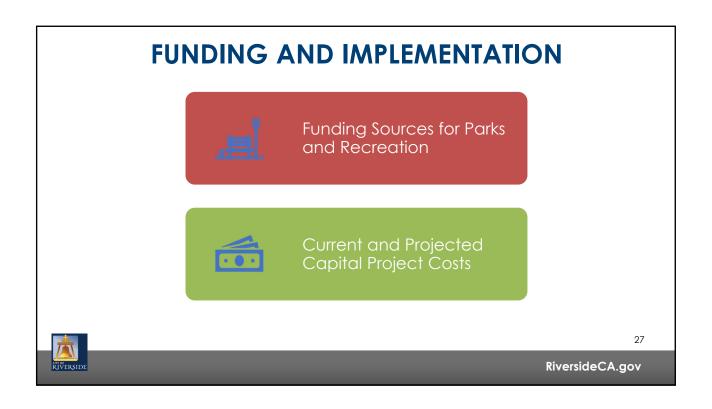
RECOMMENDATIONS

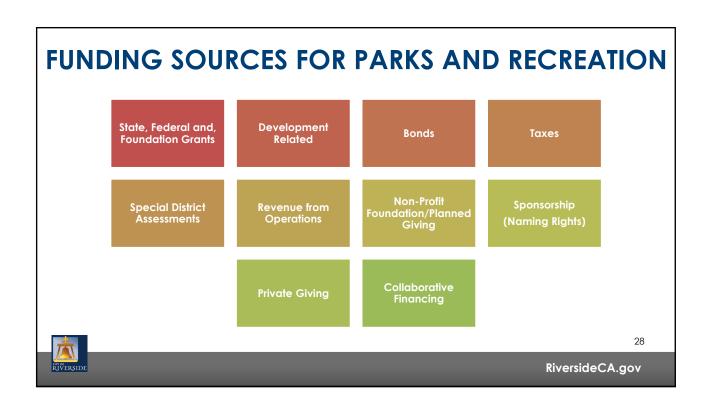


- 1. General Plan Policy Recommendations:
 - a) General Plan—Parks and Recreation Element;
 - b) General Plan—Land Use and Urban Design Element;
 - c) General Plan—Public Facilities and Infrastructure Element; and
 - d) General Plan—Open Space and Conservation Element.



26





CURRENT AND PROJECTED CAPITAL PROJECT COSTS

\$158,331,198 in park specific renovations to developed parkland:

- a) \$74,550,970 in existing facility improvements
- b) \$75,044,228 in anticipated ADA improvements

c) \$8,736,000 in citywide projects





20

RiversideCA.gov

RECOMMENDATION

That the City Council adopt the Park Master Plan.

říverside

30