

FY 2018-2020 TWO-YEAR BUDGET: FY 2019/20 SECOND QUARTER UPDATE

Finance Department

Budget Engagement Commission March 12, 2020

RiversideCA.gov

1

General Fund Overview

| FY 2019/20 Adopted Budget | | | | |
|------------------------------|---------------|--|--|--|
| Revenue & Transfers In | \$279,136,415 | | | |
| Expenditures & Transfers Out | 280,372,427 | | | |
| Surplus/(Deficit) | \$(1,236,012) | | | |

| General Fund Reserves (in millions) | |
|--|----------|
| Emergency Reserves (15%) | \$42.0 M |
| Economic Contingency Reserves (5%) | 14.0 M |
| Budgeted Use of Reserves | 1.2 M |
| Pension Stabilization Reserves | 9.4 M |
| Surplus Reserves | _ |

Quarter 2 Highlights



Revenues 37%



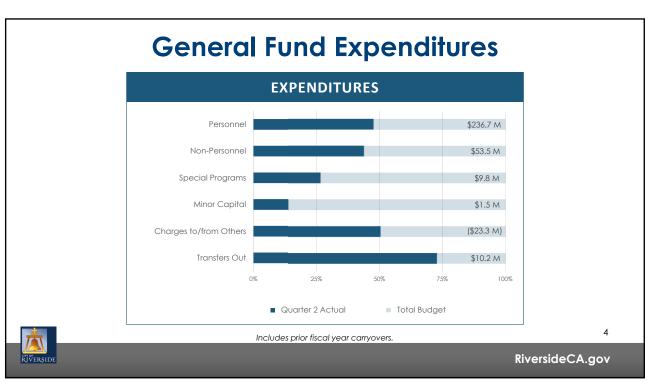
Expenditures 47%



. .

RiversideCA.gov





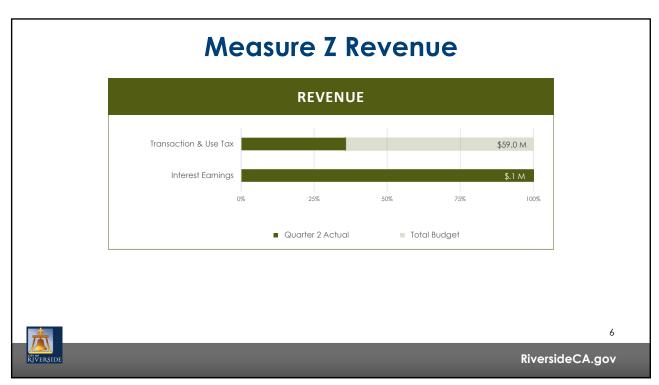
Measure Z Overview

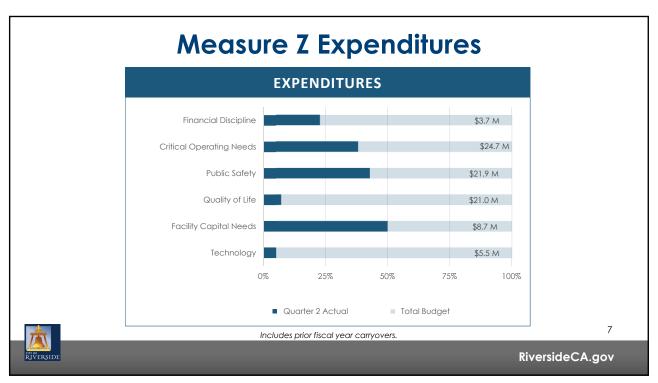
| MEASURE Z SUMMARY | | | | | |
|-------------------------------|-----------------------|-----------------------|-----------------------|---------------------------|--|
| | FY 2016/17 Actuals | FY 2017/18 Actuals | FY 2018/19 Actuals | FY 2019/20 Allocations | |
| Revenue | \$12,606,428 | \$56,222,806 | \$62,692,745 | \$62,300,000 | |
| Spending Allocations | 9,973,447 | 36,134,811 | 61,605,561 | 64,820,389 | |
| Carryovers | | | (20,617,412) | 20,617,412 | |
| Net Change in Fund Balance | 2,632,981 | 20,087,995 | 21,704,596 | (25,104,904) | |
| Fund Balance Reserve | - | - | 5,000,000 | - | |
| Fund Balance | \$2,632,981 | \$22,720,976 | \$39,425,572 | \$16,287,771 | |


RIVERSIDE

RiversideCA.gov

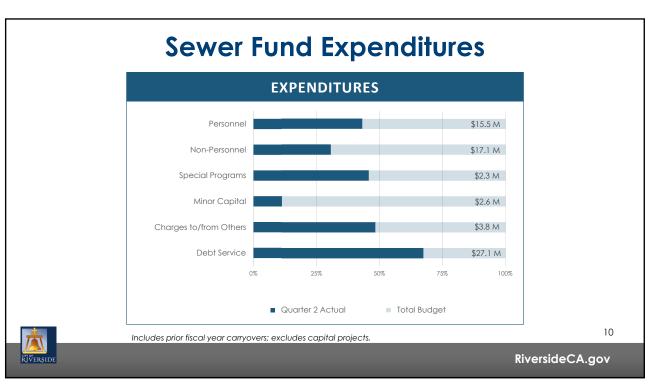
5





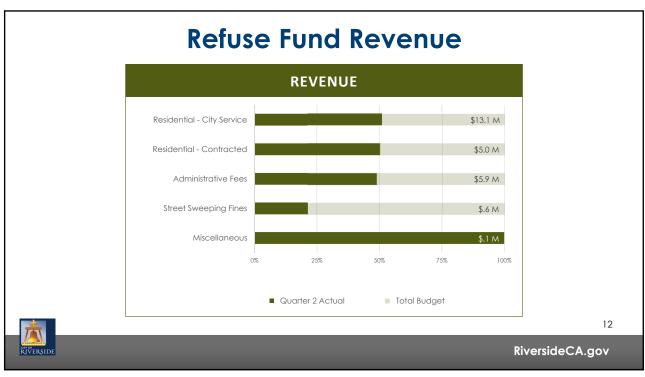


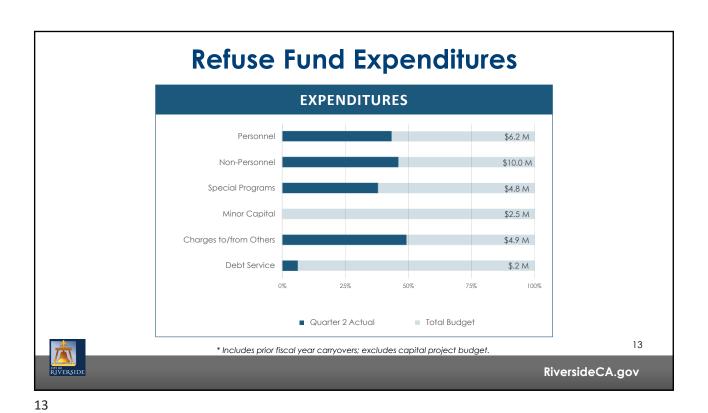




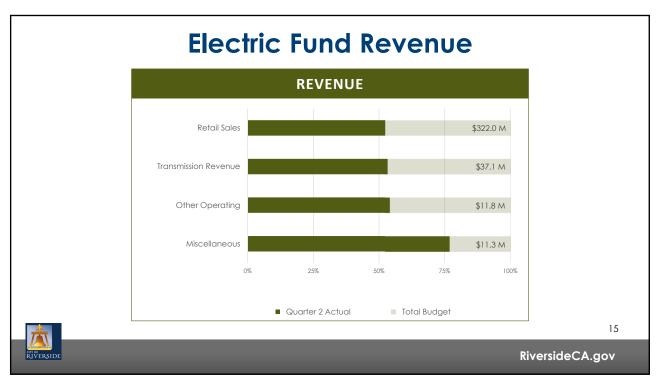
Refuse Fund Overview Quarter 2 Highlights FY 2019/20 Adopted Budget Revenue & Transfers In \$25,441,965 Revenues 50% **Expenditures & Transfers Out** 26,815,371 Surplus/(Deficit) \$(1,373,406) Expenditures 40% **Fund Reserves** Beginning Balance \$8,326,106 Expenditures occur unevenly Estimated Revenues* 25,441,965 throughout the year. **Budgeted Expenditures*** 28,725,073 **Estimated Ending Reserves** \$5,042,998 11 * Includes revenue adjustments and prior fiscal year expenditure carryovers. RiversideCA.gov

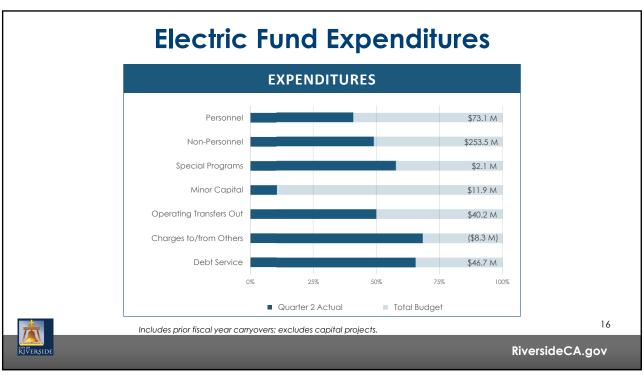
11





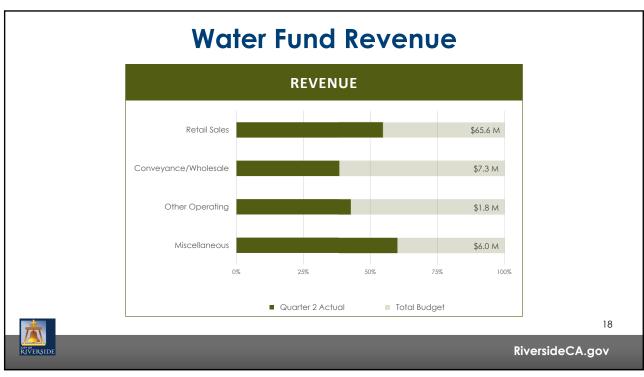
Electric Fund Overview Quarter 2 Highlights FY 2019/20 Adopted Operating Budget Revenue & Transfers In \$382,074,694 **Expenditures & Transfers Out** 404,034,819 Revenues 53% Surplus/(Deficit)* \$(21,960,125) Expenditures 48% Unrestricted, Undesignated Cash Reserves Cash Reserves \$185 M Available Line of Credit \$35 M Expenditures occur unevenly Minimum Reserve Level \$131 M throughout the year. Maximum Reserve Level \$209 M 14 *Strategic drawdown of cash reserves. RiversideCA.gov

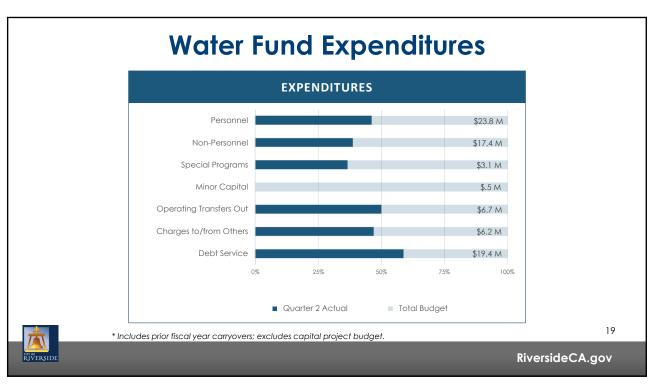




Water Fund Overview Quarter 2 Highlights FY 2019/20 Adopted Operating Budget Revenue & Transfers In \$80,710,703 Revenues 53% Expenditures & Transfers Out 74,840,912 Surplus/(Deficit) \$5,869,791 Expenditures 47% Unrestricted, Undesignated Cash Reserves Cash Reserves \$31 M Available Line of Credit \$25 M Expenditures occur unevenly throughout the year. Minimum Reserve Level \$39 M Maximum Reserve Level \$59 M 17 RiversideCA.gov

17





RECOMMENDATION

That the Budget Engagement Commission receive and provide input on the attached Fiscal Year 2019/20 Second Quarter Financial Report and Measure Z update.



20

RiversideCA.gov