

FY 2021/22 PRELIMINARY BUDGET **OVERVIEW**

Public Works Department

City Council Special Meeting April 19, 2021

RiversideCA.gov

1

DEPARTMENT FUNCTIONS

FTE 331.0

Administration 9.0 FTE



76.0 FTE

- Graffiti
- Removal
- · Sidewalks, Curbs & Gutters
- Pothole Repair
- Traffic Signs
- Trees
- Storm Drain
- Traffic Signals



45.0 FTE

- CIP Design
- Construction
- Contract Mgmt • Environmental Services
- Plan Reviews -Grading &
- Storm Drain Land Survey



Engineer

6.0 FTE

- Design Neighborhood
- Traffic Management
- Traffic Signal Timing · Long Range
- Mobility Planning



Solid Waste Services

59.0 FTE

- Bulky Items
- · C.U.R.E.
- Green Waste
- Illeaal Dumping
- Recyclables
- Solid Waste Street
- Sweeping



Wastewater Services

118.0 FTE

- Disposal
- Collection
- System Maint • Environmental
- Compliance Laboratory
- Maintenance
- Treatment Services



Public Parking

18.0 FTE

- Citation
- Processing • Office/Tenant
- Parking Leases
- Enforcement
- Garages
- Parking Lots
- Parking Meters
- Parking Permits

RiversideCA.gov

RIVERSIDE

DEPARTMENT FUNCTIONS



Riverside's Urban Forestry



Optimizing Traffic Flow & Enhancing Safety



Public Parking System



Permitting, Inspection & Plan Check



Solid Waste Collection & Recycling



Street Maintenance



Sewer System & Wastewater Treatment



Animal Services



Crossing Guards

3

RiversideCA.gov

RIVERSI

3

ALIGNMENT WITH CITY COUNCIL STRATEGIC PRIORITIES

4.1

Environmental Stewardship



- Renewable Resource Usage
- Waste Reduction
- Maximize Biogas Production
- Air Quality Programs
- · Maintain & Conserve Urban Forests

4.2

Sustainably Manage Local Water Resources



- Water Quality, Supply, Efficiency & Reliability
- Storm Water Programs
- Maximize Recycled Water Production

6.1

Transportation



- Parking Ecosystem
- Electric Vehicle Charging Stations
- Grade Separations & Quiet Zone Improvements at Railroad Crossings
- Traffic Improvements
- Bicycle Lane Improvements



Infrastructure



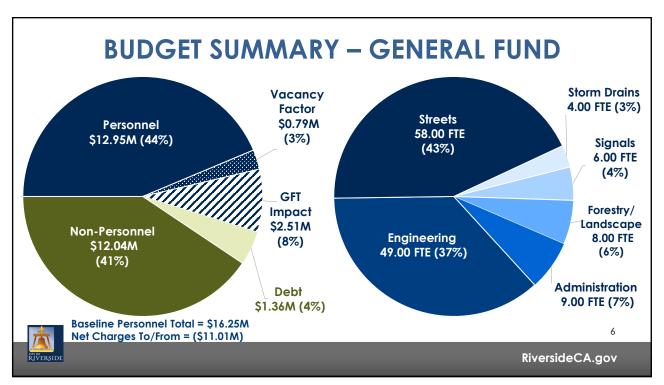
- Pavement Management Plan
- Trees & Landscape Maintenance
- Permitting, Inspection & Plan Checks
- Support Land Development via the One Stop Shop and Build Riverside



RiversideCA.gov



	FY 2021/22 Baseline	Structural Deficit Balanced	Conceptual Contingency Scenario to Operations Regarding Potential Loss of GFT			
Personnel	\$16,252,140	\$16,252,140	\$16,252,140			
Non-Personnel	12,040,760	12,040,760	Conceptual 12,040,760 Contingency 1,359,020 Contingency (11,010,727) Scenario (11,010,727)			
Debt	1,359,020	1,359,020	Conception of 1,359,020			
Net Charges To/From*	(11,010,727)	(11,010,727)	Continuatio (11,010,727)			
Balancing Measure	-	(785,296)	(3,298,240)			
TOTAL BUDGET	\$18,641,193	\$17,855,897	\$15,342,953			
% Adjustment (Balancing Measure)		4.2%	17.7%			
* Charges To another department and/or fund 5						



MEASURE Z SUPPORT

Spending Items		2019/20	2020/21	2021/22	TOTAL
Streets & Roads Rehabilitation	Base	\$2.875M	\$2.875M	\$2.875M	\$8.625M
	Supplemental	\$3.5M	\$3.5M	\$3.5M	\$10.5M
	Supplemental	\$1.5M	\$1.5M	\$1.5M	\$4.5M
				Total	\$23.625
Tree Trimming	Base	\$1M	\$1M	\$1M	\$3M

(1) Pending City Council Approval.

- Annual Measure Z funding helps support:
 - Streets and road rehabilitation in order to improve the City's Pavement Condition Index
 - Tree trimming contract to maintain City's grid trimming cycle

7

RiversideCA.gov

RIVERSI

7

GENERAL FUND BUDGET: ADDRESSING THE STRUCTURAL DEFICIT

- Impact: 4.2% of total department budget
- Impact to Alignment with Strategic Priorities
 - Delay engineering & design for paving, grade separations, & Quiet Zones
 outsource some engineering services which may increase project costs
 - Reduce our capacity to apply for grant funding
 - Incur longer turnaround times for plan check & traffic impact analysis reviews
 - Increase in response time by several days to 311 Call Center service requests- PW received 79,730 in 2019 and 85,399 in 2020
 - Impact services related to graffiti removal, pothole repairs, permit
 corrections, debris removal, & deployment of traffic calming devices

8

RiversideCA.gov



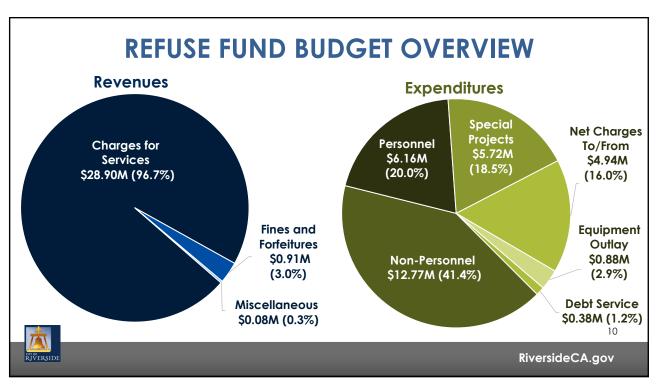
GENERAL FUND BUDGET: CONCEPTUAL CONTINGENCY SCENARIO

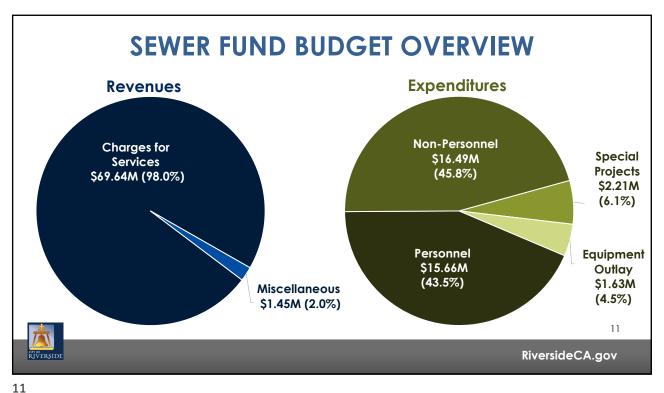
- Potential impact: 17.7% of total department budget
- · Impact to Alignment with Strategic Priorities
 - Change Tree Trimming Grid Cycle from 6 years to 8 years
 - Reduce maintenance frequency to 6 weeks with all Landscape Maintenance contracts
 - Increase contracted services (One Stop Shop)
 - Diminished capability to design & deploy special projects including traffic calming, signal modifications & striping adjustments
 - Reduce Animal Services field responses or shift to the County of Riverside
 - Reduce/eliminate # of schools included in the Crossing Guards Services contract
 - Lessen After-Hours response for graffiti removal, accident clean-up & branch removal

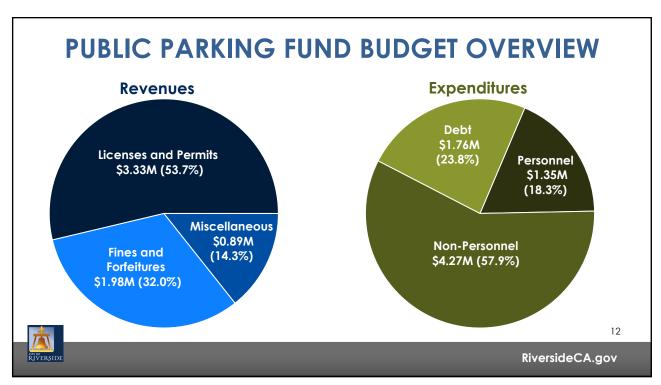


RiversideCA.gov

9







CAPITAL IMPROVEMENT PLAN



Transportation

- Measure Z Pavement Rehab \$4.4M
- Road Maintenance & Rehab \$6.4M



Traffic

 Traffic Signal Pole Replacement \$750,000



Wastewater

- MBR Processing Facility Rehab \$1.5M
- Digester No. 5 Rehab \$2.8M
- Collections Magnolia Forcemain Rehab \$8.5M



Storm Drain

Northside Master
 Drain Study \$160,000

13

RiversideCA.gov

ŘÍVERSIDE

13

PRIORITY BASED BUDGETING INSIGHTS

- 1. Renewable Resource Management
 - Lead with Innovation & Technology to cut operational expenses at the WQCP & achieve energy independence
 - Coordination with RPU on Water & Energy partnership opportunities
- 2. Public Parking Ecosystem Sustainability Plan
 - Implement Parking Management Strategies & Demand Responsive Rates
 - Declare certain City-owned properties as surplus
- 3. Landscape Maintenance & Tree Trimming Contracts
 - Issue an RFP for FY 2021/22 to consolidate PW and Parks & Rec
 contracts to improve pricing

14

RiversideCA.gov

RIVERSIDE