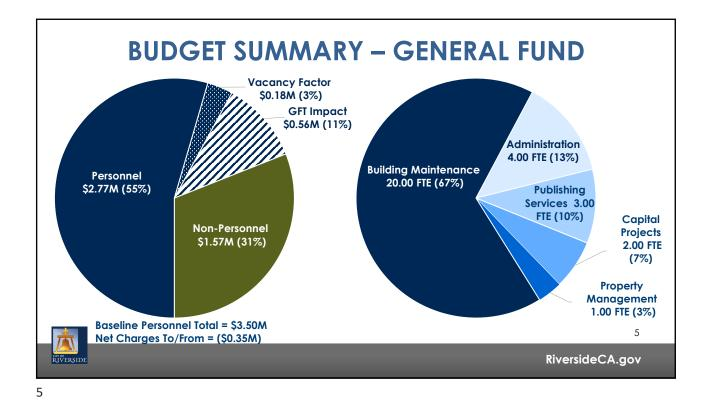


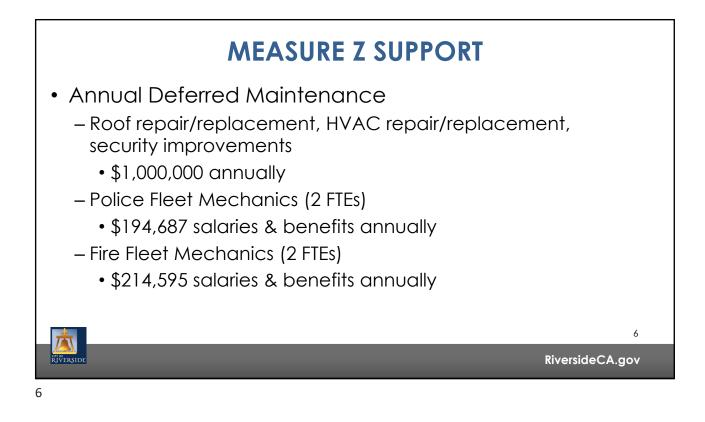


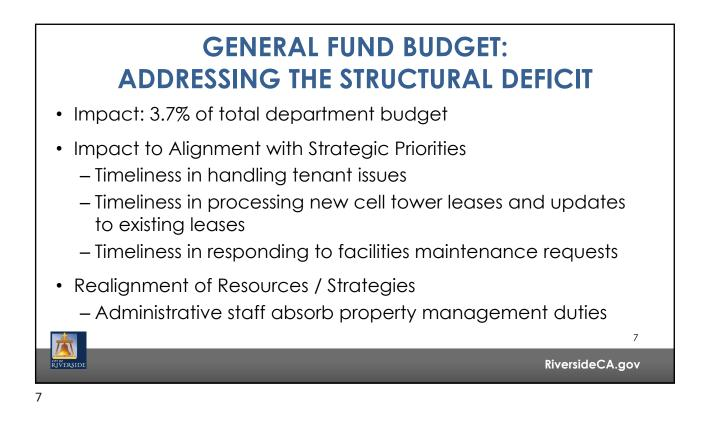


-	٠
-	c
-	,

	FY 2021/22 Baseline	Structural Deficit Balanced	Conceptual Contingency Scenario to Operations Regarding Potential Loss of GFT
Personnel	\$3,502,926	\$3,502,926	\$3,502,926
Non-Personnel	1,573,010	1,573,010	1,573,010
Net Charges To/From*	(347,629)	(347,629)	Conceptual Contingency (347,629) Contingency (735,867) Scenario (735,867)
Balancing Measure	-	(175,207)	Continge ONL (735,867)
TOTAL BUDGET	\$4,728,307	\$4,553,100	scene \$3,992,440
% Adjustment (Balancing Measure		3.7%	15.6%
* Charges To another department	and/or fund		4







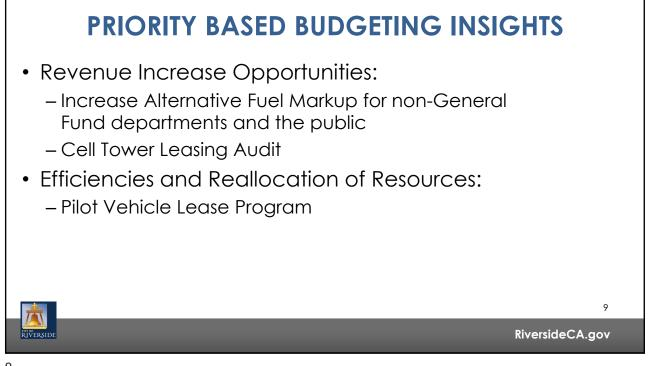


- Significant delays to facilities maintenance
- Delays in completing capital projects
- Significant delays in addressing tenant issues



RiversideCA.gov

8



	١	

Category	Projects	Funding Source	Funded
Airport	Airport Improvements (Taxiway/Runway Rehabilitation, Emergency Generator, Signage)	Airport/Federal & State Grants	\$ 1,442,122
Major Capital	Police Headquarters, Museum Renovation/Expansion, Cheech Renovation, Eastside Library Design	Measure Z & State Grants	\$ 59,595,953
Minor Capital	Central Garage Improvements, Fire Station Improvements (dormitories, apparatus bay expansion, exhaust system)	Measure Z & State and Federal Grants	\$ 2,906,973
Annual Deferred Maintenance	Roof Repair/Replacement, HVAC Repair/Replacement, Security Improvements	Measure Z	\$ 1,000,000
Unfunded Needs	Improvements and maintenance at City owned facilities including Harada House/Robinson House, Convention Center, Fox Theater, Municipal Auditorium, Magnolia Shopping Center. Approximate need: \$178 million	TBD	\$ 0
			10