

FISCAL YEAR 2020/21 THIRD QUARTER FINANCIAL UPDATE

Finance Department

Budget Engagement Commission June 10, 2021

RiversideCA.gov

1

GENERAL FUND OVERVIEW

	FY 2020/21 Adopted Budget	FY 2020/21 Year-to-Date Actuals
Revenue & Transfers In	\$271,400,277	\$190,239,414
Expenditures & Transfers Out	271,400,277	184,851,366
Surplus/(Deficit)	\$ -	\$5,388,048

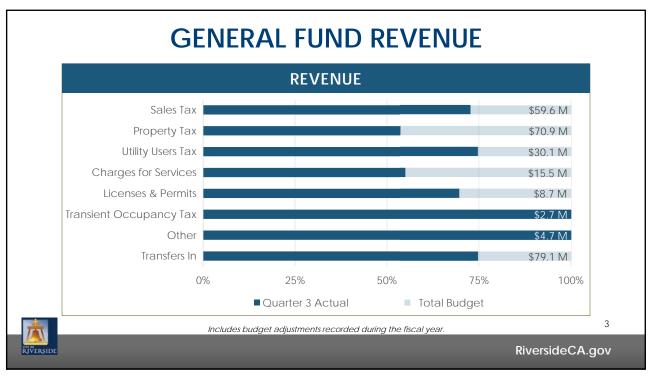
General Fund Reserves at June 30, 2020 (in millions)

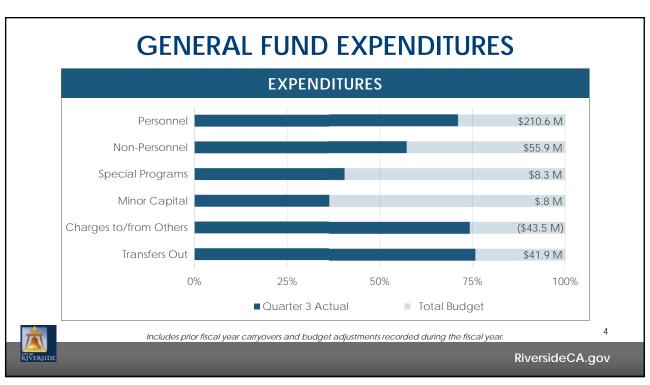
Emergency Reserves (15%) \$42.0 M
Economic Contingency Reserves (5%) 14.0 M
Surplus Reserves* 15.6M
Pension Stabilization Reserves 9.4 M



* Per Council direction on January 19, 2021, surplus reserves have been set aside to address future fiscal uncertainties

RiversideCA.gov





MEASURE Z OVERVIEW

MEASURE Z SUMMARY						
	FY 2016/17 Actuals	FY 2017/18 Actuals	FY 2018/19 Actuals	FY 2019/20 Actuals	FY 2020/21 Projected	
Revenue	\$12,606,428	\$56,237,202	\$62,816,128	\$63,135,477	\$64,361,000	
Expenditures / Allocations	(9,973,447)	(36,134,811)	(40,988,149)	(50,063,853)	(67,641,582)	
(Unexpended) / Carryovers	-	-	-	-	(28,108,120)	
Net Change in Reserves	\$2,632,981	\$20,102,391	\$21,827,979	\$13,071,624	(\$31,388,702)	
Policy Reserve Set Aside	-	-	(5,000,000)	-	-	
Reserves	\$2,632,981	\$22,735,372	\$39,563,351	\$52,634,975	\$21,246,273	

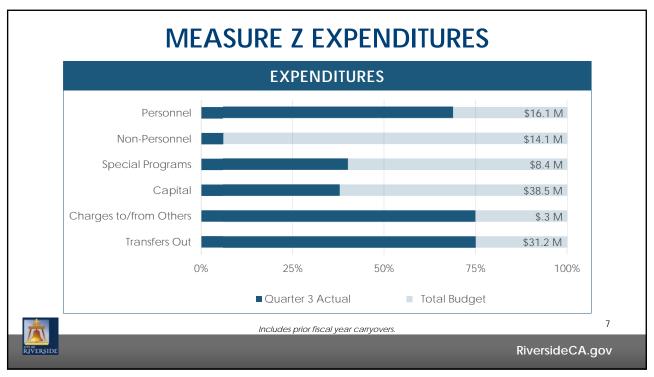
RIVERSIDE

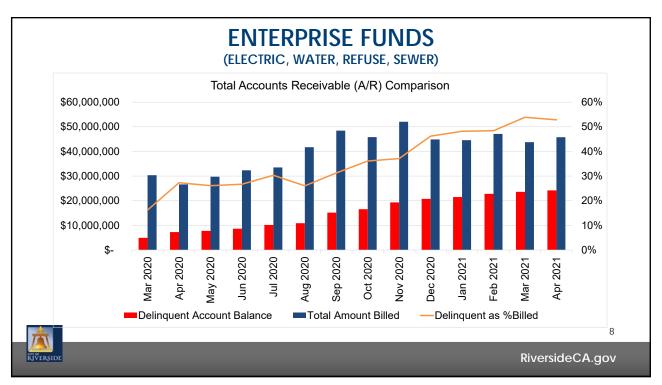
Excludes Transfers-In between Measure Z Capital and Operating Funds

RiversideCA.gov

5

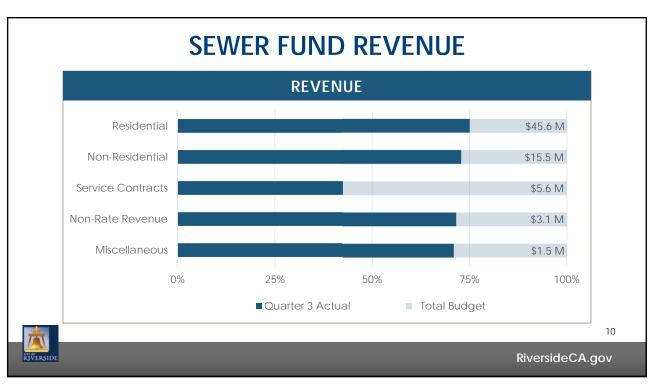
REVENUE Transaction & Use Tax Interest Earnings 0% 25% 50% 75% 100% Quarter 3 Actual Total Budget

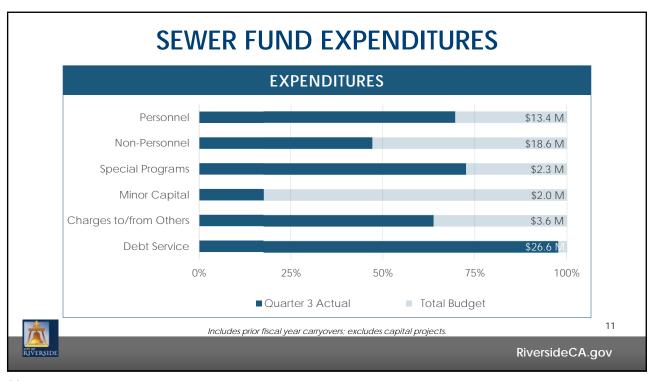




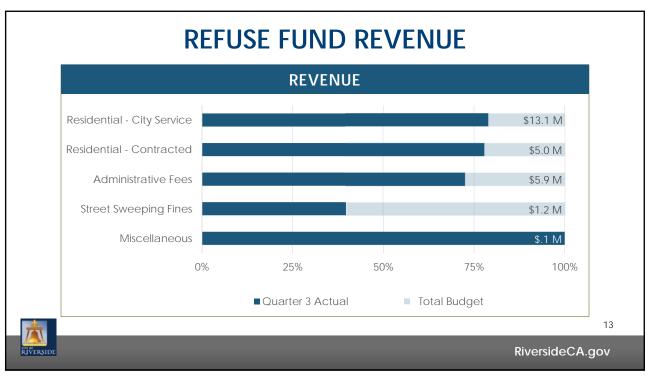
SEWER FUND OVERVIEW FY 2020/21 FY 2020/21 **Operating Adopted** Year-to-Date Budget Actuals \$71,210,352 Revenue & Transfers In \$51,121,864 **Expenditures & Transfers Out** 48,497,036 63,561,324 Surplus/(Deficit) \$7,649,028 \$2,624,828 **Fund Reserves** Beginning Balance \$96,713,636 **Estimated Revenues** 71,210,352 Budgeted Expenditures* 99,522,465 **Estimated Ending Reserves** \$68,401,523 * Includes \$14 million of planned capital projects, and prior fiscal year carryovers. RiversideCA.gov

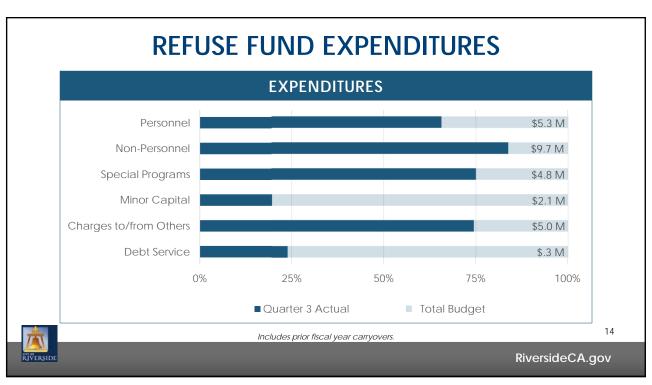
9





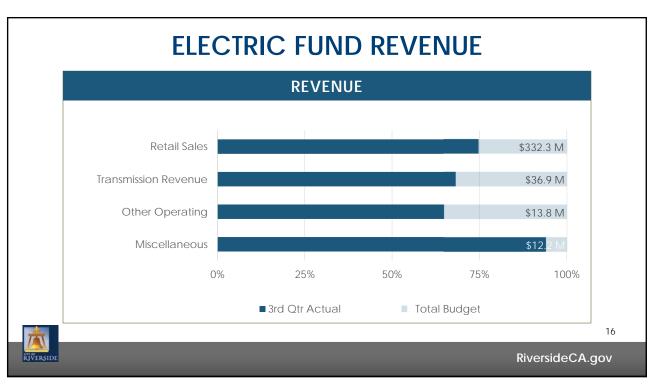
REFUSE FUND OVERVIEW FY 2020/21 FY 2020/21 Operating Year-to-Date Adopted Budget Actuals \$25,222,325 \$19,075,662 Revenue & Transfers In **Expenditures & Transfers Out** 26,649,412 19,382,447 Surplus/(Deficit) \$(1,427,087) \$(306,785) Fund Reserves Beginning Balance \$7,607,955 Estimated Revenues* 25,222,325 **Budgeted Expenditures*** 27,197,949 **Estimated Ending Reserves** \$5,632,331 12 * Includes revenue adjustments and prior fiscal year expenditure carryovers. RiversideCA.gov

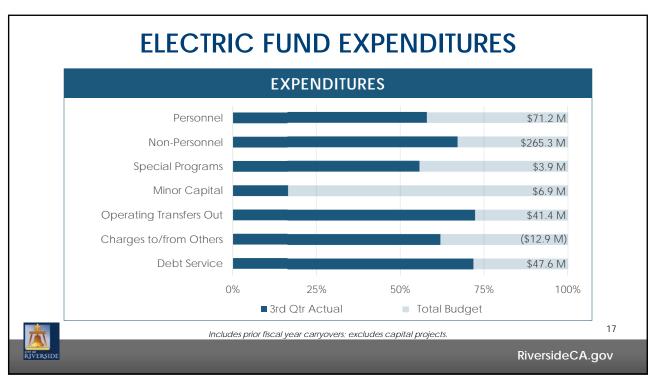


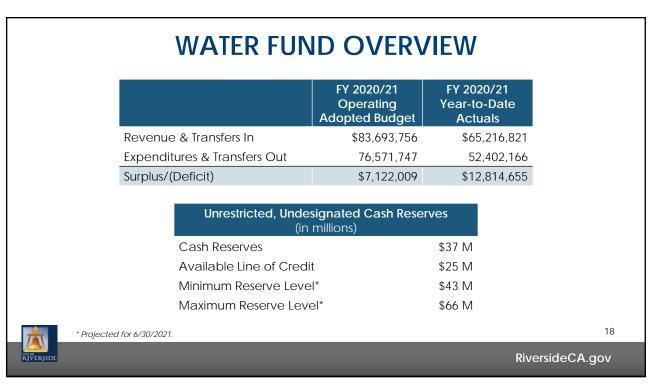


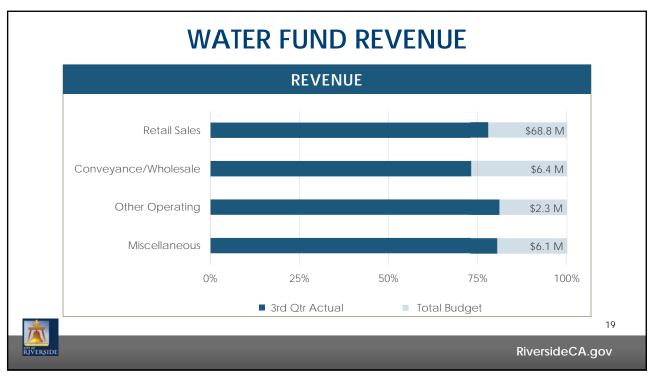
ELECTRIC FUND OVERVIEW FY 2020/21 FY 2020/21 Year-to-Date Operating Adopted Budget Actuals \$395,239,794 \$294,177,236 Revenue & Transfers In **Expenditures & Transfers Out** 411,572,710 278,748,850 Surplus/(Deficit)* \$(16,332,916) \$15,428,386 **Unrestricted, Undesignated Cash Reserves** (in millions) Cash Reserves \$192 M Available Line of Credit \$35 M Minimum Reserve Level** \$148 M Maximum Reserve Level** \$231 M *Strategic drawdown of cash reserves. ** Projected for 6/30/2021 15 RiversideCA.gov

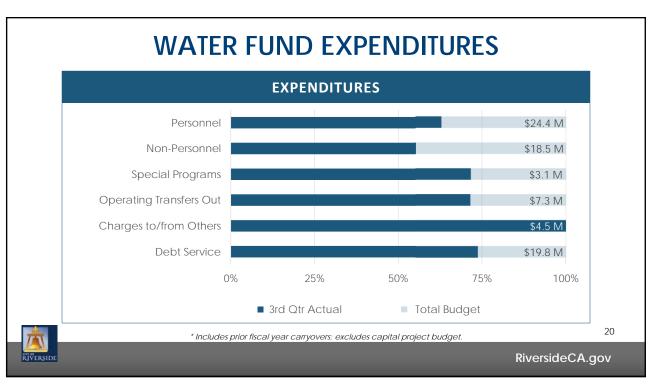
15











RECOMMENDATIONS

That the Budget Engagement Commission Receive and provide input on the Fiscal Year 2020/21 Third Quarter financial update.



21

RiversideCA.gov