

ARPA Proposed Expenditure Plan

City Manager's Office

City Council
October 5, 2021

RiversideCA.gov

1

AMERICAN RESCUE PLAN ACT **Federal** Coronavirus Required First Allocation **Funding** Local Fiscal Reporting June 2021: Recovery \$36,767,594 **Interim Report** American **Funds** August 31, 2021 Rescue Plan Act (ARPA) **Quarterly Project** Second Established the and Expenditure City's Total Allocation Coronavirus Local Report Fiscal Recovery Fund Allocation June 2022: (CSFRF) that provides \$73,535,189 **Annual Project and** resources to support \$36,767,594 communities that are **Expenditure Report** struggling with impacts of COVID-19 RiversideCA.gov

FISCAL RECOVERY FUNDS

- To respond to the public health emergency or its negative impacts, including assistance to households, small businesses, and nonprofits, or aid to impacted industries such as tourism, travel, and hospitality;
- To respond to workers performing essential work during the Covid-19 public health emergency by providing premium pay to eligible workers;
- For the provision of government services to the extent of the reduction in revenue due to the Covid-19 public health emergency relative to revenues collected in the most recent full fiscal year prior to the emergency; and
- To make necessary investments in water, sewer, or broadband infrastructure.

3

RiversideCA.gov

ŘÍVERSIDE

3

EXPENDITURE CATEGORIES

- Public health
- Negative Economic Impacts
- Services to Disproportionately Impacted Communities
- Premium Pay
- Infrastructure
- Revenue Replacement
- Administrative



4

RiversideCA.gov

ARPA TIMELINE FOR FUNDING EXPENDITURES

- Funds must be expended between March 3, 2021 and December 31, 2024
- Funds must be obligated by December 31, 2024 and fully expended by December 31, 2026



5

RiversideCA.gov

5

FISCAL RECOVERY FUNDS

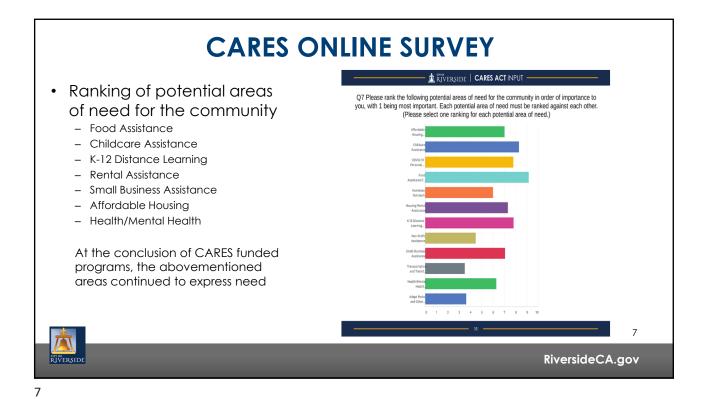
- Persisting needs include:
 - Food insecurity
 - Support to businesses and non-profits
 - Childcare Support
 - Mitigation and Prevention
 - Educational disparities
 - Mental health support

- Expenditure Categories:
 - Public health
 - Negative Economic Impacts
 - Services to
 Disproportionately
 Impacted Communities
 - Premium Pay
 - Infrastructure
 - Revenue Replacement
 - Administrative



RiversideCA.gov





EXPENDITURE CATEGORY RECOMMENDATION IS BASED UPON:

- Insights from the community input received from the CARES Act survey
- Lessons learned from CARES Act funded services
- Departments' familiarity with services that will serve disproportionately impacted communities
- Guidance by the approved Riverside Road to Recovery and the Riverside 2025 Strategic Plan
- Address needs that persist in the community as well as identified needs that were not covered by CARES Act funding and are eligible uses under ARPA

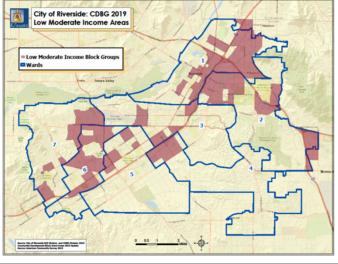


8

RiversideCA.gov

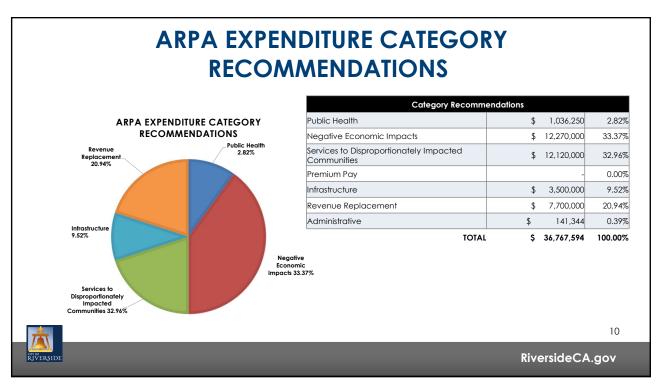
CDBG QUALIFYING CENSUS TRACT & OTHER DATA CDBG Qualifying City of Riverside: CDBG 2019 Low Moderate Income Areas Census Tract (QCT) Information

• Geographic System (GIS)



RiversideCA.gov

9



PUBLIC HEALTH

Program/Project Name	Expenditure Category	Funding Request Amount	Ward	Riverside 2025 Strategic Plan Goal
Vaccination Site	1: Public Health 1.1 Vaccination	\$ 11,250.00	Citywide	2.6
Mental Health Support	1: Public Health 1.10 Mental Health Services	\$ 450,000.00	Citywide	2.4
Enhanced Sanitization Services	1: Public Health 1.4 Prevention in Congregate Settings	\$ 575,000.00	Citywide	2.6

Expenditure Category 1. Total \$ 1,036,250.00



RiversideCA.gov

11

11

NEGATIVE ECONOMIC IMPACTS

Program/Project Name	Expenditure Category	F	unding Request Amount	Ward	Riverside 2025 Strategic Plan Goal
Riverside Small and Micro-Business Grant	2: Negative Economic Impacts 2.9 Small Business Economic Assistance	\$	7,000,000.00	Citywide	3.4
Senior Food Delivery	2: Negative Economic Impacts 2.1 Household Assistance: Food Programs	\$	130,000.00	Citywide	2.5
Food Rescue & Food Waste Prevention	2: Negative Economic Impacts 2.1 Household Assistance: Food Programs	\$	350,000.00	Citywide	4.4
Community Food Services for Seniors and Teens	2: Negative Economic Impacts 2.1 Household Assistance: Food Programs	\$	2,000,000.00	Citywide	2.4
Nonprofit Development Program	2: Negative Economic Impacts 2.10 Aid to Nonprofit Organizations	\$	240,000.00	Citywide	3.4
Nonprofit Grant Support	2: Negative Economic Impacts 2.10 Aid to Nonprofit Organizations	\$	2,000,000.00	Citywide	3.4
Essential Agriculture Workforce Development and Job Skills Training Scholarships & Workforce Programming Support	2: Negative Economic Impacts 2.7 Job Training Assistance	\$	550,000.00	Citywide	3.2

Expenditure Category 2. Total \$ 12,270,000.00

12

RiversideCA.gov



SERVICES TO DISPROPORTIONATELY IMPACTED COMMUNITIES

Program/Project Name	Expenditure Category	Funding Request Amount	Ward	Riverside 2025 Strategic Plan Goal
At-Risk Teen Wellness Classes	3: Services to Disproportionately Impacted Communities 3.13 Social Determinants of Health: Other	\$ 240,000.00	Citywide	1.5
Educational, and Health Promoting Recreationa and Active Living Programs Scholarships	3: Services to Disproportionately Impacted Communities 3.13 Social Determinants of Health: Other	\$ 1,050,000.00	Citywide	1.5
Santa Ana River Clean Up and Improvements	3: Services to Disproportionately Impacted Communities 3.13 Social Determinants of Health: Other	\$ 1,000,000.00	Citywide	2.4
Bordwell Park	3: Services to Disproportionately Impacted Communities 3.13 Social Determinants of Health: Other	\$ 5,000,000.00	2	1.3
Project Bridge Program	3: Services to Disproportionately Impacted Communities 3.16 Social Determinants of Health: Community Violence Intervention	\$ 1,000,000.00	Citywide	1.5
Safe at Your Library	3: Services to Disproportionately Impacted Communities 3.5 Education Assistance: Other	\$ 185,000.00	Citywide	1.5
Sparking Knowledge Retention Program	3: Services to Disproportionately Impacted Communities 3.5 Education Assistance: Other	\$ 500,000.00	Citywide	1.5
Your Library in Your Neighborhood	3: Services to Disproportionately Impacted Communities 3.5 Education Assistance: Other	\$ 345,000.00	Citywide	1.5
El Dorado Park Development	3: Services to Disproportionately Impacted Communities 3.13 Social Determinants of Health: Other	\$ 1,800,000.00	6	1.3
Childcare Support	3: Services to Disproportionately Impacted Communities 3.6 Healthy Childhood Environments: Childcare	\$ 1,000,000.00	Citywide	1.5

Expenditure Category 3. Total \$

12,120,000.00

13

RiversideCA.gov

13

INFRASTRUCTURE

Program/Project Name	Expenditure Category	Funding Request Amount	Ward	Riverside 2025 Strategic Plan Goal
Career Connection Program	5: Infrastructure 5.15 Drinking Water: Other water infrastructure	\$ 1,000,000.00	Citywide	1.5
Parkway Community Gardens	5: Infrastructure 5.6 Clean Water: Stormwater	\$ 500,000.00	Citywide	4.2
Broadband Grants	5: Infrastructure 5.17 Broadband: Other projects	\$ 2,000,000.00	Citywide	6.3

Expenditure Category 5. Total \$ 3,500,000.00

KIVERSIDE

14

RiversideCA.gov

REVENUE REPLACEMENT

Program/Project Name	Expenditure Category	Funding Request Amount	Ward	Riverside 2025 Strategic Plan Goal
Response Costs	6: Revenue Replacement	\$ 2,500,000.00	Citywide	5.4
Revenue Replacement	6: Revenue Replacement	\$ 3,900,000.00	Citywide	5.4
Restoring Lost Revenue in the Parking Fund	6: Revenue Replacement	\$ 1,300,000.00	Citywide	5.4

Expenditure Category 6. Total \$ 7,700,000.00



RiversideCA.gov

15

15

ADMINISTRATIVE

Program/Project Name	Expenditure Category	Funding Request Amount	Ward	Riverside 2025 Strategic Plan Goal
Community Engagement Software Platform	7: Administrative 7.2 Evaluation and Data Analysis	\$ 21,344.00	Citywide	5.2
Consultant ARPA	7: Administrative 7.2 Evaluation and Data Analysis	\$ 120,000.00	Citywide	5.4

Expenditure Category 7. Total \$ 141,344.00



RiversideCA.gov

16

RECOMMENDATION

That the City Council review and provide input on the proposed Expenditure Plan for the American Rescue Plan Act.



17

RiversideCA.gov