

RATE FUNDED CAPITAL IMPROVEMENT PLAN

Riverside Public Utilities

Board of Public Utilities August 14, 2023

RiversideCA.gov

BACKGROUND

- 1. On June 12, 2023, the Board approved a recommendation to the City Council to conceptually approve both the Water and Electric Five-Year Rate plans.
- 2. Board Members asked for an update on what capital projects have been completed since the 2018 rate increase plans and advise the planned capital investments to be funded by the currently proposed for the Electric and Water Utility Five-Year Rate Plan Proposal



2

PROPOSED RESIDENTIAL 5 YEAR ELECTRIC RATE PLAN

WATER: \$0.15 Per Day

4

ELECTRIC: \$0.21 Per Day



REFUSE:

FUNDING OUR

FUTURE

+ \$0.09 Per Day

\$0.45 Per Day

\$13.50 Per Month



Average rate increase per year for 5 years

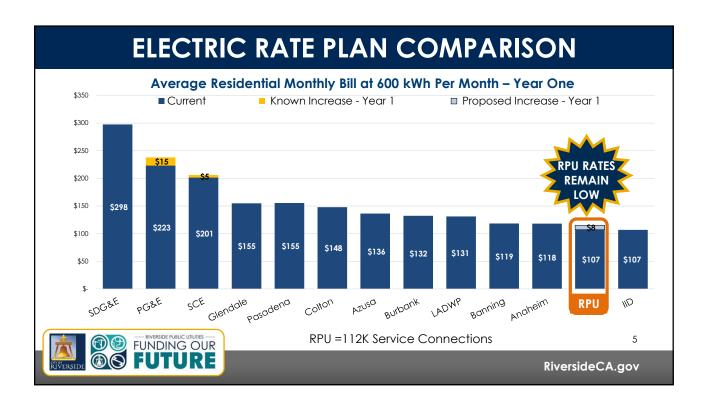
3

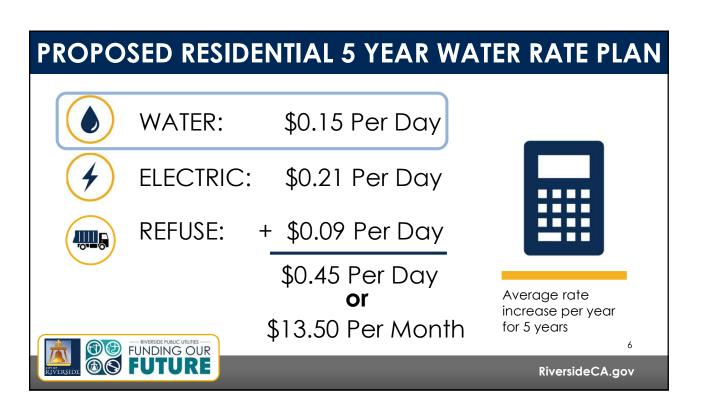
RiversideCA.gov

PROPOSED ELECTRIC 5-YEAR RATE PLAN

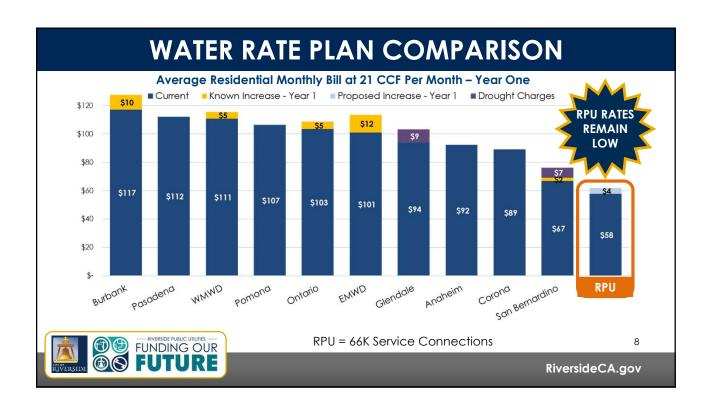
Customer Class	Customers	Year 1 % Increase	Year 2 % Increase	Year 3 % Increase	Year 4 % Increase	Year 5 % Increase	Compound Annual Growth Rate
Residential (3 Tiers)	99,718	7.1%	7.1%	7.0%	2.3%	2.4%	28.5%
Commercial Flat (2 Tiers)	11,015	2.5%	2.8%	3.0%	3.0%	2.9%	15.1%
Commercial Demand (2 Tiers)	988	0.0%	0.0%	0.0%	0.0%	0.0%	0.0%
Industrial TOU (3 periods)	622	5.9%	6.6%	6.3%	4.3%	4.3%	30.5%

FUNDING OUR FUTURE





Customer Class	Customers	Year 1 % Increase	Year 2 % Increase	Year 3 % Increase	Year 4 % Increase	Year 5 % Increase	Compounded Annual Growth Rate
ingle Family Residential 3 tiers per class)	58,731	5.7%	6.6%	6.6%	6.7%	6.6%	36.7%
Multi Family Residential 2 tiers per class)	1,145	4.6%	6.6%	6.6%	6.7%	6.6%	35.2%
Commercial/Industrial	5,137	8.6%	6.0%	6.1%	6.3%	6.0%	37.6%
andscape	500	13.6%	5.9%	5.8%	6.1%	5.8%	43.0%
City Interruptible/	530	5.8%	6.3%	6.0%	5.8%	6.3%	34.1%
Agriculture up to 3 tiers per class)	224	1.8%	6.4%	6.5%	6.4%	6.5%	30.7%
liverside Water Co. rigators (3 tiers per class)	24	19.3%	7.1%	7.0%	7.2%	6.9%	56.7%
emporary Service	72	12.0%	7.0%	6.9%	7.1%	7.0%	46.8%



CAPITAL IMPROVEMENT PROGRAM (CIP)

- 1. Multi-year financial plan
 - a. For the repair, replacement, and/or construction of municipal facilities and infrastructure.
 - b. Strategically identifies both funded and unfunded capital improvement projects over a period of five years.

2. Definition

- a. Long-term investment of funds to improve, repair, or replace an existing capital asset and/or construct or acquire a new capital asset.
- b. A capital project is a City resource, infrastructure and/or property with a value of at least \$20,000 and initial useful life of at least 10 years.



9

RiversideCA.gov

RPU'S 10-YEAR CIP

On January 18, 2018, the City Council Conducted a joint workshop with the Board and approved to conceptually approve the electric and water utility five-year rate proposal 2018-2022 utilizing the Utility 2.0 Strategic Plan Modified Option 1 for electric and water utility infrastructure improvements over the **next 10 years**, with rates approximately 35% lower than the original five-year rate proposal based on Option 3 infrastructure improvements, with yearly review by the City Council.



10

RPU'S 10-YEAR CIP

RPU prepares two-year Operating and five-year Capital Budgets, which serve as RPU's revenue and expenditure plan. These budgets are prepared in accordance with existing City, Board, and City Council policies, procedures, and guidelines.

RPUs budget and corresponding CIP investments from the 2018 10-year CIP program, have been approved by Board and City Council:

City Council Date	Budget Fiscal Years	CIP Fiscal Years		
6/18/2019	2019 – 2020 (amended)	2019 - 2024		
6/16/2020	2020 – 2021	2020 -2021		
6/22/2021	2021 -2022	2021 - 2022		
6/21/2022	2022 - 2024	2022 -2024		



11

RiversideCA.gov

ELECTRIC CIP

The Electric Plan rate increases support investment in the electric system. The following is a summary of the 2018 investment plan, the 2018-2023 expenses, and the projects to be funded by the currently proposed for the Electric Utility Five-Year Rate Plan.

Project Category	10 Year Plan (2018-2028)	Budgeted (2018-2023)	Expenditures 2018-2023	5 Year Plan (2024-2028)
1. Overhead Projects	\$89,208,000	\$30,428,289	\$10,895,370	\$48,947,000
2. Underground Projects	\$139,326,000	\$29,966,569	\$18,973,956	\$75,125,000
3. Substation Projects	\$88,100,000	\$30,448,024	\$38,021,033	\$69,683,000*
4. System Automation	\$96,574,000	\$45,189,662	\$26,110,384	\$83,162,000
5. Recurring Projects	\$115,037,000	\$94,902,173	\$72,273,033	\$38,582,000
Total:	\$528,245,000	\$230,934,717	\$166,273,776	\$315,499,000
Rate Increase:	3%			5%

*+/- \$40 million Hunter Substation will be funded with carryovers and/or using a portion of \$69,683,000 Substation Project funding in the 2023 5-Year Rate Plan. No additional CIP in the proposed five-year Electric Rate Plan.



12

COMPLETED AND PLANNED - ELECTRIC

- 1. Overhead Projects: \$89,208,000 10-Year Investment (FY 2018-2028)
- 3,080 poles and related equipment replacements
- 600 overhead switches replacements
- 1,270 street light retrofits
- Convert 29 4kV circuits to 12kV in 6 years

Completed:

811 streetlights replaced 900 poles and related equipment replaced 1,540 poles and related equipment 200 overhead switches replaced

10 circuits converted to 12kV

Planned:

376 street light retrofits

400 overhead switch replacements

15 voltage conversions (4kV to 12kV)



13

RiversideCA.gov

ELECTRIC PROJECTS COMPLETED 2018-2023

Pole Replacement City Wide

Completed 2022

Replacing poles ensures we maintain reliable service, maintain safety for workers and the public, and meet compliance obligations.







Overhead Distribution Transformer Replacement City Wide

Ensuring reliable power to customers





15

RiversideCA.gov

COMPLETED AND PLANNED- ELECTRIC

- 2. Underground Projects: \$139,326,000 10-Year Investment (FY 2018-2028)
- 62 miles of cable replacement
- 262 vault replacements
- 116 switch replacements

Completed
18 miles of cable replaced
4 vaults replaced

10 switches replaced

Planned:

25 miles of cable replacement

30 vault replacements

25 switch replacements

20 Distribution Line Extension and Line Rebuilds



16

Cable Replacement Project located in Canyon Crest Area

Completed 2019

New cable will provide reliable power to customers for decades.









RiversideCA.gov

17

ELECTRIC PROJECTS COMPLETED 2018-2023

Switch Replacement City Wide

Replacing switches ensures we maintain reliable safe service and meet compliance obligations.





COMPLETED AND PLANNED - ELECTRIC

- 3. Substation Projects: \$88,100,000 10-Year Investment (FY 2018-2028)
- 7 transformer replacements
- 5 switchgear replacements
- 70 breaker replacements
- 570 relay replacements



19

RiversideCA.gov

COMPLETED AND PLANNED - ELECTRIC

3. Substation Projects: cont.

Completed:

3 transformers replaced and 2 transformers in the procurement process

2 switchgears replaced and 12 capacitors replaced

Approximately 280 electromechanical relays with 80 digital relays replaced

45 circuit breakers replaced and upgraded

Planned:

Harvey Lynn Switchgear 5 Relay Replacement (Phase 2) Riverside Switchgear 3,4&5 phase 4 Upgrade

Harvey Lynn Substation Upgrade Project

Hunter Substation Replacement Project

La Colina Substation Upgrade (Phase 2)

La Colina - University Line Relay Replacement

Riverside Breaker 52-4

Riverside Transformer T6 Addition

Substation Automation System Upgrades (Phase 2)

Orangecrest Relay Upgrades (SWGR 1 & 2)

Plaza Substation 69kV Breaker Replacement

Plaza Substation Ring Bus Project & Retirement of T1 & T2

Battery Charger Replacement Program

Springs - Orangecrest Fiber Cable Replacement

Replace Radio Sites Generators

System - Wide relay Improvement



Substation Transformer Foundation located at Freeman Substation

Completed 2020

Provides foundation for transformer



21

RiversideCA.gov



ELECTRIC PROJECTS COMPLETED 2018-2023

69kV Vacuum Circuit Breaker Replacement at Orangecrest Substation

Completed 2022

Provides protection from electrical faults and isolation for maintenance





22

Switchgear Replacement located at Freeman Substation

Completed 2020

Monitors electric distribution lines and opens circuit breaker when fault occurs.



23

RiversideCA.gov



ELECTRIC PROJECTS COMPLETED 2018-2023

Substation Transformer Replacement located at Freeman Substation

Completed 2020

Steps down voltage from 69,000 Volts (69kV) to 12,000 Volts (12KV), provides Power to ~4,000 Customers



24



Switchgear Replacement located at Riverside Substation

Completed 2022

Monitors electric distribution lines and opens circuit breaker when fault occurs.



25

RiversideCA.gov



COMPLETED AND PLANNED- ELECTRIC

- 4. System Automation: \$96,574,000 10-Year Investment (FY 2018-2028)
- Citywide streetlight LED lamp replacement program
- Electric vehicle charging stations
- Substation and distribution system monitoring and control

Completed

Replaced over 25,000 high pressure sodium lamps with new LED luminaires

Established electrical service four (4) for privately owned electric vehicle charging stations

Completed substation teleprotection and substation automation projects, including Remote Terminal Units (RTU) upgrades.

Planned:

6,000 Citywide streetlight LED lamp replacement program for Historic Districts Electric vehicle charging stations and Infrastructure upgrades

Substation and distribution system monitoring and control

Outage Management System Advanced Distribution Management System

26



LED Streetlight Replacement City Wide

Completed 2023

Greatly reduces energy use. LED lights have a longer life and reduce overall maintenance costs for bulb replacement.







27

RiversideCA.gov



COMPLETED AND PLANNED- ELECTRIC

- 5. Recurring Projects: \$115,037,000 10-Year Investment (FY 2018-2028) Facilities needed to serve new customers and expanded load, including:
- Services and meters for new customers
- Line extensions and rebuilds
- Overhead to underground conversions

Completed

Issued to Construction over 710 new Electric Service designs and Facilities needed to serve new customers and meter panel upgrades for new customer/developer driven projects, including but not limited to new line extensions and overhead to underground conversions.

Notable projects include:

2 new Feeder Line Extensions for CARB UCR North District Phase 1 Line Extension Nordstrom Feeder Line Extension

The Exchange Development Line Extension

Iowa Avenue Road Widening and Overhead to Underground Conversion

UCR Linden Avenue Overhead to Underground Conversion Phase 1

Planned:

expanded load, including:

Services and meters for new customers Line extensions and rebuilds

Overhead to underground conversions



Services and meters for new customers

Line extensions and rebuilds

Ensuring that we meet the needs of our customers







29

RiversideCA.gov

WATER CIP

The Water Plan rate increases support investment in the water system. The following is a summary of the 2018 investment plan, the 2018-2023 expenses, and the projects to be funded by the currently proposed for the Water Utility Five-Year Rate Plan.

Project Category	10 Year Plan (2018-2028)	Budgeted (2018-2023)	Expenditures 2018-2023	5 Year Plan (2024-2028)
1. Water Supply	\$10,791,000	\$12,291,304	\$10,026,110	\$28,000,000
2. Water Treatment	\$1,296,000	0		\$1,296,000
3. Well Projects	\$30,499,000	\$15,124,388	\$11,718,676	\$15,552,000
4. Transmission Pipelines	\$65,823,000	\$29,681,357	\$20,787,935	\$36,142,000
5. Distribution Pipelines	\$117,790,000	\$46,573,283	\$56,249,000	\$74,317,000
6. Distribution Facilities	\$19,268,000	\$11,581,246	\$16,197,230	\$7,872,000
7. Reservoir Projects	\$2,440,000	0		\$1,288,000
8. System Automation	\$39,209,000	\$17,859,939	\$2,844,856	\$19,225,000
Total:	\$287,116,000	\$133,111,517	\$117,823,807	\$183,692,000
Rate Increase:	5.7%			6.5%



30

COMPLETED AND PLANNED - WATER

- 1. Water Supply: \$10,791,000 10-Year Investment (FY 2018-2028)
- Recycled water phase 1 600 acre feet new yield
- Seven Oaks Dam Enhanced recharge project 1,000 acre feet new yield

Completed:

Seven Oaks Dam Enhanced

Recharge Phase 1A – 1 Storm Water Recharge Phase 1B NEW INVESTMENT

Capture

Jackson Street Recycled Water

Pipeline, Phase 1

Planned:

Seven Oaks Dam Enhanced

Riverside Habitat Parks and Water

Project - West Branch NEW

INVESTMENT



31

RiversideCA.gov

WATER PROJECTS COMPLETED 2018-2023

Water Supply

Enhanced Recharge 1A

Seven Oaks Dam

Completed: 02/2023

Groundwater

recharge sediment liner to prevent groundwater

mounding





COMPLETED AND PLANNED - WATER

- 2. Water Treatment \$1,296,000 10-Year Investment
- Partial replacement of membrane filters at the John W. North Water Treatment Plant

Planned: Completed:

None - Not Required John W. North Water Treatment Plant - 3 Filter Replacements



33

RiversideCA.gov

COMPLETED AND PLANNED - WATER

- 3. Well Projects: \$30,499,000 10-Year Investment (FY 2018-2028)
- 3-5 well rehabilitations annually
- 5 new drinking water wells
- 2 new irrigation wells

Planned: Completed:

14 Wells Rehabilitated Drilling and equipping Gage 29-2R 2 new water wells (Warren 4R and Rehabilitation of wells - Garner 6 and Garner D

Gage 29-3R)



Well Projects

Gage 29-3R

Gage Well Field San Bernardino

1/2020-2/2022

94-year groundwater Well replacement





RiversideCA.gov

COMPLETED AND PLANNED - WATER

- 4. Transmission Pipelines: \$65,823,000 10-Year Investment (FY 2018-2028)
- Techite pipeline replacement
- Industrial booster station (Hunter Park) pipeline
- Park Avenue pipeline

Completed:

2.3 miles of Techite Replaced (all Techite Pipe within Magnolia replaced)

Planned: \$36,142,000 (FY2024-2028) 2.4 miles of Techite to be replaced Park Ave. Transmission Main Replacement



36

Transmission Pipelines

Lincoln Techite Pipe Replacement

Fenwick to Jefferson 7/2021-7/2023

Replacement of aging water transmission pipe









37

RiversideCA.gov

COMPLETED AND PLANNED - WATER

- 5. Distribution Pipelines: \$117,790,000 10-Year Investment (FY 2018-2028)
- Neighborhood pipeline replacements averaging 4.9 miles per year (170-year replacement cycle)

Completed: Planned: Neighborhood pipeline replacements – 11.2 miles of pipeline replacements per budget replaced (350+ year replacement cycle)

Neighborhood pipeline



Distribution Pipelines

Wells and Cypress Ave

7/2021-12/2021

Replacement of aging water distribution pipe and service laterals



39

RiversideCA.gov



COMPLETED AND PLANNED- WATER

- 6. Distribution Facilities \$19,268,000 10-Year Investment (FY 2018-2028)
- Canyon Crest pump station replacement
- Crest pump station replacement
- Polk/Magnolia pressure control station replacement
- Replace/rebuild 4,500 meters annually

Completed:

Mission Inn and Canyon Crest Boosters constructed

Magnolia Pressure Reducing Station constructed

10,035 small meters replaced; 155 large meters replaced; 1,655 large meters tested/calibrated

Planned:

Water meter replacements Booster station motor and pump replacements

Pressure reducing station replacements



40

Distribution Facilities

Canyon Crest Booster

830 El Cerrito Drive

Start-End 2/2021-08/2023

Aging infrastructure replacement to maintain system pressure





RiversideCA.gov

COMPLETED AND PLANNED - WATER

- 7. Reservoir Projects: \$2,440,000 10-Year Investment (FY 2018-2028)
- Rehabilitation of water storage reservoirs to secure and protect water quality

Completed: Planned:

None needed Reservoir Rehabilitation



42

COMPLETED AND PLANNED - WATER

- 8. System Automation \$39,209,000 10-Year Investment
- Automated metering infrastructure
- Production, treatment and distribution system monitoring to improve security and efficiency
- Operational data management system to improve management control and efficiency

Completed: SCADA Phase 1 (Network Communication) Planned: SCADA Phase II and III (Network Communication) Advanced Metering Infrastructure

43

RiversideCA.gov



WATER PROJECTS COMPLETED 2018-2023

System Automation
Network Communication

SCADA Phase I Systemwide

Start-End 2/2019-6/2022

Operate and monitor water system facilities







44

STRATEGIC PLAN ALIGNMENT



Strategic Priority 5 - High Performing Government

Goal 5.4 - Achieve and maintain financial health by addressing gaps between revenues and expenditures and aligning resources with strategic priorities to yield the greatest impact.

Cross-Cutting Threads













4545

RiversideCA.gov

RECOMMENDATION

That the Board of Public Utilities receive an update on the Capital Improvement Plan budgets and expenditures for fiscal years 2018-2023 and the planned capital investments to be funded by the currently proposed Electric and Water Utility Five-Year Rate Plan Proposal introduced to the Board on June 12, 2023.



46