

Pavement Management Program Update Fiscal Year 2024-2025 Projects

PUBLIC WORKS DEPARTMENT

City Council September 17, 2024

RiversideCA.gov

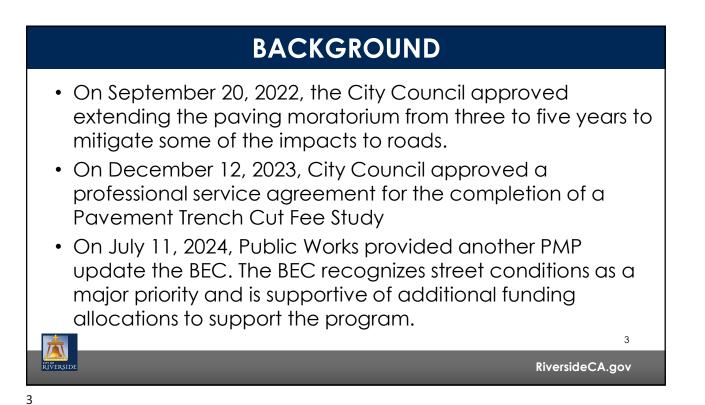
BACKGROUND

- In 2013, the City secured \$38 million in bond proceeds for a three-year maintenance program.
- Public Works refinanced the debt in 2023, which will save the City an estimated \$2.4 million through the remaining loan term
- Since 2017, the City's PMP budget has increased with the implementation of California's SB-1 Gas Tax and the City's Measure Z Sales Tax.



2

KIVERSIDE



PAVEMENT ASSESSMENTS

- In 2017, Public Works completed a pavement assessment on the entire City Network to determine the City's overall Pavement Condition Index (PCI) and to provide budgetary recommendations for various target funding levels.
- In 2021, a 5-year program was approved to reassess the City's roadways to systematically complete partial network surveys throughout the City annually over the 5-year period.




RIVERSID

	ROADWA	Y NET	WORK	HEALT	Ή	
	e key metrics defin twork PCI	e the he	ealth of r	oadway	r networl	<.
Per	centage of roads	in Excell	lent con	dition		
Per	centage of poor/	very poo	or condit	tion stree	ets (Back	log)
	Previous	<u>PMP Re</u>	esults Sur	nmary		
	Report Month/Year	May 2018	July 2022	May 2023	August 2024	
	Network PCI	61	58	59	59	
	Excellent Roads	13.2%	33.0%	33.4%	12.1%	
	Backlog	12.7%	24.0%	21.5%	20.6%	5
ŘIVerside					Riverside	CA.gov

PMP OPERATING BUDGETS

- In 2017, the City PMP operating budget was \$15M.
- The May 2018 report recommended a 5-year operating budget of \$24M which was not reached until FY 2022/23.
- In FY 2023/24 the City invested an additional \$10M in one-time funds, boosting the budget to \$34M
- The PMP reports demonstrate the lack of funding resulted in a decrease in Network PCI and increase in "Poor" and "Very Poor" roads
- Public Works is still recovering from budget overages for the FY 2021-2022 and FY 2022-2023 projects caused by a 35% rise in construction costs

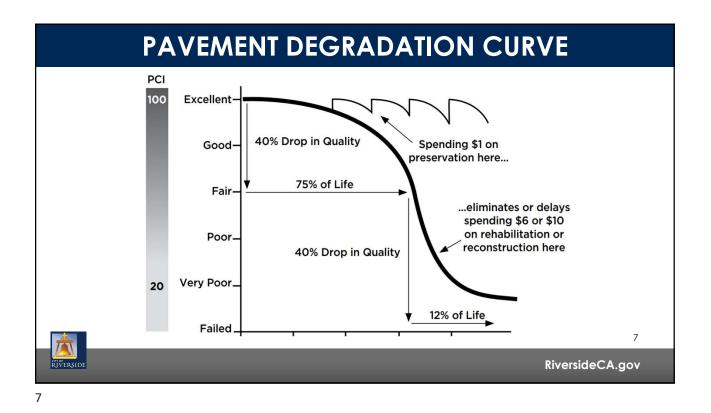


RiversideCA.gov

6

6

^miverside



		<u>PC</u>	CI Com	<u>ipariso</u>	n fro	<u>om 201</u>	<u>8 to 20</u>)24	
	2018 (Overall PCI of 61)			2023 (Overall PCI of 59)			2024 (Overall PCI of 59)		
	Annual Budget	PCI	Backlog	Annual Budget	PCI	Backlog	Annual Budget	PCI	Backlog
	\$13.5	57	26.7%	\$24M	54	31%	\$21M	54	29%
	\$15.0	57	24.4%	\$31M	56	28%	\$29M	56	26%
	\$18.5	58	22.9%	\$37M	58	25%	\$38M	58	22%
	\$24.0	61	18.8%	\$45M	60	22%	\$45M	60	19%
	\$30.0	63	15.2%	\$57M	62	19%	\$56M	62	16%
	\$34.5	65	12.7%	\$65M	64	17%	\$64M	64	14%
				\$80M	66	14%	\$74M	66	13%
				\$89M	68	11%	\$86M	68	10%
				\$98M	70	9%	\$96M	70	8%
•	Backlo	gs o	ver 20%	6 are d	ifficu	ult to ac	lequat	ely f	und.
•	Netwo	rk PC	CI has c	lecrea	sed,	and th	e Back	log	has
	increa	sed	due to i	underf	unde	ed PMP			

F	UNDIN	G	
<u>FY 2024-2</u>	2025 Func	Sources	
Fund Source	Pavement Projects	Concrete Projects	Traffic Safety
Measure A Sales Tax	\$2.40M		
Highway Users Gas Tax	\$2.45M	\$0.8M	
RMRA Gas Tax	\$7.45M		
CDBG - Federal HUD	\$1.63M		
Measure Z Sales Tax	\$12.0M	\$0.6M	\$0.5M
Subtotal	\$25.9M	\$1.4M	\$0.5M
• Concrete repair proj	ects com	npleted so	eparately
 Traffic safety enhance 	ements i	included	with PMP
🛖 projects.			
NIDE			Riversio

FUNDING

FY 2024-2025 Fund Deductions

Deduction	Amount
Budget Deficit Contribution	- \$3.0M
Various Sidewalk Grant Project Support	- \$1.0M
Jurupa Avenue Extension Mitigation	- \$2.0M
Subtotal	- \$6.0M
 Current total PMP budget overage estimate Recommended 5-year annual budget is no Additional funding allocation would assist in addressing more needs Citywide. 	w \$42M.
	RiversideCA.go

PROJ	REL	
FRO.	SEL	

- Lucity software aligns the available budget with needs.
- Public Works receives requests from 311 Call Center
- Staff meets annually with Councilmembers to discuss community priorities.

Roadway Classification	Resurfacing	Preservation	
Arterial Streets	4.2 miles		
Collector Streets	1.4 miles		
Minor Streets	4.4 miles	10.6 miles	
Alleys	0.33 miles		
Total	20.9 Miles		

11

CONCLUSION

- Public Works continues to recover from recent inflation.
- The Budget Engagement Commission expressed a desire to allocate additional paving funds.
- The FY 2024-2025 projects will provide over approximately 21 miles of surface treatments with an emphasis on Arterial and Collector streets.
- Public Works continues to manage the City streets as assets by extending the paving moratorium, exploring a pavement cut fee, implementing a GIS paving project map, and updating its pavement trench repair standard.

RIVERSID





