

STONE : NATURAL STONE



STONE : CAST STONE











METAL PANELS

METAL PANELS

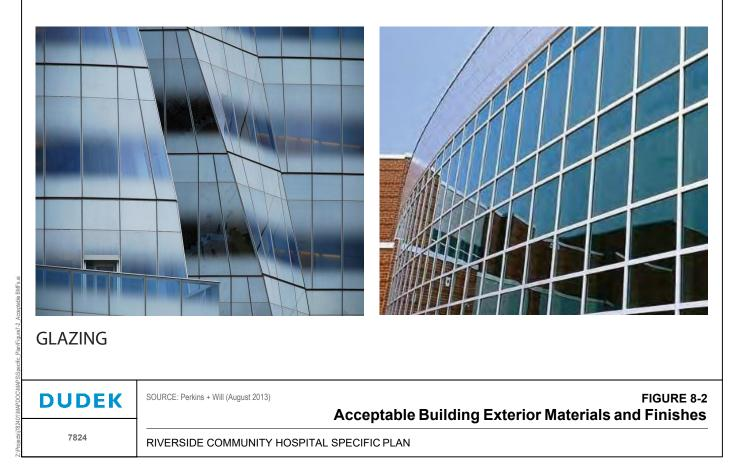










FIGURE 8-3

LOUVERS/ SUN SHADES/ CANOPIES



DUDEK

7824

SOURCE: Perkins + Will (August 2013)

Acceptable Building Exterior Materials and Finishes

RIVERSIDE COMMUNITY HOSPITAL SPECIFIC PLAN





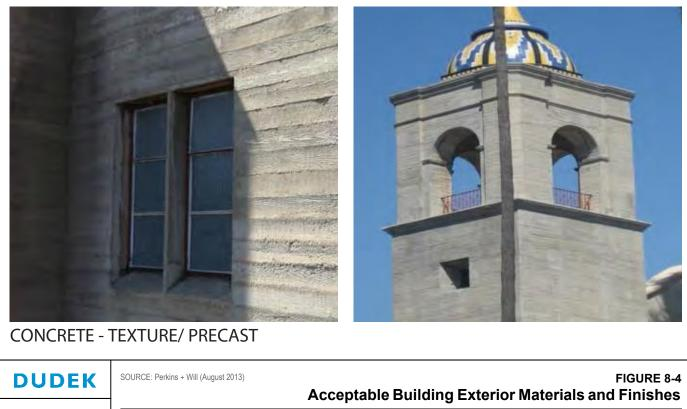


CONCRETE - SMOOTH

7824



CAST STONE (SMOOTH)



RIVERSIDE COMMUNITY HOSPITAL SPECIFIC PLAN

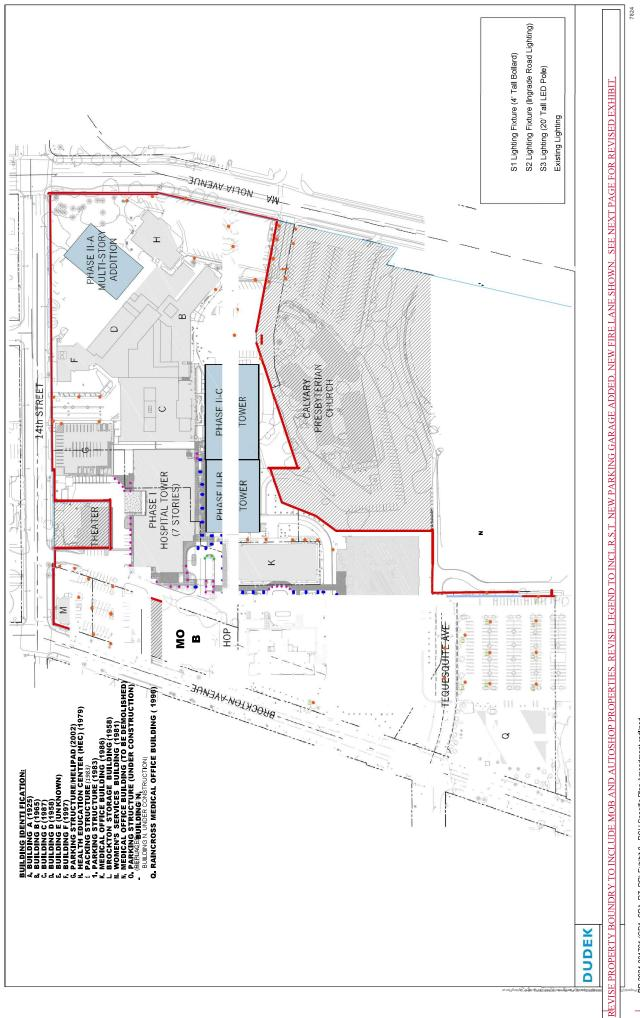








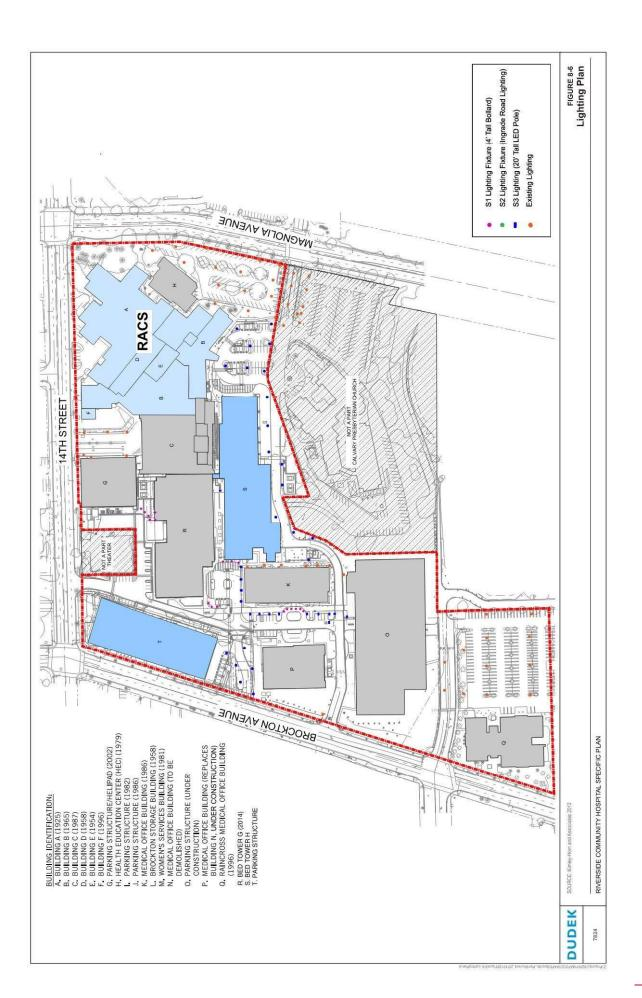




Pr-2024-001701 (GPA, SPA, RZ, DR) Exhibit 8 - RCH Specific Plan Amendment-redlined

PR-2024-001701 (GPA, SPA, RZ, DR) Exhibit 8 - RCH Specific Plan Amendment-redlined

FIGURE 8-6 Lighting Plan



RIVERSIDE Community Hospital

8.0 – Design Guidelines

INTENTIONALLY LEFT BLANK

Riverside Community Hospital Specific Plan February 2014 (Amended May 2025)

—

PR-2024-001701 (GPA, SPA, RZ, DR) Exhibit 8 - RCH Specific Plan Amendment-redlined