

FY 2024/25 Third Quarter Financial Update

Finance Department

Budget Engagement Commission
July 10, 2025

RiversideCA.gov

1

Fiscal Health and Outlook



Overall, the City maintains a strong financial position



Significant uncertainty of future fiscal outlook remains

- Tariffs
- Immigration Policies
- Other Federal Action

2

RiversideCA.gov



GENERAL FUND & MEASURE Z RESERVE BALANCES

General Fund			
Policy Reserves	Balance (in millions)		
Emergency Reserve (15%)	\$	54.18	
Contingency Reserve (5%)		18.06	
Total	\$	72.24*	
Other Reserves			
Reserved for Section 115 Trust Contributions	\$	30.24	
Infrastructure Reserve		9.10	
Technology Reserve		5.00	
Water GFT Escrow		16.63	
Section 115 Trust		77.19	
Total	\$	138.16	
Total Reserves	\$	210.40	

Measure Z		
		alance millions)
Available Fund Reserves*	\$	37.28
Policy Reserve		5.00
Total	\$	42.28
* Reflects projected fund balance	for FY	2024/25

* Measure Z fund balance is anticipated to be drawn down over the adopted five-year plan.



)

RiversideCA.gov

3

GENERAL FUND & MEASURE Z OVERVIEW

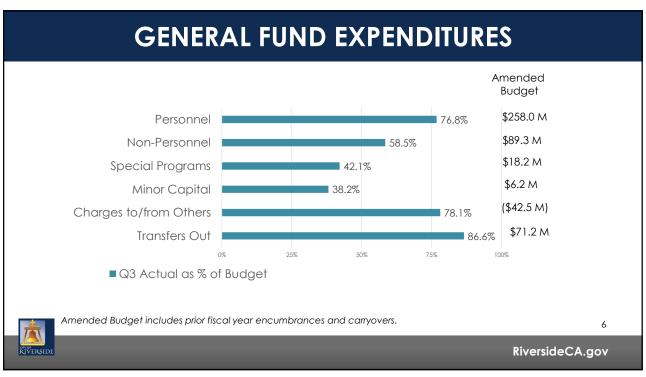
	FY 2024/25 Summary							
	Adopted Budget		Council Approved Adjustments through April 8		Q3 Recommended Adjustments		Final Adjusted Budget*	
		G	Senero	al Fund				
Revenue/Transfers In	\$ 361,22	7,227	\$	5,092,306	\$	500,000	\$	366,819,533
Expenditure/Transfers Out	361,22	7,227		5,382,328		(2,000)		366,607,555
Surplus/(Deficit)	\$	-	\$	(290,022)	\$	502,000	\$	211,978
			Meas	ure Z				
Revenue/Transfers In	\$ 84,51	5,000	\$	(3,206,000)	\$	-	\$	81,309,000
Expenditure/Transfers Out	104,28	3,345		(2,390,524)		-		101,892,821
Fund Balance Drawdown*	(19,768	,348)		(815,476)		-		(20,583,821)
Surplus/(Deficit)	\$	-	\$	-	\$	-	\$	-

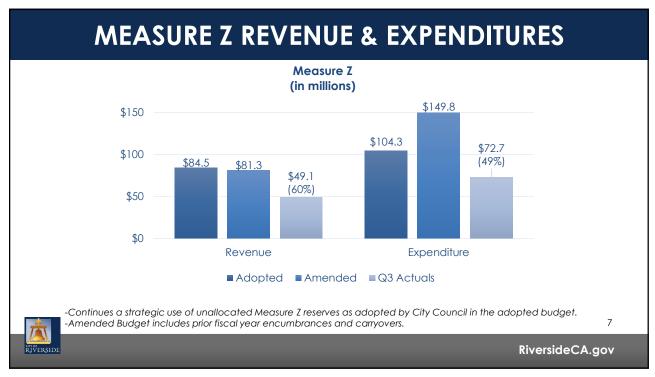
* Excludes carryovers and approved ARPA adjustments that do not have a net impact the on surplus/deficit calculation.

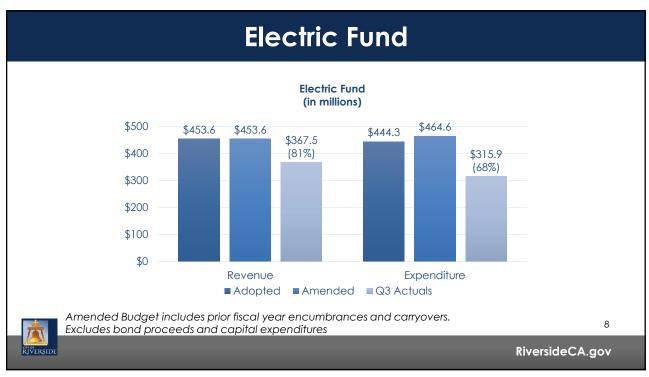
** Continues a strategic Measure I fund balance drawdown as adopted by City Council in the adopted budget.

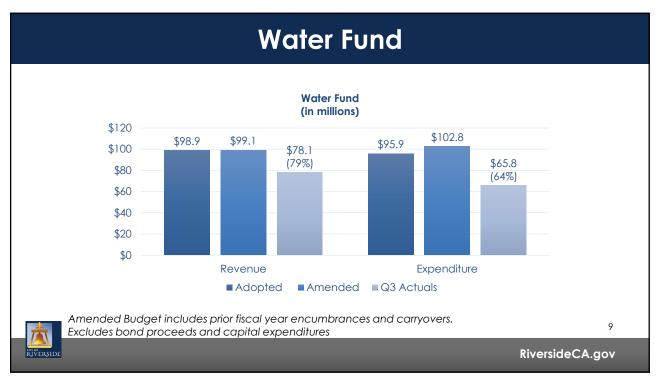
RiversideCA.gov

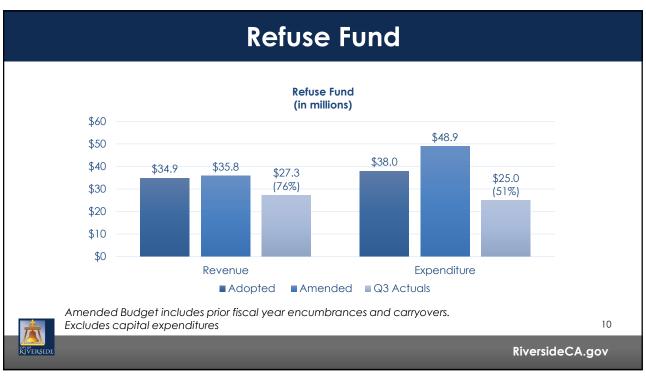
General Fund (in millions)						
Revenue Category	Adopted Budget	Amended Budget 4/8/2025	Third Quarter Adjustments	Third Quarter Actuals (% of budget)	Net Change of Actual % from Q3 FY 23/24	
Property Taxes	\$ 92.59	\$ 92.59	\$ -	52.8%	0.6%	
Sales Tax	93.84	91.93	-	60.2%	1.39	
Cannabis Tax	.50	-	-	0.0%	0.0%	
Utility Users Tax	34.94	34.94	-	73.0%	2.09	
Transient Occupancy Tax	8.71	8.71	-	69.8%	1.39	
Franchise Fees	6.91	6.91	-	51.0%	-1.89	
Licenses & Non-Developer Permits	11.96	11.96	-	67.1%	-2.6%	
Non-Development Charges for Services	12.04	12.04	-	69.1%	-9.09	
Development Fees & Charges	8.46	8.46	-	59.2%	-23.9%	
General Fund Transfer	53.41	53.45	-	75.0%	0%	
Measure Z Transfer	18.27	18.27	-	75.0%	0%	
Public Safety Support (Measure Z)	0	5.89	-	0%	0%	
Other Revenues & Transfers In	19.61	21.17	.50	103.0%	21.0%	
Total Revenues & Transfers In	\$ 361.22	\$ 366.31	\$.50	64.5%	0.3%	

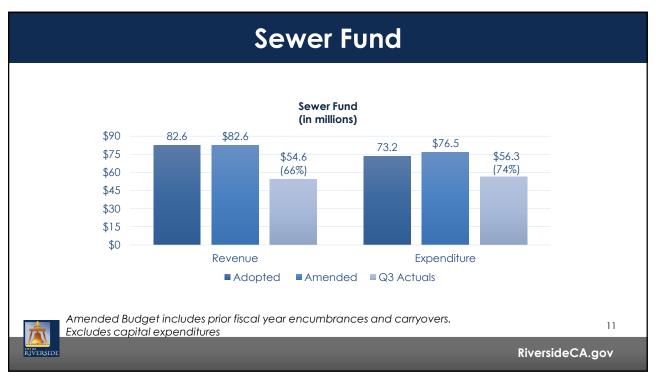


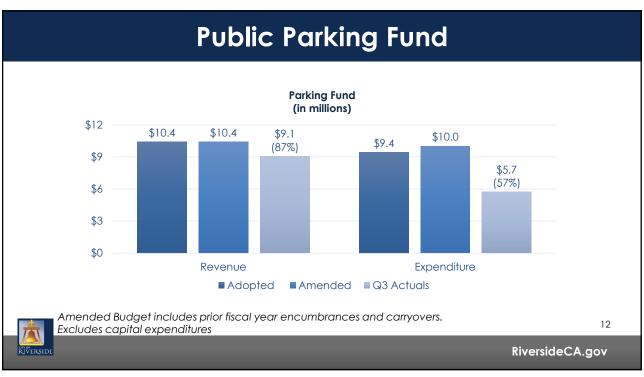












STRATEGIC PLAN ALIGNMENT



HIGH PERFORMING GOVERNMENT

CROSS-CUTTING THREADS











13

RiversideCA.gov

13

RECOMMENDATIONS

That the Budget Engagement Commission Recommend the City Council:

- 1. Receive and provide input on the Fiscal Year 2024/25 Third Quarter Financial Update;
- 2. With at least five affirmative votes, authorize a supplemental appropriation and interfund transfer from the Regional Park Special Capital Improvement to the General Fund in the amount of \$500,000; and
- 3. Approve a budget reduction of \$2,000 in the General Fund, City Council Ward 6, Office Supplies and Travel budget as a General Fund cost savings measure.



14

RiversideCA.gov