









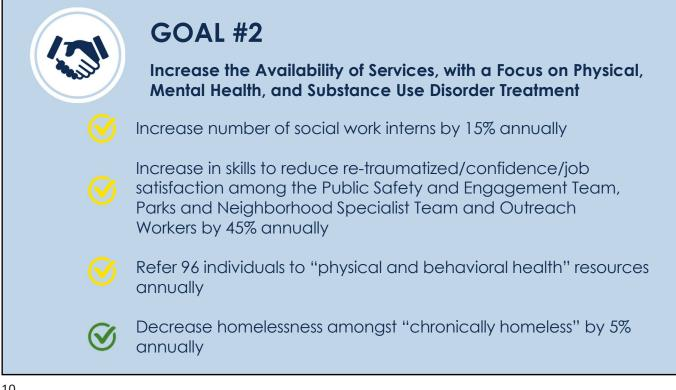
## **Housing Needs**



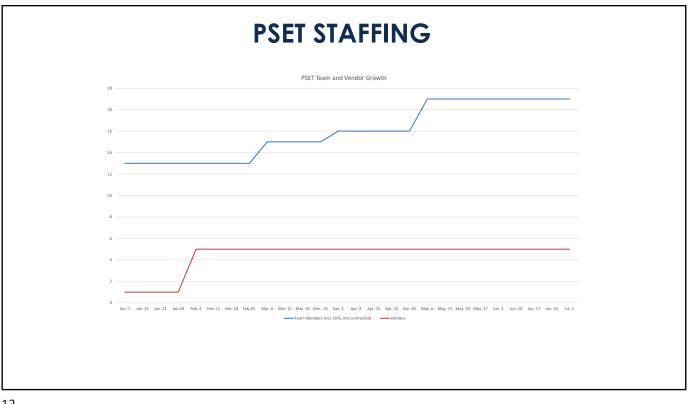
i. Regional Housing Needs Assessment – Permitted by CY 2021 and 2022

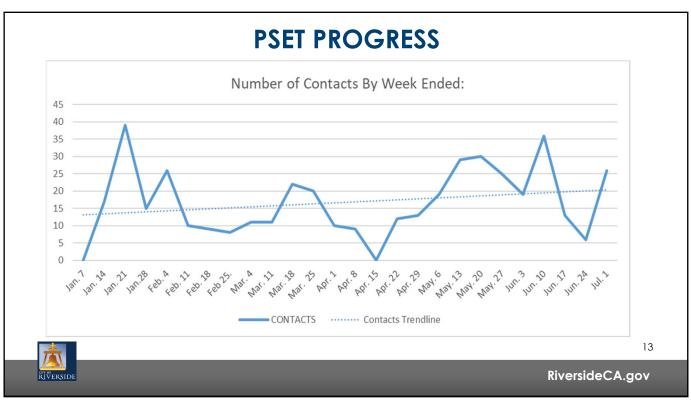
Income Category	RHNA Allocation	Total Units	Total Remaining RHNA by Income Level
Very Low	4,861	25	4,836
Low	3,064	251	2,813
Moderate	3,139	251	2,880
Above Moderate	7,394	523	6,871
TOTAL RHNA	18,458	1,058 (6%)	17,400 (94%)

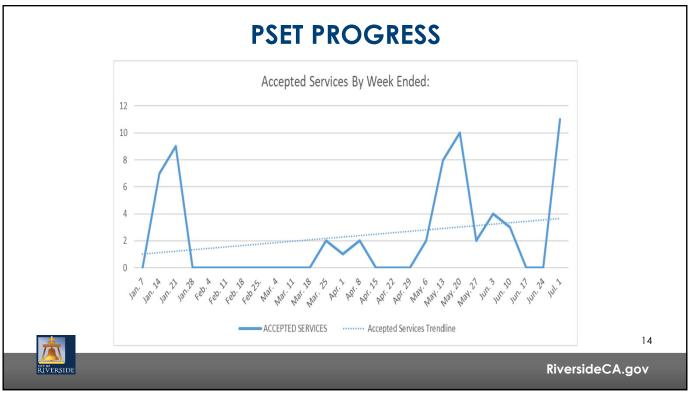
ii. Inclusionary Housing program

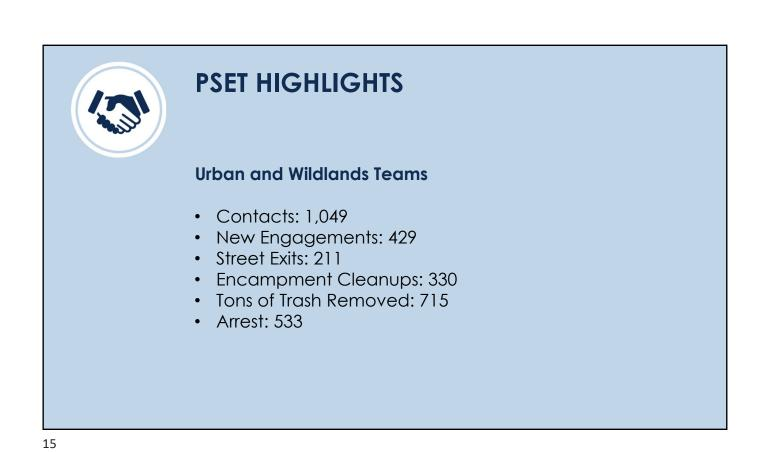


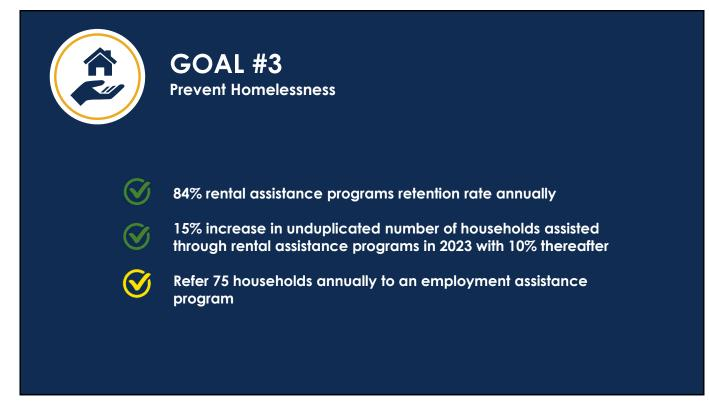
	GOAL #2 Increase the Availability of Services, with a Focus on Physical, Mental Health, and Substance Use Disorder Treatment
<b>N</b>	Decrease homelessness amongst those struggling with substance abuse by 5% annually.
S	Increase the number of people who accept services from the Public Safety and Engagement Team and the street nurse by 25% annually.
$\overline{\mathbf{O}}$	Increase the number of people who are successfully placed from street outreach by 25% annually.
$\overline{\mathbf{O}}$	Refer 15 individuals annually to the Home Court Program annually.
$\overline{\mathbf{O}}$	Care Court implementation by October 1, 2023.
11	







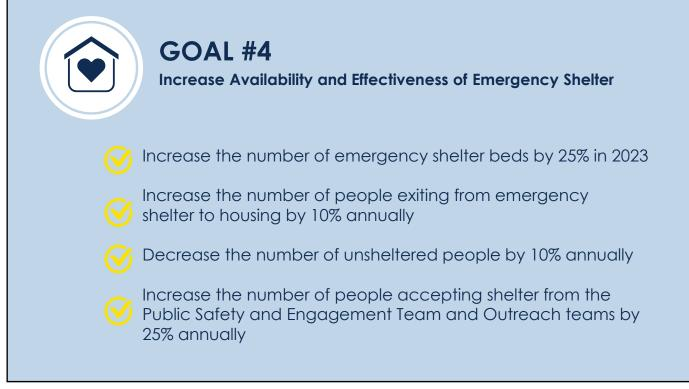


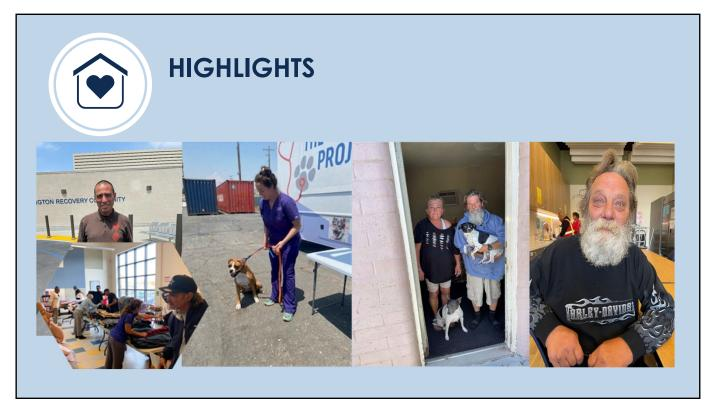














GOAL #5 Expand Public Awareness



Annual increase of 311 calls related to homeless activities by 25%, decreasing emergency 911 calls related to homelessness



50% increase in traffic to the Office of Homeless Solutions web page annually



