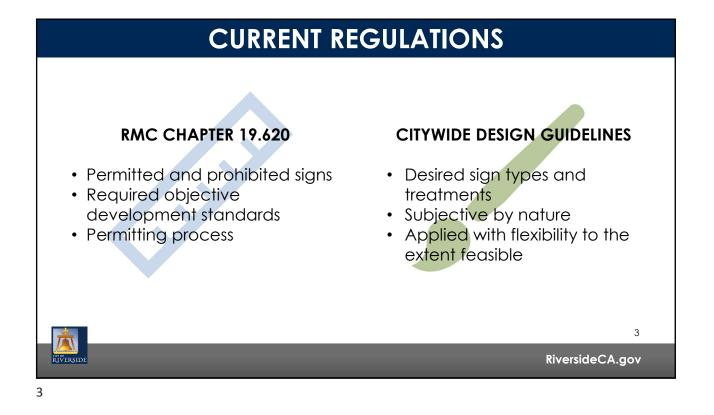


BACKGROUND								
August 2013	 Council direction for more business- friendly sign regulations. Formation of Sign Code Review Committee 							
August 2015	 City Council adopts comprehensive update to sign code 							
Today {	• Workshop on existing sign requirements of RMC and Citywide Design Guidelines							
NIVERSIDE	RiversideCA.gov							
2								



CHAPTER 19.620 – BUILDING SIGNS



WINDOW SIGNS One per public entrance, up to 25% of window size



UNDER CANOPY SIGNS Intended for pedestrian oriented view



BLADE SIGNS Typically seen on historic properties

RiversideCA.gov

4

RIVERSIDI



5

CHAPTER 19.620 – BUILDING SIGNS

Tenant Building frontage (lineal feet)	Less than 80 lf	80-199 lf	200-349 lf	350-499 lf	500 of more If				
Max number of signs per frontage	1 wall sign	2 wall signs	3 wall signs	4 wall signs	5 wall signs				
Maximum sign size (cumulative)	1 sf sign area: 1 If of building frontage	1 sf sign area: 1 If of building frontage	1 sf sign area: 1 lf of building frontage up to 200 sf	1 sf sign area: 1 If of building frontage up to 400 sf	1 sf sign area: 1 If of building frontage up to 500 sf				
6									
RiversideCA.gov									

CHAPTER 19.620 – FREESTANDING SIGNS



MONUMENT SIGN

 Low profile, typical for commercial complexes



PYLON SIGN
Permitted for larger complexes

• Typically taller than wide



FREEWAY ORIENTED SIGN
Intended for large properties with frontage along a freeway

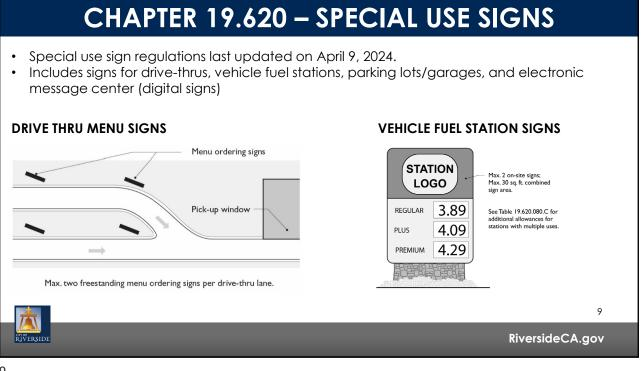
- Require public hearing with the Planning Commission
- Required findings must be made

RiversideCA.gov

RIVERSID


CHAPTER 19.620 – FREESTANDING SIGNS

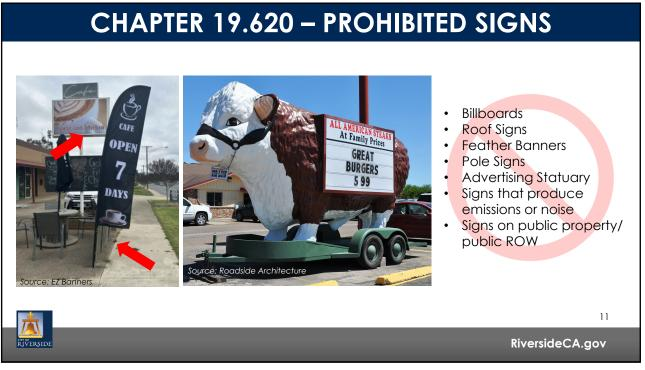
s	ite Size	Under 1 acre	1-2 acres	2-6 acres	6-10 acres	10-25 acres	25 or more acres			
	onument Signs	1 sign Max 30 sf Max 6 ft tall	3 signs Max 40 sf Max 8 ft tall	3 Signs Max 50 sf Max 8 ft Tall	4 Signs Max 50 sf Max 10 ft tall	5 Signs Max 50 sf Max 10 ft tall	5 Signs Max 50 sf Max 10 ft tall			
Pyl	lon Signs	Not permitted	Not permitted	Not permitted	Not permitted	1 sign Max 110 sf Max 25ft tall	2 signs Max 110 sf Max 25ft tall			
0	eeway- Driented Signs	Not permitted	Not permitted	Not permitted	9 acres or larger: 1 sign Max 225 sf Max 40 ft tall		1 sign Max 500 sf Max 60 ft tall			
RIVERSII	RiversideCA.gov									



CHAPTER 19.620 – TEMPORARY SIGNS

- Requires approved no-fee permit
- May be displayed for 30 consecutive days
- Signs for events must be removed 7 days after event concludes, maximum 60 days a year







CITYWIDE DESIGN GUIDELINES Adopted as part of General • Riverside Plan 2025 • Promote a quality visual CITYWIDE DESIGN GUIDELINES and Sign Guidelines environment by allowing signs that are compatible with their surroundings • Encourage creative and innovative approaches to Adopted November 2007 Resolution No. 21544 signage Guidelines are not standards -Amended January 2019 intended to be met to the **RESOLUTION NO. 23405** extent feasible RiversideCA.gov IV FR SU

13





Material

- Compatible with the design of the building or project.
- Durable and weather resistant

