

ESTABLISHMENT OF AXLE RESTRICTION – TRAUTWEIN ROAD

Public Works Department

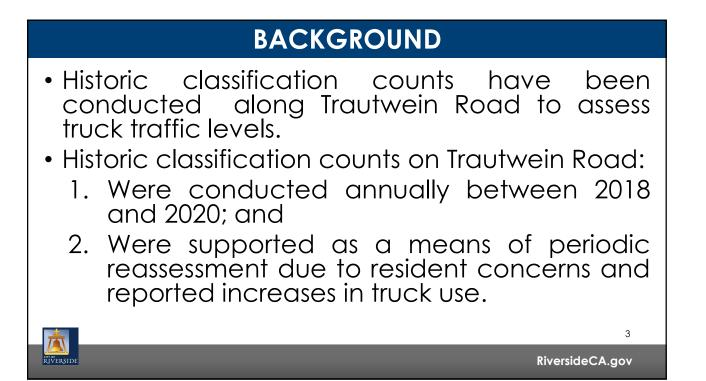
City Council Meeting September 19, 2023

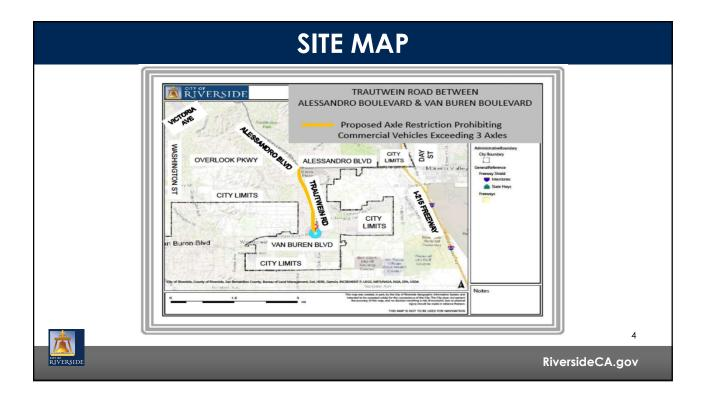
RiversideCA.gov

BACKGROUND

- Residents have reported cut-through truck traffic traveling along Trautwein Road to bypass use of local area freeways.
- The Public Works Department may establish weight limit or axle restrictions to prohibit use of select streets by larger commercial vehicles.
- Proposed axle limit restrictions assist in preserving the pavement and may improve safety and reduce noise.







5

RiversideCA.gov

DISCUSSION

- Counts conducted in May 2022 showed a combined truck volume of 6.2% along the Trautwein corridor.
- May 2022 count data reflected combined truck use over double the 3% threshold and northbound use at 9.1% (over triple the threshold).
- City use of a 3% threshold to assess disproportionate commercial truck traffic is consistent with FHWA guidelines.

VEHICLE CLASSIFICATIONS FHWA Vehicle Classifications Passenger Vehicles Trucks / Heavy Vehicles 1. Motorcycles 2. Passenger Cars 3. Pickups, Panels, Vans 4. Buses 2 or 3 axles, full length 2 axles, 4-tire single units Can have 1 or 2 axle trailers 0 1-----0 0 6 0 0 0 6 0 0.0 0 5. Single Unit 2-Axle Trucks 6. Single Unit 3-Axle Trucks 7. Single Unit 4 or 8. Single Trailer 3- or 4-Axle Trucks More-Axle Trucks 4 or more axles, single unit 6 00 6 000 0 .0 9. Single Trailer 5-Axle Trucks 10. Single Trailer 6 or More-Axle Trucks 00 00 00 00 000 0.0 0 0.00 0 0 0.0 0000 RIVERSIE **RiversideCA.gov**

	٨	ΛΑΥ	2022	COU	INT D	ATA	ANA	LYSI	S	
TRA	TUWE	IN RO	AD - I	PERCE	NTAG	E OF T	RUCK	S BY T	YPE	TOTAL % TRUCKS
NORTH-	BUSES	3 AXLE SINGLE	4 AXLE SINGLE	<5 AXLE DOUBLE	5 AXLE DOUBLE	<6 AXLE DOUBLE	<6 AXLE MULTI	6 AXLE MULTI	>6 AXLE MULTI	9.1%
BOUND	0.4	0.5	0.4	5.4	0.2	0.5	0.1	1.6	0	7.1/0
SOUTH-	BUSES	3 AXLE SINGLE	4 AXLE SINGLE	<5 AXLE DOUBLE	5 AXLE DOUBLE	<6 AXLE DOUBLE	<6 AXLE MULTI	6 AXLE MULTI	>6 AXLE MULTI	2 097
BOUND	0.3	0.4	0.1	1.1	0.1	0.1	0.1	1	0	3.2%
COMBINED	BUSES	3 AXLE SINGLE	4 AXLE SINGLE	<5 AXLE DOUBLE	5 AXLE DOUBLE	<6 AXLE DOUBLE	<6 AXLE MULTI	6 AXLE MULTI	>6 AXLE MULTI	6.2%
COMBINED	0.4	0.4	0.3	3.3	0.1	0.3	0.1	1.3	0	0.2/0
_ 杰 -			ABOVE	E THE 3% MA	ХІМИМ ТН	RESHOLD				7
RIVERSIDE								Riv	ersideCA.ç	jov

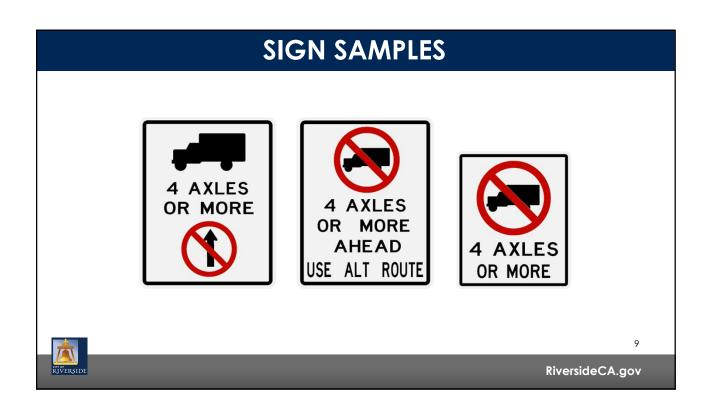
PROPOSAL

- May 2022 count data supports regulating heavy truck traffic on Trautwein Road due to substantially higher than threshold truck levels.
- The Public Works Department is proposing establishment of an axle restriction prohibiting commercial vehicles exceeding 3 axles on Trautwein Road between Alessandro Boulevard and Van Buren Boulevard.
- If approved, changeable message signs would be deployed to inform motorists of the adopted axle restriction.

T Viverside

RiversideCA.gov

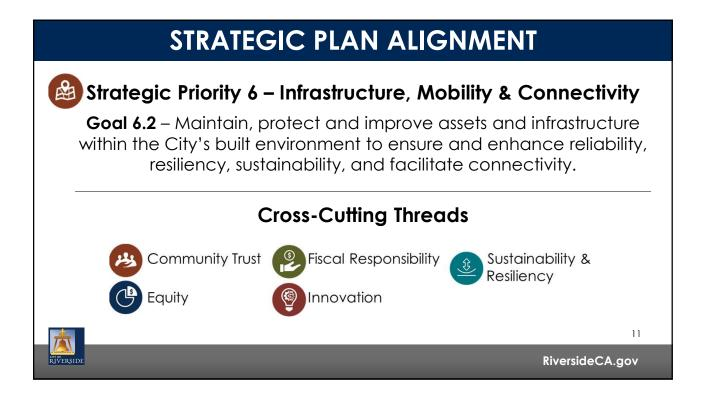
8

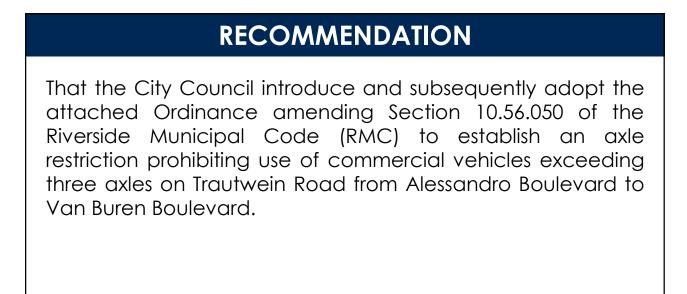


MOBILITY & INFRASTRUCTURE COMMITTEE REVIEW

- On July 13, 2023, the Mobility & Infrastructure Committee reviewed and unanimously recommended the proposed axle restriction prohibiting use by commercial vehicles exceeding three axles on Trautwein Road from Alessandro to Van Buren Boulevards.
- A Navigation company (Garmin) confirmed the City's adopted weight limit and axle restrictions are included on the maps at surveyed locations.
- Most popular navigation apps do not offer a "truck" mode

10 RiversideCA.gov





UVERSID

12

RiversideCA.gov