

Figure 1 - View from Arlington Avenue



Figure 2 - South and East Elevations



Figure 3 - North and East Elevations



Figure 4 - North (Rear) Elevation



Figure 5 - North and West Elevations, including Auto Service Center



Figure 6 - South and West Elevations



Figure 7 - Auto Service Center



Figure 8 - South (Front) Elevation, from Arlington Avenue




Figure 9 - View from across Arlington Ave



Figure 10 - Rear view from across Streeter Avenue



Figure 11 - View from Streeter Avenue



Figure 12 - Bird's eye view looking northwest



Figure 13 - Bird's eye view looking southwest



Figure 14 - Bird's eye view looking southeast



Figure 15 - Main floor interior



Figure 16 - Main floor interior



Figure 17 - Main floor interior



Figure 18 - Main floor interior



Figure 19 - Basement interior



Figure 20 - Basement interior



Figure 21 - Basement interior



Figure 22 - Basement interior



Figure 23 - Basement interior




Figure 24 - Basement interior



Figure 25 - Basement interior



Figure 26 – Plumbing system damage



Figure 27 - Electrical system damage




Figure 28 - Electrical system damage